#### REPORT OF THE

# Auditor General of New Brunswick

Volume II
Performance Audit

2021

AUDITOR GENERAL
OF NEW BRUNSWICK

VÉRIFICATEUR GÉNÉRAL
DU NOUVEAU-BRUNSWICK

Published by: Office of the Auditor General Province of New Brunswick

February 2022

ISSN 0382-1420



Speaker of the Legislative Assembly Province of New Brunswick

Sir

As required under Section 15(1) of the *Auditor General Act* I am submitting Volume II of my Office's 2021 Report to the Legislative Assembly.

Respectfully submitted,

Paul Martin, FCPA, FCA Auditor General

Paul Martin

Fredericton, N. B. February 2022

# Table of Contents

Chapter 1 – Performance Audit - Key Messages from the Auditor General	
Introduction	3
Acknowledgements	8
Chapter 2 – Residential Energy Efficiency Programs – Department of Natural Resource and Energy Development, NB Power	28
Chapter Summary	11
Key Findings and Observations Table.	
Recommendations and Responses.	
Audit Introduction.	
Conclusions.	
Background Information.	
Insufficient Department Oversight over Energy Efficiency	
NB Power's Current Programs are Not Equally Accessible to All New Brunswick Residents	
NB Power Effectively Delivers Current Residential Energy Efficiency Programs to Those Who C	
Participate	
Appendix I – Audit Objectives and Criteria	
Appendix II – About the Audit	
Appendix III – Item 33 of Climate Change Action Plan	
Appendix IV – Comparison between the Department's mandate letters to NB Power and Item 33	
Climate Change Action Plan	55
Chapter 3 – Crown Agency Salary and Benefits Practices	
Chapter Summary	59
Key Findings and Observations Table	
Recommendations and Responses.	
Why We Chose This Topic.	
Information Needed to Help Read this Chapter	
Purpose and Scope of Our Work	
Conclusions	
Observations and Recommendations: Inconsistent Salary and Benefits Practices	
Findings and Recommendations: Notable Differences in Salary and Benefits Practices in Part IV.	
NB Power.	
FCNB.	
RPC	
Observations: Salary and Benefits Practices in Health Care (Part III: Hospitals)	
Findings and Recommendations: Salary and Benefits Practices in Central Government (Part I)	
ONB	
FTB (Central Government).	
Supplementary Information: Details of Salary and Benefits Practices for Parts I, III and IV	8.

Average Salary Expense per Employee	82
President/CEO Salaries	83
Annual Stipends for Chairs of Boards of Directors	85
Employee Bonuses	. 87
Merit Increases	89
Re-earnable Increments	92
Inflation Adjustments	92
Retirement Allowance for Employees.	94
Retirement Benefits for Senior Executives.	94
Vacation Entitlement Benefits	. 96
Sick Leave Benefits	98
Health and Wellness Spending Benefits	98
Health and Dental Insurance Benefits	100
Travel Policies	102
Appendix I - Crown Agencies Included in this Chapter	. 104
Chapters	
•	
Chapter Summary	
Chapter Summary Key Findings	. 109
Chapter Summary Key Findings Detailed Findings	. 109 111
Chapter Summary  Key Findings  Detailed Findings  Department of Social Development – Advisory Services Contract	. 109 111 . 115
Chapter Summary.  Key Findings.  Detailed Findings  Department of Social Development – Advisory Services Contract.  Department of Environment and Local Government and NB Power – Climate Change.	. 109 111 . 115 119
Chapter Summary.  Key Findings.  Detailed Findings  Department of Social Development – Advisory Services Contract.  Department of Environment and Local Government and NB Power – Climate Change.  Service New Brunswick – Residential Property Assessment -Special Examination.	. 109 111 . 115 119
Chapter Summary  Key Findings  Detailed Findings  Department of Social Development – Advisory Services Contract  Department of Environment and Local Government and NB Power – Climate Change  Service New Brunswick – Residential Property Assessment -Special Examination  Department of Education and Early Childhood Development: School District Purchase Cards	. 109 111 . 115 119 122 128
Chapter Summary.  Key Findings.  Detailed Findings.  Department of Social Development – Advisory Services Contract.  Department of Environment and Local Government and NB Power – Climate Change.  Service New Brunswick – Residential Property Assessment -Special Examination.  Department of Education and Early Childhood Development: School District Purchase Cards  Opportunities New Brunswick - Financial Assistance to Atcon Holdings Inc. and Industry	. 109 111 . 115 119 122 128
Chapter Summary.  Key Findings.  Detailed Findings  Department of Social Development – Advisory Services Contract.  Department of Environment and Local Government and NB Power – Climate Change.  Service New Brunswick – Residential Property Assessment -Special Examination.  Department of Education and Early Childhood Development: School District Purchase Cards  Opportunities New Brunswick - Financial Assistance to Atcon Holdings Inc. and Industry  Finance and Treasury Board – Public Debt.	. 109 111 . 115 119 122 128 133
Chapter Summary.  Key Findings.  Detailed Findings  Department of Social Development – Advisory Services Contract.  Department of Environment and Local Government and NB Power – Climate Change.  Service New Brunswick – Residential Property Assessment -Special Examination.  Department of Education and Early Childhood Development: School District Purchase Cards  Opportunities New Brunswick - Financial Assistance to Atcon Holdings Inc. and Industry  Finance and Treasury Board – Public Debt.  Department of Transportation and Infrastructure – Centennial Building.	. 109 111 115 122 128 133 139
Chapter Summary.  Key Findings.  Detailed Findings  Department of Social Development – Advisory Services Contract.  Department of Environment and Local Government and NB Power – Climate Change.  Service New Brunswick – Residential Property Assessment -Special Examination.  Department of Education and Early Childhood Development: School District Purchase Cards  Opportunities New Brunswick - Financial Assistance to Atcon Holdings Inc. and Industry.  Finance and Treasury Board – Public Debt.  Department of Transportation and Infrastructure – Centennial Building.  Appendix I – 2021 Follow-up Objective and Scope.	. 109 111 115 122 128 133 139
Chapter Summary.  Key Findings.  Detailed Findings  Department of Social Development – Advisory Services Contract.  Department of Environment and Local Government and NB Power – Climate Change.  Service New Brunswick – Residential Property Assessment -Special Examination.  Department of Education and Early Childhood Development: School District Purchase Cards  Opportunities New Brunswick - Financial Assistance to Atcon Holdings Inc. and Industry.  Finance and Treasury Board – Public Debt.  Department of Transportation and Infrastructure – Centennial Building.  Appendix I – 2021 Follow-up Objective and Scope.  Appendix II - Status of Performance Audit Recommendations Followed Up in 2021 as	. 109 111 115 119 122 128 133 139 143
Chapter Summary.  Key Findings.  Detailed Findings  Department of Social Development – Advisory Services Contract.  Department of Environment and Local Government and NB Power – Climate Change.  Service New Brunswick – Residential Property Assessment -Special Examination.  Department of Education and Early Childhood Development: School District Purchase Cards  Opportunities New Brunswick - Financial Assistance to Atcon Holdings Inc. and Industry.  Finance and Treasury Board – Public Debt.  Department of Transportation and Infrastructure – Centennial Building.  Appendix I – 2021 Follow-up Objective and Scope.	. 109 111 115 119 122 128 133 139 143
Chapter Summary.  Key Findings.  Detailed Findings.  Department of Social Development – Advisory Services Contract.  Department of Environment and Local Government and NB Power – Climate Change.  Service New Brunswick – Residential Property Assessment -Special Examination.  Department of Education and Early Childhood Development: School District Purchase Cards  Opportunities New Brunswick - Financial Assistance to Atcon Holdings Inc. and Industry.  Finance and Treasury Board – Public Debt.  Department of Transportation and Infrastructure – Centennial Building.  Appendix I – 2021 Follow-up Objective and Scope.  Appendix II - Status of Performance Audit Recommendations Followed Up in 2021 as Reported by Departments, Commissions or Agencies.  Appendix III - Summary of Significant Projects Conducted in Departments and Crown Agencies	. 109 111 115 129 128 133 143 145
Chapter Summary  Key Findings  Detailed Findings  Department of Social Development – Advisory Services Contract  Department of Environment and Local Government and NB Power – Climate Change  Service New Brunswick – Residential Property Assessment - Special Examination  Department of Education and Early Childhood Development: School District Purchase Cards  Opportunities New Brunswick - Financial Assistance to Atcon Holdings Inc. and Industry  Finance and Treasury Board – Public Debt  Department of Transportation and Infrastructure – Centennial Building  Appendix I – 2021 Follow-up Objective and Scope  Appendix II - Status of Performance Audit Recommendations Followed Up in 2021 as Reported by Departments, Commissions or Agencies	. 109 111 115 129 128 133 139 143 145

## Chapter 1

# Performance Audit – Key Messages from the Auditor General

#### **Contents**

Introduction	3
Acknowledgements	8

# Performance Audit – Key Messages from the Auditor General

#### Introduction

- 1.1 As I stated in Chapter 1 of Volume III of this Report, the work on which I am reporting in this Volume was completed and the chapters were drafted prior to my arrival in the Office of the Auditor General. Except for this introductory chapter, I have not edited the chapters, or made any comments on the material since I became Auditor General. The chapters were managed to completion by the Deputy Auditor General, Janice Leahy, who was Acting Auditor General from May 3, 2021 to December 31, 2021. However, I acknowledge that, as Auditor General, I am responsible to present this Report to the Legislative Assembly and I stand behind and fully support its contents.
- **1.2** In this Volume of our 2021 Report, we include three chapters:
  - Residential Energy Efficiency Programs;
  - Salary and Benefits Practices in Selected Crown Agencies and
  - Follow-up on Recommendations from Prior Years Performance Audit Chapters.
- Crown agencies do not always have a clear mandate or direction for implementing government policies or strategies
- 1.3 In reflecting on the key findings in this report, there is a significant theme of Crown agencies not always having a clear mandate or direction for implementing government policies or initiatives. This leads to unintended consequences or unaddressed risks in not having government expectations addressed, or having government expectations addressed inconsistently.

- 1.4 In this report we note the following examples with signs of unclear mandate or direction from government:
  - The Department of Natural Resources and Energy Development has not communicated a clear mandate to NB Power in relation to energy efficiency. The Department did not set measurable energy saving targets for NB Power. As a result, the Department was unable to hold NB Power accountable for implementing government's strategic direction on energy efficiency;
  - Our survey of Crown Agency Salary and Benefits
    Practices showed that government direction to Crown
    agencies was not always clear with key terms, such as
    consistency, not being clearly defined. As a result,
    salaries and benefits practices were inconsistent among
    Crown agencies and also between the Crown agencies
    and government; and
  - Our follow-up chapter provides an update on the implementation status of prior year recommendations, one of which was our 2017 special examination over residential property assessment. This is also an example of a government initiative without clear direction and communication that had significant implementation issues and impacts to taxpayers.
- direction while not being overly prescriptive. Issues arise though where lack of clear direction leads to unintended consequences or unaddressed risks such as those in the examples described above. This report details many findings and conclusions on these topics as well as provides recommendations to ensure the deficiencies identified are remedied for the future. A summary of the key points from each chapter in this Volume follows.

#### Residential Energy Efficiency Programs

1.6 Chapter 2 of this Volume presents findings and recommendations from our audit of Residential Energy Efficiency Programs at the Department of Natural Resources and Energy Development and NB Power. While NB Power is delivering its existing energy efficiency programs in an effective manner, we found the Department needs to exercise proactive leadership and clarify its mandate and expectations of NB Power, as the Province's primary delivery agency for energy efficiency.

Oversight and accountability gaps inhibit the Province's ability to achieve energy efficiency and reduce greenhouse gas

- 1.7 We found the Department did not communicate a clear mandate to NB Power in relation to energy efficiency, including the setting of specific energy saving targets. NB Power was left to set its own targets. We also found the Department never challenged those targets, even when they were lowered by NB Power. In my view, these oversight and accountability gaps impede the Province's ability to make the desired progress in energy efficiency and greenhouse gas reduction.
- **1.8** In order for the Department to demonstrate leadership and tighten accountability over energy efficiency, it would need to:
  - exercise its authority by setting a clear mandate and specific, measurable energy saving targets for NB Power,
  - monitor NB Power's performance against these targets and;
  - take corrective action when performance falls below expectations.

NB Power must balance energy efficiency spending with other competing priorities 1.9 My Office made recommendations in past reports for NB Power to prioritize debt reduction and develop a firm and well-defined plan to achieve its mandated debt to equity ratio. The *Electricity Act* also requires NB Power to maintain low and stable electricity rates. However, NB Power must balance these priorities with the need to achieve greater energy savings through sustainable, comprehensive, and affordable energy efficiency programs.

Sustainable funding model needed to achieve broader access to energy efficiency programs 1.10 We believe greater progress in reducing greenhouse gas emissions and more energy savings can be achieved if wider access to energy efficiency programs is made possible. We encourage the Province and NB Power to work together on establishing a sustainable funding model for energy efficiency that would enable more New Brunswickers to participate in energy efficiency programs.

Recommendations

- 1.11 We made seven recommendations to the Department of Natural Resources and Energy Development and NB Power addressing the issues we identified in relation to:
  - energy efficiency mandate and performance expectations;

- sustainability of the funding model;
- barriers to accessing energy efficiency programs;
   and
- quality assurance and public reporting.

# Crown Agency Salary and Benefits Practices

Increased comparability, transparency, and accountability

We found overall the salary and benefits practices of certain Crown agencies were not consistent with government or between Crown agencies

We found government has not clearly defined the term consistent in its directives to Crown agencies resulting in inconsistent practices

Three Crown
agencies stood out as
having notably
different salary and
benefits practices

A government policy has been out of date for over 10 years

- 1.12 Chapter 3 of this Volume presents our findings and recommendations regarding Crown Agency Salary and Benefits Practices. The purpose of this Chapter was to compare the salary and benefits practices of 14 Crown agencies with government, and between Crown agencies. We also wanted to present salary and benefits practice information of selected Crown agencies in one place. In our view, this will allow for increased comparability, transparency, and accountability to taxpayers and Members of the Legislative Assembly.
- 1.13 We found overall the salary and benefits practices of certain Crown agencies were not consistent with government, nor between the Crown agencies. These certain Crown agencies were legally permitted to set their own practices; however, the government did direct that the salary and benefits practices for non-bargaining employees of these Crown agencies remain consistent with similar staff in government.
- 1.14 We found government has not clearly defined the term consistent in its directives to Crown agencies and, as a result, the salary and benefit practices were not always "consistent" with government or between Crown agencies. In our view, a lack of clear expectations from government increases the risk government intentions are not being carried out. As a result, we believe government should clearly define what it expects of Crown agencies with regards to non-bargaining salary and benefits practices.
- 1.15 We found three Crown agencies stood out as being noticeably different NB Power, the Research and Productivity Council and the Financial and Consumer Services Commission. These three Crown agencies all offered some of the highest, or more generous, salary and benefits practices to their employees.
- **1.16** As part of our work, we also found one of the government's pay administration policies has not been updated to reflect policy changes made over 10 years ago. This may have resulted in inconsistent salary practices.

We made one recommendation to the Executive Council Office and one to the Department of Finance and Treasury Board

1.17 We made two recommendations – one to the Executive Council Office to clearly define what it expects for certain Crown agencies salary and benefits practices. We made the other recommendation to the Department of Finance and Treasury Board, recommending it revise its pay administration policy to reflect current government practices.

#### Follow-up on Recommendations from Prior Years Performance Audit Chapters

1.18 Chapter 4 of this Volume presents our follow-up on recommendations from prior years performance audit chapters. Our follow-up chapter is intended to promote accountability by giving the Legislative Assembly, and the public, information on how government has acted on our performance audit recommendations.

#### Chapters selected for detail follow-up

- **1.19** In addition to self-reported updates by departments, Commissions and Crown agencies, this year we performed detailed follow-up work on all chapters from 2017 and select chapters from the 2015 AGNB reports, as follows:
  - Advisory Services Contract (2017)
  - Climate Change (2017)
  - Residential Property Assessment Special Examination (2017)
  - School District Purchase Cards (2017)
  - Financial Assistance to Atcon Holdings Inc. and Industry (2017 and 2015)
  - Centennial Building (2015)
  - Public Debt (2015)
- **1.20** We are disappointed with the low rate of implementation of our past recommendations by some departments, including:
  - Finance and Treasury Board implemented only 25% of the recommendations from our 2015 "Public Debt" chapter;
  - Social Development implemented only 38% of the recommendations from our 2017 "Advisory Services Contract" chapter; and

- Environment and Local Government implemented only 40% of the recommendations from our 2017 chapter on "Climate Change".
- 1.21 We are also disappointed in the response by Finance and Treasury Board and the Executive Council Office who have not implemented the recommendations made to them in the 2017 "Service New Brunswick Property Assessment Services" Chapter.

We remain unsatisfied with the implementation rate of our recommendations

- **1.22** Overall, audited entities implemented 62 % of recommendations from select 2015 and 2017 performance audit reports. We encourage departments, Commissions and Crown agencies to implement our recommendations in a timely manner.
- 1.23 We also encourage members of the Public Accounts
  Committee to discuss and question the status of
  unimplemented performance audit recommendations with
  the involved departments, Commissions and Crown
  agencies.

Acknowledgements

1.24 I want to thank all the Office's staff for their commitment and dedication to fulfilling the mandate of the Office of the Auditor General of New Brunswick. The Report I am presenting here today reflects their hard work and professionalism.

Laul Martin Janice Leahy

Paul Martin, FCPA, FCA Auditor General

Janice Leahy, CPA, CA, CIA Deputy Auditor General

# Chapter 2

# Residential Energy Efficiency Programs – Department of Natural Resources and Energy Development, NB Power

#### **Contents**

Chapter Summary	11
Key Findings and Observations Table	
Recommendations and Responses	14
Audit Introduction	17
Conclusions	20
Background Information	21
Insufficient Department Oversight over Energy Efficiency	27
NB Power's Current Programs are Not Equally Accessible to All New Brunswick Residents	39
NB Power Effectively Delivers Current Residential Energy Efficiency Programs to Those	
Who Can Participate	45
Appendix I – Audit Objectives and Criteria	52
Appendix II – About the Audit	53
Appendix III – Item 33 of Climate Change Action Plan	54
Appendix IV – Comparison between the Department's mandate letters to NB Power and Item	
33 of Climate Change Action Plan	55



# Residential Energy Efficiency Programs – Department of Natural Resources and Energy Development, NB Power

Report of the Auditor General - Volume II, Chapter 2 - 2021

#### Why Is This Important?

- Energy efficiency is a key element to address climate change and reduce the Province's greenhouse gas emissions
- Energy efficiency programs help households spend less on energy bills and have healthier homes
- During 2018-2023 about \$124 million will be invested in energy efficiency programs in New Brunswick, mostly on residential programs

#### **Overall Conclusions**

- The Department was not effective in providing oversight regarding energy efficiency programs
- NB Power's energy efficiency programs were not equally accessible to all New Brunswick residents
- NB Power is effective in delivering its current residential energy efficiency programs to those who can participate

#### What We Found

## **Insufficient oversight from the Department**

- The Department has no energy-saving targets set for NB Power's energy efficiency programs
- The Department did not challenge NB Power's decision to lower electricity-saving targets
- The Department had no sustainable funding source for all-fuel residential energy efficiency programs in place

#### NB Power's Current Programs are Not Equally Accessible to All New Brunswick Residents

- Moderate-income households may have difficulty accessing NB Power's energy efficiency programs, due to lack of financing mechanisms
- New Brunswick is one of only two jurisdictions in Canada without financing mechanisms for energy efficiency programs
- Fewer households with a primary heating source other than electricity participated in the programs

# NB Power effectively delivers current residential energy efficiency programs to those who can participate

- NB Power has an adequate process for determining eligibility and calculating incentives
- NB Power has reasonable monitoring and evaluation processes
- NB Power did not publicly report its finalized electricity-saving targets
- Finalized targets were 60% lower than those publicly reported

### Major changes to energy efficiency landscape since 2015

- The Province shifted funding responsibilities for energy efficiency to NB Power in 2015
- According to NB Power's interpretation of the *Electricity* Act, it requires a third-party funding for non-electric
   customers
- NB Power's top priorities of keeping low and stable electricity rates and reducing debt affect its investments in energy efficiency programs

#### **Key Findings and Observations Table**

Paragraph	Key Findings and Observations		
Insufficient O	Insufficient Oversight from the Department		
2.34	NB Power energy efficiency mandate is legislated in the Electricity Act		
2.37	Both the Department and NB Power have responsibility for implementation of Item 33 - energy efficiency related actions in Climate Change Action Plan (CCAP)		
2.38	The Department did not set energy-saving targets and secure sustainable funding for all-fuel programs		
2.38	The Department did not mandate NB Power to implement a financing mechanism		
2.40	The Department stated that it was not in a position to mandate NB Power with the implementation of government's strategic directions and to set energy-saving targets		
2.41	NB Power's interpretation of the Electricity Act is that third-party funding is required for those whose primary heating source is not electricity		
2.52	NB Power has to balance energy efficiency spending with its other competing priorities		
2.53	Budget cuts to Efficiency NB coupled with folding it into NB Power resulted in a reduction of energy efficiency customers		
2.55	New Brunswick energy efficiency programs compared poorly to other Maritime provinces		
2.56	Item 33 of the CCAP is still not fully implemented		
2.57	Sustainable funding model for energy efficiency programs has not been developed		
2.60	NB Power lowered its electricity-saving targets		
2.64	New Brunswick's annual energy savings have not been in line with performance levels in leading jurisdictions		
2.67	It is concerning that the Province approved NB Power's plans to lower its long-term electricity-saving targets		
2.68	The Department did not sufficiently exercise its oversight authorities as the owner of NB Power on behalf of the Province		

Key Findings and Observations Table (Continued)

NB Power' Residents	s Current Programs are Not Equally Accessible to All New Brunswick
2.70	NB Power did not adequately address the barriers of low- and moderate-income New Brunswickers to access residential energy efficiency programs
2.74	NB Power's Total Home and New Construction programs are more easily accessible to those able to pay upfront
2.77	New Brunswick's program spending per household in energy poverty was six times lower than in PEI
2.78	New Brunswick is one of only two jurisdictions in Canada without financing mechanisms for energy efficiency programs
2.82	NB Power did not implement financing mechanisms for energy efficiency programs as per the Province's Climate Change Action Plan
2.84	Non-electric households had no access to residential energy efficiency programs for two years
2.85	The Province shifted funding responsibility for energy efficiency to NB Power in 2015
2.88	The uptake of non-electric customers in the current energy efficiency programs remains low
NB Power Who Can I	Effectively Delivers Current Residential Energy Efficiency Programs to Those Participate
2.92	NB Power has detailed implementation plans for residential energy efficiency programs
2.94	NB Power did not publicly communicate final energy efficiency targets
2.95	Transparency of energy-saving targets diminish as they get finalized
2.98	NB Power has an adequate process for determining eligibility and calculating incentives
2.99	NB Power does not perform quality assurance on the work of energy advisors
2.103	Document requirement for the LIESP application could be more flexible to alleviate the burden of applicants
2.108	NB Power's evaluation budget is below the industry best practices
2.109	NB Power generally adhered to its evaluation plan
2.110	NB Power has a monitoring system for all its residential programs
2.112	NB Power did not comply with annual reporting principles in relation to energy efficiency programs

#### **Recommendations and Responses**

Recommendation	Department's response	Target date for implementation	
2.58 We recommend the Department work with NB Power to develop a sustainable funding model for all-fuel energy efficiency programs.	The Department agrees with the recommendation. Work is underway with NB Power on developing a sustainable funding model for all-fuel energy efficiency programs.	April 1, 2023	
<ul> <li>2.69 We recommend the Department fully exercise its oversight authority over energy efficiency programs delivered by NB Power, through: <ul> <li>mandating NB Power with implementation of the government's strategic directions on energy efficiency; and</li> <li>setting relevant short, medium and long-term performance expectations.</li> </ul> </li> </ul>	The Department agrees with the recommendation.  DNRED will provide strategic direction on energy efficiency and will set relevant short, medium, and long-term performance expectations.	April 1, 2023	
<ul> <li>2.83 We recommend NB Power develop and implement a plan for energy efficiency financing mechanisms and other measures to reduce financial barriers for moderate income households, including: <ul> <li>assessing the needs of moderate income households;</li> <li>identifying and addressing regulatory and funding barriers to financing mechanisms; and</li> <li>designing appropriate energy efficiency programs to meet the identified needs.</li> </ul> </li> </ul>	NB Power will conduct a non-participant/hard- to-reach barrier study which includes a jurisdictional scan, best practices, and recommendations to increase participation of low- and moderate-income households as well as non-electrically heated households. NB Power will work with the Government of New Brunswick, the Government of Canada, and other interested stakeholders to ensure New Brunswickers are aware of the Federal Greener Home interest-free loan program.	June 30, 2023	

#### Recommendations and Responses (continued)

Recommendation	Department's response	Target date for implementation
2.89 We recommend NB Power develop and implement a	NB Power will continue to assess the energy	March 31, 2023
plan to improve non-electric households' access to energy	efficiency potential and barriers of all fuels and	
efficiency programs, including:	all sectors as part of its market studies. This	
<ul> <li>assessing energy efficiency needs of non-electric</li> </ul>	includes a 2022/23 refresh of the NB Energy	
households;	Efficiency Market Potential Study.	
identifying and addressing regulatory and funding	NB Power will work with the Government of	
barriers to all-fuel energy efficiency programs; and	New Brunswick to address funding requirements	
reviewing and adjusting all-fuel program offerings to	and regulatory barrier to sustained funding for	
meet the identified needs.	non-electric programs. NB Power will conduct a	
	non-participant/hard-to-reach barrier study	
	which would also include a jurisdictional scan,	
	best practices, and recommendations to increase	
	participation of low- and moderate-income	
	households as well as non-electrically heated	
	households. NB Power will continue target	
	marketing and mass marketing awareness to	
	ensure that all New Brunswickers are aware of	
	EE program, regardless of fuel type.	
2.102 We recommend NB Power perform sufficient quality	NB Power will undertake an assessment of	September 30, 2023
assurance over the work of service organizations involved in	quality assurance/quality control processes for	
Home Energy Evaluation.	each program in the portfolio. NB Power will	
	conduct a jurisdictional scan to identify quality	
	assurance/quality control best practices. NB	
	Power will implement new quality	
	assurance/quality control processes to address	
	deficiencies.	

Recommendation	Department's response	Target date for implementation
2.107 We recommend NB Power develop a plan with concrete steps and timelines to ensure easy access for all applicants of the Low Income Energy Savings Program.	NB Power will conduct a non-participant/hard-to-reach barrier study which would also include a jurisdictional scan, best practices, and recommendations to increase participation of low- and moderate-income households as well as non-electrically heated households.  NB Power's plan and recommendations will be shared with the Department of Social Development prior to implementation.	March 31, 2023
2.118 We recommend NB Power publish in its annual report consistent performance indicators connected to short, medium and long-term energy efficiency objectives and New Brunswick Climate Change Action Plan.	NB Power will establish short, medium and long-term energy efficiency performance indicators and will report against those in its annual report.	July 2023

#### **Audit Introduction**

- 2.1 Energy is fundamental to the lives of New Brunswickers. It is used in most products and services, such as home heating, lighting, transportation, production, health care, education, etc. Many products and services use more energy than they need through inefficiency and energy waste.
- 2.2 Energy efficiency reduces energy consumption while delivering the same products or services. By cutting energy waste, it reduces greenhouse gas (GHG) emissions and energy bills. One of the key benefits of energy efficiency improvements is slowing the rate of growth in energy use and reducing GHG emissions. Residential energy use in Canada increased 6% since 1990 but would have increased by 60% without energy efficiency improvements<sup>1</sup>. Energy use accounts for 92% of GHG emissions in New Brunswick. <sup>2</sup>.
- 2.3 NB Power has been responsible for energy efficiency programs in New Brunswick since 2015. It offers energy efficiency programs for residential, commercial and industrial sectors.
- **2.4** Programs for the residential sector currently include:
  - cash incentives for home retrofits and new buildings;
  - low-income energy savings program; and
  - community outreach program.
- 2.5 The New Brunswick Climate Change Action Plan (CCAP) requires the Department of Natural Resources and Energy Development (the Department) and NB Power to take specific actions related to energy efficiency to reduce GHG.

\_

<sup>&</sup>lt;sup>1</sup> Energy and Greenhouse Gas Emissions (GHGs). Department of Natural Resources, Government of Canada.

<sup>&</sup>lt;sup>2</sup>Item 33, New Brunswick Climate Change Action Plan. (2016). Government of New Brunswick.

#### Why we chose this topic

- **2.6** We chose to audit residential energy efficiency programs because:
  - these programs are a key element in addressing climate change and reducing greenhouse gas emissions;
  - the residential sector is the largest in terms of NB Power's energy efficiency program budget. NB Power plans on spending 70% of its \$123.7 million energy efficiency budget on the residential programs between 2018 and 2023. The total budget includes funding from the Federal and Provincial governments;
  - energy efficiency programs help households spend less on energy bills and have healthier homes; and
  - New Brunswick has one of the highest incidents of energy poverty in Canada<sup>3</sup>.

#### **Audit Objectives**

- **2.7** This audit had two objectives:
  - to determine if the Department provides effective oversight to ensure NB Power fulfils its energy efficiency mandate; and
  - to determine if NB Power effectively delivers the residential energy efficiency programs.

#### **Audit Scope**

- **2.8** We examined how the Department communicates its directions and expectations about energy efficiency to NB Power. We also looked at how it monitors NB Power's performance.
- 2.9 We also examined how NB Power plans, executes, and monitors its residential energy efficiency programs. We analyzed program data, reviewed documents and interviewed key stakeholders.

<sup>&</sup>lt;sup>3</sup> Households that spend more than 6% of after-tax income on home energy costs are considered in energy poverty according to the <u>2020 Provincial Energy Efficiency Scorecard</u>, page 56, Efficiency Canada.

- 2.10 We focused our testing on fiscal years 2018-2019 and 2019-2020 to exclude the impact of COVID-19 pandemic on the energy efficiency programs. Our conclusions on the delivery of the residential programs apply to this period only. The remaining conclusions apply to the six-year period from 2015 to 2021. Commercial and industrial programs are out of scope of this audit.
- **2.11** To gain a more complete understanding of the subject matter of the audit, we also examined certain events that preceded the six-year period from 2015 to 2021.
- **2.12** More information on the audit objectives, scope and approach can be found in the Appendices I and II.

#### **Conclusions**

#### **2.13** We concluded:

- The Department was not effective in providing oversight regarding residential energy efficiency programs;
- NB Power is effective in delivering its current residential energy efficiency programs to those who can participate;
- While progress has been made toward implementing energy efficiency actions from the New Brunswick Climate Change Action Plan, the Department has not set energysaving targets for energy efficiency programs;
- The Department and NB Power have not developed a sustainable funding model for all the sectors and all fuel types to improve access to energy efficiency programs;
- There was a two-year break from fiscal year 2016-2017 to 2018-2019 in all-fuel programs delivery due to:
  - The Province shifted funding responsibilities for energy efficiency to NB Power in 2015. The bridge funding was only provided to NB Power for the fiscal year 2015-2016;
  - According to NB Power's interpretation of the *Electricity Act*, all-fuel programs should not be funded through electricity customers; and
  - There is still no sustainable funding source for nonelectric programs.
- Some homeowners may have more barriers than others to participate in NB Power's energy efficiency programs.
  - New Brunswickers who do not have upfront capital to invest in retrofitting their homes could not access NB Power's energy efficiency programs; and
  - Participation of non-electric customers is low. In New Brunswick, 21% of all households use oil, gas, or propane as their primary energy source for heating.
     However, only 13% of participants in the Total Home Energy Saving Program were non-electric (primarily used oil, gas, or propane for heating).

- 2.14 Overall, our conclusions indicate energy efficiency programs fall short of providing wider access to energy-saving opportunities for New Brunswickers. Without effective oversight from the Department, it would be difficult to make significant progress in New Brunswick's energy efficiency and reduction of GHG emissions and energy costs.
- 2.15 As well, these conclusions have important implications as energy is a fundamental need in the lives of New Brunswickers and reducing GHG emissions is an ongoing issue for the environment. Our conclusions also demonstrate that better oversight and broader access are needed to ensure that all New Brunswickers can benefit from residential energy efficiency programs. We make several recommendations in this chapter to address these concerns.

#### Background Information

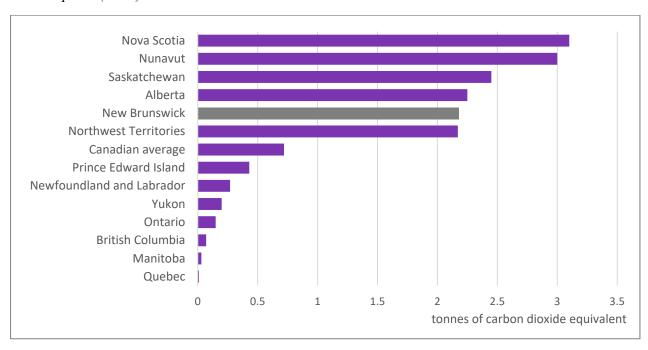
- 2.16 Energy efficiency is an important energy resource. It has the potential to service 40% of Canada's energy needs in 2050<sup>4</sup>. It is a cost-effective way to address the growing demand for energy. It costs less to eliminate energy waste and inefficiencies than to build new energy generation facilities. However, energy efficiency requires significant up-front investments.
- **2.17** Energy efficiency is widely recognized for its comprehensive social and economic<sup>5</sup> benefits including:
  - lower energy bills;
  - healthier and more comfortable homes;
  - improved physical and mental health;
  - better business productivity and competitiveness; and
  - a boost to the economy by increased spending and new jobs in energy efficiency "green jobs".

<sup>&</sup>lt;sup>4</sup> Study Shows Canada's Efficiency Resource Potential. Efficiency Canada, 2018.

<sup>&</sup>lt;sup>5</sup> Less is More. Economic Impact Study by Efficiency Canada, 2018

- **2.18** Electricity generation is one of the largest GHG emitting sectors in New Brunswick, along with transportation and oil and gas. The largest consumer of electricity in New Brunswick is the residential sector<sup>6</sup>.
- 2.19 As seen in Exhibit 2.1, New Brunswick was ranked fifth among other provinces and territories for its GHG intensity associated with electricity consumption. This demonstrates the importance and urgency of energy efficiency programs in the residential sector to reduce GHG emissions.

Exhibit 2.1 – Estimated Per Capita GHG Emissions Associated with Residential Electricity Consumption (2015)



Source: Prepared by AGNB with information from the Market Snapshot: Greenhouse gas emissions associated with residential electricity consumption vary significantly by province and territory. Canada Energy Regulator.

Report of the Auditor General – 2021 Volume II

<sup>&</sup>lt;sup>6</sup> Provincial and Territorial Energy Profiles – New Brunswick. <u>Canada Energy Regulator</u>. Accessed on November 25, 2021

# Each jurisdiction has its own approach to energy efficiency

- 2.20 Each jurisdiction has its own approach to energy efficiency. Provincial governments have jurisdiction over policy areas, such as public utility regulations and building codes. In addition, energy savings are also affected by factors specific for each jurisdiction, including among others:
  - type of primary energy source;
  - type of heating; and
  - population density.

Exhibit 2.2 shows the different approaches to energy efficiency program administration among Atlantic provinces.

Exhibit 2.2 – Administrators of Energy Efficiency Programs in Atlantic Provinces

Province	Utility Regulator	Energy Efficiency Program Administrator
New Brunswick	Energy & Utilities Board	NB Power (government owned)
Newfoundland & Labrador	Public Utilities Board	Newfoundland Power (investor owned) Newfoundland and Labrador Hydro (government owned)
	Non-regulated	NL Government
Nova Scotia	Utility and Review Board (electricity programs only)	
	Non-electric programs are governed by a fee-for-service agreement with the Province	Efficiency One (franchise)
Prince Edward Island	Island Regulatory and Appeals Commission	Efficiency PEI (government owned)

Source: Energy Efficiency Program Administration, Efficiency Canada Database

- Between 1999 and 2005, the Government of New Brunswick undertook several studies of energy-saving potential in the Province. Significant potentials were identified across all fuels and all sectors, with the residential sector holding the largest energy efficiency potential (37%).
- 2.22 Given these significant energy efficiency opportunities, in 2005, the Province established a dedicated Crown corporation Efficiency NB, as the primary energy efficiency agency. In April 2015, the Province transferred the responsibility for energy efficiency to NB Power.

On average, energy efficiency programs in New Brunswick cost \$18 million per year

2.23 On average, energy efficiency programs in New Brunswick cost \$18 million per year<sup>7</sup>. Efficiency Canada ranked New Brunswick fifth in Canada in terms of per capita spending on energy efficiency programs in 2021. Exhibit 2.3 shows New Brunswick's per capita spending on energy efficiency programs was significantly lower than in other Atlantic provinces, except Newfoundland and Labrador.

Exhibit 2.3 –Annual Total and Per Capita Spending on Energy Efficiency (EE) Programs in Atlantic Canada (2020)

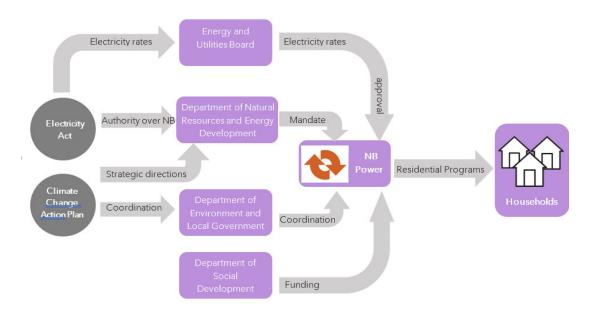


Source: 2021 Provincial Energy Efficiency Scorecard Efficiency Canada

<sup>&</sup>lt;sup>7</sup> Average expenditures on energy efficiency programs for all sectors for the six-year period from fiscal year 2015-2016 to 2020-2021.

2.24 There are other key stakeholders involved in residential energy efficiency programs in New Brunswick. Their relationships are illustrated in Exhibit 2.4.

Exhibit 2.4 – Residential Energy Efficiency Programs, Key Stakeholder Relationship Map



Source: Created by AGNB

- **2.25** As of September, 2021, NB Power offered four residential energy efficiency programs:
  - Total Home Energy Savings Program (Total Home);
  - New Home Energy Savings Program (New Home);
  - Low Income Energy Savings Program (LIESP); and
  - Community Outreach Program.

In our audit, we selected samples to test from the first three programs: Total Home, New Home and LIESP.

2.26 Total Home offers money back to homeowners who implemented efficiency upgrades recommended by a Home Energy Evaluation. The Home Energy Evaluation is completed by a certified energy advisor. It evaluates existing energy use in the house and recommends energy efficiency upgrades to save energy and money. These upgrades can include everything from insulation, air-sealing, high efficiency central heating systems, windows and doors.

- 2.27 On average, over 1,300 customers per year participate in Total Home. Overall, since 2015, over eight thousand households benefited from the program. The amounts of incentives vary based on the upgrades completed. For example, a household can get between \$400 and \$700 for installing a mini split heat pump. A typical R-24 basement insulation can get approximately \$1,700 incentive. The program is open to both electric and non-electric customers.
- 2.28 New Home is a performance-based program that incents builders and homebuyers to build homes that are at least 55% more efficient than the EnerGuide<sup>8</sup> reference house. There are two levels of incentives with specific building envelope and heating system requirements. To be eligible, a house must have an electric primary heating system.
- 2.29 About 300 customers participate in this program annually. Since its start in 2018, over 800 participants benefited from it. This program offers incentives up to \$10,000 for energy efficiency improvements.
- 2.30 The LIESP is funded by the Government of New Brunswick and administered by NB Power. This program assists low-income homeowners to reduce their energy consumption and energy costs through targeted energy efficiency retrofits. Upgrades such as basement insulation and heat recovery ventilation are offered to the homeowner free of charge and are completed by a contractor selected by NB Power. On average with the \$2 million budget, 275 homes annually receive energy efficiency upgrades. In fiscal year 2020-2021, 486 households benefited from this program due to additional funding from the Provincial Climate Fund.
- 2.31 It is important to note, NB Power had to temporarily suspend its residential energy efficiency programs in response to the COVID-19 pandemic. This had a negative impact on its programs' uptake. The programs are now resumed.

Report of the Auditor General – 2021 Volume II

<sup>&</sup>lt;sup>8</sup> The EnerGuide label shows the estimated total annual energy consumption in Gigajoules (GJ) and compares this consumption to a Reference House. The Reference House is based on what the energy consumption would be if the house had been built to the current National Building Code. (New Home Energy Savings Program Guidelines)

# **Insufficient Department Oversight over Energy Efficiency**

- 2.32 It is important for the government to provide effective oversight of Crown agencies to ensure government priorities and objectives are being carried out as intended.
- 2.33 We assessed effectiveness of the oversight provided by the Department of Natural Resources and Energy Development (the Department) over residential energy efficiency programs delivered by NB Power. We did this by examining:
  - what strategic directions and performance expectations the Department mandated to NB Power's energy efficiency programs; and
  - how the Department monitors NB Power's performance.

NB Power energy efficiency mandate is legislated in the Electricity Act

- 2.34 NB Power's high-level energy efficiency mandate is legislated in the *Electricity Act*. According to section 117.1 of the Act NB Power's responsibilities include:
  - promoting efficient use of energy;
  - developing and delivering energy efficiency programs and initiatives, including those paid by the Province (for lowincome homeowners) or by a third party;
  - promoting the development of an energy efficiency services industry; and
  - implementing demand-side management (DSM) and energy efficiency plans.

This mandate is very similar to that of Efficiency NB, the former Crown corporation responsible for energy efficiency programs.

2.35 The New Brunswick Climate Change Action Plan (CCAP) released in December 2016, outlines a summary of Provincial Government efforts to combat climate change. This plan includes over 100 action items lead by various Government departments and Crown corporations. New Brunswick Climate Change Secretariat coordinates the overall implementation of the Plan.

2.36 Action Item 33 of this plan outlines Government's strategic direction on energy efficiency. It calls for a broader and more aggressive suite of energy efficiency programs to reduce reliance on fossil fuelled electricity generation, GHG emissions and energy costs. Item 33 includes specific directions for the Department and NB Power, as the Province's primary energy efficiency agency, on improving energy efficiency in New Brunswick. Appendix III provides more information regarding Item 33.

Both the Department and NB Power have responsibility for the implementation of Item 33 – energy efficiency related actions in Climate Change Action Plan (CCAP) 2.37 The Department is expected to enable NB Power, as the primary energy efficiency agency, to implement its respective actions from Item 33. It is the Department's responsibility to secure sustainable funding for all-fuel programs, set performance targets and address any legislative and regulatory barriers. It is also expected to provide the Government's strategic directions via annual mandate letters and a Memorandum of Understanding. According to Section 3(3) of the *Accountability and Continuous Improvement Act*:

"A mandate letter...shall include

- a) strategic and operational direction within the authority of the responsible minister,
- b) performance expectations of the Crown body, and
- c) any other information required by Executive Council."

The Department did not 2.38 set energy-saving targets and secure sustainable funding for all-fuel programs

We found that the Department did not carry out its responsibilities under certain actions of Item 33 of the Climate Change Action Plan. Specifically, it did not:

- set energy-saving targets for NB Power, as per action a);
- provide sustainable funding source for all-fuel programs, as per action b); and
- mandate NB Power, or any other entity, to implement a financing mechanism, as per action b) of Item 33.

As a result, it is unclear when all the actions from Item 33 will be fully implemented. Appendix IV provides a more detailed comparison between Item 33 and NB Power mandate letters from 2015-2016 to 2020-2021.

The Department did not mandate NB Power to implement a financing mechanism

2.39 We noted the Province established a Priority Delivery Unit (PDU) for Item 33 in 2017. We reviewed the Unit's monthly summary status reports provided by the Department. The Unit tracked progress towards achieving Item 33 on a monthly basis. Tracking stopped in January 2020 when the Province shifted away from using PDUs. While the Unit completed many tasks related to Item 33, its last status report indicated "funding for customers of other fuel sources remains an issue".

The Department stated that it was not in a position to mandate NB Power with the implementation of government's strategic directions and to set energy-saving targets

2.40 The Department stated it was not in a position to mandate NB Power with the implementation of Item 33 and to set energy-saving targets. The Department indicated the main reason for this inaction is the absence of a sustainable funding source for programs serving non-electric customers.

NB Power's interpretation of the Electricity Act is that third-party funding is required for those whose primary heating source is not electricity

- 2.41 NB Power's interpretation of section 117.1 (d) of the *Electricity Act* is that third-party funding is required for energy efficiency programs serving customers whose primary heating source is not electricity (non-electric, or all-fuel, programs), since non-electric energy savings should not be funded through NB Power's electricity customers.
- 2.42 Nova Scotia has a different funding model for energy efficiency programs. EfficiencyOne received \$34.4 million from Nova Scotia Power in 2020 to provide electricity efficiency services. It also received \$22.6 million from the Province of Nova Scotia under a fee-for-service agreement to support non-electric efficiency and low carbon services<sup>9</sup>.
- 2.43 This split of funding sources for electric and non-electric programs did not exist before the responsibility for energy efficiency programs was transferred from Efficiency NB to NB Power in 2015. Energy efficiency programs under Efficiency NB were entirely funded by the Province at \$20 million per year on average.

<sup>&</sup>lt;sup>9</sup> 2020 Annual Report. EfficiencyOne Nova Scotia.

2.44 As seen in Exhibit 2.5 below, funding from the Province has decreased significantly since NB Power became the primary delivery agency of energy efficiency programs. After providing a bridge funding of \$8 million in fiscal year 2015-2016, the Province only contributed \$2 million annually through the Department of Social Development for the LIESP.

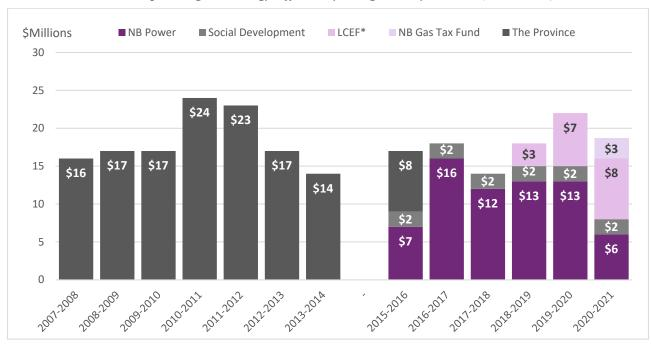


Exhibit 2.5 – Annual Spending on Energy Efficiency Programs by Source (\$ Millions)

Source: Prepared by AGNB with information from NB Power (unaudited)

2.45 Since the fiscal year 2016-2017, NB Power funded energy efficiency programs largely from its own revenue generated by its electricity customers. However, this has changed over the years with leveraged funding from the Federal Government – the Low Carbon Economy Fund (LCEF).

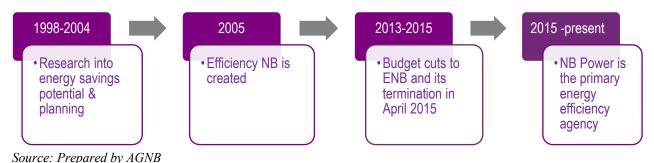
<sup>\*</sup> Low Carbon Economy Fund (LCEF) is a Federal funding for energy efficiency initiatives.

<sup>\*\*</sup> No data available for the fiscal year 2014-2015.

- Government. The fund supports projects from provinces and territories, municipalities, Indigenous governments, businesses and other organizations. Examples of funded projects include incentives to retrofit homes and rebates for installing energy efficiency equipment. Funds are allocated on a per capita basis with maximum \$50 million available to New Brunswick. NB Power told us that the annual amount received from the Fund is determined at the end of each year. The amount is based on actual NB Power expenditures on program participants whose primary fuel is not electricity. It also includes any expenditures for electricity participants that exceeded NB Power's planned program budget.
- 2.47 LCEF funding is set to expire in 2024 and, therefore, the Department does not consider it a sustainable funding solution for non-electric programs.
- 2.48 In 2020-2021, NB Power also started to receive funding from New Brunswick's carbon tax fund. This funding is allocated to approved projects annually. The Province invests carbon tax revenue into climate change initiatives, including projects to increase energy efficiency in buildings. NB Power received \$ 2.95 million for its energy efficiency programs. Nearly half of this investment (\$1.5 million) was dedicated to low-income programming. This allowed eliminating the waiting list for its Low-Income Energy Savings Program (LIESP).

2.49 Exhibit 2.6 illustrates the transition of the Energy Efficiency Agency. Between 1998 and 2005, the Province conducted several studies, established committees and a task force on energy efficiency potential in New Brunswick. In 2005, the Province created a dedicated Crown corporation – Efficiency NB – to address growing energy demand and environmental concerns<sup>10</sup>. The Province repeatedly cut the budget for Efficiency NB since the fiscal year 2012-2013. The Province terminated this dedicated energy efficiency agency in 2015 and designated NB Power as the primary energy efficiency agency. The Province also shifted funding responsibility for energy efficiency to NB Power since 2015.

Exhibit 2.6 – Transition of Energy Efficiency Agency in New Brunswick



2.50 According to Efficiency NB annual reports<sup>11</sup>, it was one of the national leaders in energy efficiency. Efficiency NB reported its residential new construction program had kept New Brunswick in the leading position for the proportion of new homes built up to the energy efficiency standards for two consecutive fiscal years (2010-2011 and 2011-2012).

More than 30% of all new homes being built in the province in those years 12 were energy efficient.

<sup>&</sup>lt;sup>10</sup> White Paper on an Energy Efficiency System. 2004. Government of New Brunswick.

<sup>&</sup>lt;sup>11</sup> Efficiency NB Annual Reports: 2006-2007; 2009-2010; 2010-2011; 2011-2012.

<sup>&</sup>lt;sup>12</sup> Efficiency NB Annual Reports: 2010-2011; 2011-2012, information for recent years is not available according to NB Power.

2.51 Starting in 2013-2014, the Province significantly cut Efficiency NB's budgets. As a result, Efficiency NB suspended four programs and laid off half of its employees<sup>13</sup>.

#### NB Power has to balance energy efficiency spending with other competing priorities

2.52 This transition brought predictable funding for energy efficiency programs from NB Power's own revenue and allowed longer-term planning for NB Power. However, NB Power has to balance energy efficiency spending with multiple other priorities such as low and stable power rates and debt reduction. NB Power states energy efficiency is a key component to ensuring customers bills are manageable, rates remain low and stable over the long-term and debt reduction is achieved as planned.

#### Budget cuts to Efficiency NB coupled with folding it into NB Power resulted in a reduction of energy efficiency customers

- 2.53 The budget cuts experienced by Efficiency NB coupled with moving the responsibility for energy efficiency programs from one agency, Efficiency NB, to another, NB Power, resulted in a reduction of energy efficiency program uptake during the transition.
- 2.54 In 2019, Efficiency Canada, a research organization based at Carleton University's Sustainable Energy Research Centre, started producing an annual Provincial Energy Efficiency Scorecard.

New Brunswick energy efficiency programs compared poorly to other Maritime provinces

2.55 In the 2021 Scorecard, New Brunswick was ranked sixth out of 10 Canadian provinces for the overall results of its energy efficiency programs, as seen in Exhibit 2.7 below. New Brunswick was ranked eighth in 2019 and seventh in 2020. However, it is still behind Nova Scotia and Prince Edward Island.

<sup>&</sup>lt;sup>13</sup> Efficiency NB Annual Report 2013-2014.

Exhibit 2.7 – Canadian Provinces Ranked by Overall Energy Efficiency Program Performance<sup>14</sup>, 2021

Source: Prepared by AGNB using information from Table 6, 2021 Provincial Energy Efficiency Scorecard. Efficiency Canada

Item 33 of the CCAP is still not fully implemented2.56 We found that five years since the release of the CCAP in December 2016, Item 33 is still not fully implemented.

<sup>14</sup> Overall performance of energy efficiency programs includes: program energy savings, program spending, equity and inclusion, and savings targets.

### Sustainable funding model for energy efficiency programs has not been developed

2.57 In its most recent DSM plan, NB Power stated it has the capabilities to act as the primary organization for the promotion and delivery of energy efficiency, energy conservation, and demand side management across all fuel types in the province of New Brunswick. NB Power also recognized:

"... that funding for non-electric DSM programs requires a third-party funding mechanism since non-electric savings should not be funded through NB Power's electricity customers. NB Power management is currently working with the Government of New Brunswick on potential funding models<sup>15</sup>".

However, such a funding model has not been developed yet as of the writing of our report.

### Recommendation

2.58 We recommend the Department work with NB Power to develop a sustainable funding model for all-fuel energy efficiency programs.

2.59 In the absence of performance expectations from the Department, NB Power developed its own. NB Power reported long-term electricity-saving targets in its integrated resource plans (IRPs).

### NB Power lowered its electricity-saving targets

2.60 We found NB Power had lowered its self-set electricity-saving targets, as seen in Exhibit 2.8. These long-term electricity-saving targets are projections and are subject to revisions every three years to reflect the changing energy landscape and customer expectations.

<sup>&</sup>lt;sup>15</sup> Page 11, NB Power DSM Plan 2018-2019 – 2020-2021

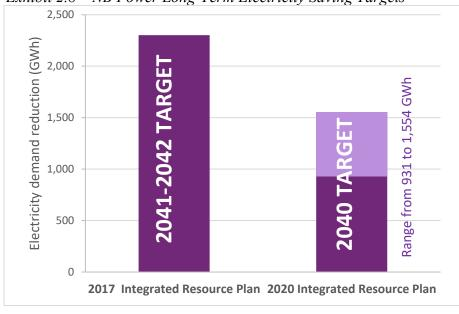


Exhibit 2.8 – NB Power Long-Term Electricity Saving Targets

Source: Prepared by AGNB using information from NB Power (unaudited)

- 2.61 NB Power mentioned there is a disconnect and a common misconception about the government's strategy to reduce GHG and NB Power's DSM strategy. While both strategies use the same tool (energy efficiency programs), their goals are different. NB Power also indicated while energy efficiency programs help to reduce GHG emissions, create green jobs, and reduce energy poverty, these are not the drivers of its energy efficiency targets. NB Power uses energy efficiency programs to manage its supply of electricity and must make choices based on priorities such as rates and debt reduction.
- 2.62 The long-term targets set in the 2017 IRP were still achievable for NB Power. A DSM Potential Study commissioned by NB Power in 2019 states:

"Current DSM programs have the potential to achieve the 2017 Integrated Resource Plan (IRP) electricity savings target for the 2020-2034 period, albeit at higher costs and covering a broader range of eligible measures than is stated in NB Power's current (2017) IRP." 16

<sup>&</sup>lt;sup>16</sup> Page XX, NB Power DSM Potential Study Vol 1 (2019)

### **2.63** The Study further stressed:

"Due to the current carbon intensity of electricity generation in New Brunswick, reducing electricity consumption shows the greatest GHG reduction potential of all fuels." <sup>17</sup>

New Brunswick's annual energy savings have not been in line with performance levels in leading jurisdictions

New Brunswick ranked in the low- or mid-pack nationally for the annual electricity-saving targets over most of the past five years from 2016 to 2020. New Brunswick's annual energy savings have not been in line with performance levels in leading Canadian jurisdictions, as action a) of Item 33 directed. Exhibit 2.9 below compares New Brunswick's electricity savings and national ranking to other Atlantic provinces.

Exhibit 2.9 – Annual Electricity Savings and National Ranking in Atlantic Provinces

2.64

Atlantic provinces	Electricity	Electricity savings as % of domestic sales (national ranking)								
	2016	2017	2018	2019	2020					
Nova Scotia	1.2% (1)	1.2% (2)	1.3% (1)	1.2% (1)	0.9% (1)					
Prince Edward Island	n/a	n/a	0.2% (9)	1.1% (2)	0.8% (2)					
New Brunswick	0.3% (7)	0.4% (7)	0.6% (3*)	0.6% (5)	0.4% (5)					
Newfoundland and Labrador	0.2% (8)	0.4% (6)	0.5% (4)	0.5% (6)	0.4% (6)					

Source: 2021 Provincial Energy Efficiency Scorecard. Efficiency Canada

2.65 Lowering the electricity-saving targets does not align with the government strategic direction, which

"recognizes the significant untapped potential to improve New Brunswick's energy efficiency, thereby reducing GHG emissions and energy costs" 18

<sup>\*</sup> There was no data for Ontario and British Columbia for 2018. In previous years, these two provinces were ranked higher than New Brunswick.

<sup>&</sup>lt;sup>17</sup> Page XXi, NB Power DSM Potential Study Vol 1 (2019)

<sup>&</sup>lt;sup>18</sup> New Brunswick Climate Change Action Plan (2016), page 9.

2.66 The Department acknowledged that energy efficiency has to compete with other priorities of NB Power. It also stated that it does not want to put NB Power in a position where it would have to increase its rates or compromise its ability to reduce debt. As long as energy efficiency programs are delivered cost-efficiently, it satisfies the Department, regardless of what contribution they make to the GHG emissions reduction.

It is concerning that the Province approved NB Power's plans to lower its long-term electricity-saving targets

2.67 The Province approved NB Power's 2020 IRP plan in which NB Power lowered its long-term electricity-saving targets by nearly a third compared to its 2017 IRP plan. We found this concerning. Not pursuing higher electricity savings does not align with the objective of Item 33 of the CCAP to bring energy-savings in line with leading jurisdictions.

The Department did not sufficiently exercise its oversight authorities as the owner of NB Power on behalf of the Province

2.68 As the sole shareholder of NB Power on behalf of the Province and the department responsible for the implementation of Item 33 of the CCAP, it is the Department's responsibility to set directions and expectations for NB Power with regards to the energy efficiency programs. We found the Department did not fully exercise its oversight authority to ensure NB Power set targets and implement residential energy efficiency programs in accordance with the government objectives outlined in Item 33 of CCAP.

### Recommendation

- 2.69 We recommend the Department fully exercise its oversight authority over energy efficiency programs delivered by NB Power, through:
  - mandating NB Power with implementation of the government's strategic directions on energy efficiency; and
  - setting relevant short, medium and long-term performance expectations.

# **NB Power's Current Programs are Not Equally Accessible to All New Brunswick Residents**

NB Power did not adequately address the barriers of low- and moderate-income New Brunswickers to access residential energy efficiency programs

- **2.70** We found NB Power did not adequately address the barriers of low- and moderate-income New Brunswickers to access residential energy efficiency programs.
- 2.71 Those households whose income is higher than the LIESP threshold, as shown in Exhibit 2.10, can apply for the Total Home program. However, the Total Home program requires substantial upfront investments from the participants. These include payments for initial Home Energy Evaluation services (\$99 +HST) and for the prescribed energy efficiency upgrades before receiving money back from NB Power.
- 2.72 On average, households who participated in the Total Home program invested \$9,390 on energy efficiency upgrades, while the average incentive was \$1,290 over the past three years.
- 2.73 The Low-Income Energy Savings Program (LIESP), offers cost-free energy efficiency upgrades to low-income households. To qualify for this program, household income must be at or below the Housing Income Limit (HIL) threshold set by the Department of Social Development as per Exhibit 2.10 below.

Exhibit 2.10 – Housing Income Limits (HIL) Threshold

Area	One Bedroom	Two Bedroom	Three Bedroom
Urban	\$29,000	\$36,000	\$38,000
Rural	\$44,000	\$51,500	\$61,000

Source: NB Power – Low-Income Energy Savings Program Guidelines

NB Power's Total Home and New Construction programs are more easily accessible to those able to pay upfront.

- 2.74 We found NB Power's Total Home and New Construction programs are more easily accessible to those able to pay upfront. In other words, households whose income is higher than HIL but who do not have available capital to invest, or cannot access it, for example through a bank loan, have a financial barrier to access these energy efficiency programs. NB Power stated that it allows "do-it-yourself" energy efficiency upgrades through its programs to reduce this financial barrier.
- 2.75 This is concerning given that in New Brunswick, over one-third<sup>19</sup> of all households spend more than 6% of their income on energy (these households are considered to be in energy poverty<sup>20</sup>). Energy poverty affects a much broader population than just households with low-income. Two-thirds of the Canadian households in energy poverty have income above the low-income threshold.
- 2.76 Exhibit 2.11 shows that New Brunswick was third in Canada for the incidence of energy poverty with 37% of all households spending more than 6% of their income on energy.

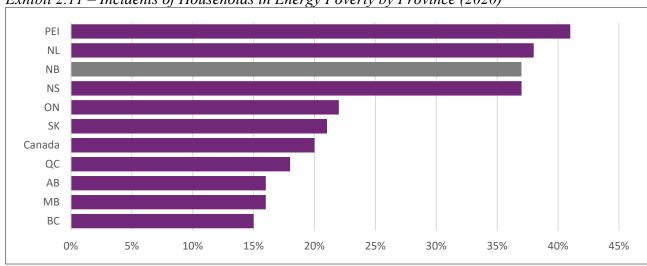


Exhibit 2.11 – Incidents of Households in Energy Poverty by Province (2020)

Source: Prepared by AGNB with information from the 2021 Provincial Energy Efficiency Scorecard. Efficiency Canada (unaudited)

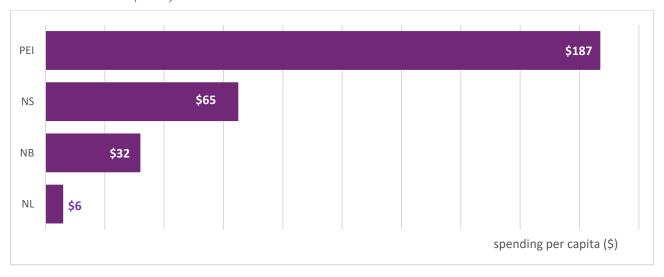
<sup>&</sup>lt;sup>19</sup>Table 20, <u>2020 Provincial Energy Efficiency Scorecard</u>. Efficiency Canada

<sup>&</sup>lt;sup>20</sup> Page 56, Ibid.

New Brunswick's program spending per household in energy poverty was six times lower than in PEI

2.77 New Brunswick has a similar rate of energy poverty to Nova Scotia's. However, New Brunswick's program spending on energy efficiency programs for households in energy poverty was twice and six times lower than in Nova Scotia and Prince Edward Island, respectively, as seen in Exhibit 2.12.

Exhibit 2.12 – Spending on Energy Efficiency Programs per Household in Energy Poverty, Atlantic Provinces (2019)



Source: Prepared by AGNB with information from the 2020 Provincial Energy Efficiency Scorecard. Efficiency Canada (unaudited)

New Brunswick is one of only two jurisdictions in Canada without financing mechanisms for energy efficiency programs

- **2.78** Currently, New Brunswick is one of only two jurisdictions in Canada that does not offer financing mechanisms for its energy efficiency programs.
- **2.79** Financing mechanisms for energy efficiency programs are a widely used and a cost-effective tool to make energy efficiency more accessible to moderate and low-income households<sup>21</sup>.

<sup>&</sup>lt;sup>21</sup>2021 Provincial Energy Efficiency Scorecard. Efficiency Canada

- **2.80** Financing mechanisms can take many forms but generally are categorized into two groups<sup>22</sup>:
  - on-bill financing, in which residents repay the cost of energy efficiency upgrades on their utility bill; and
  - property-tax financing, in which the cost is added to the resident's property tax bill.
- 2.81 NB Power told us it recognizes the value of the financing mechanisms and is open to them. However, per NB Power, its focus is on debt reduction, and it does not have additional resources to fund a financing program. NB Power did not seek third-party funding. According to NB Power, it is not currently pursuing a funding mechanism because the 2021 Federal Budget proposed \$4.4 billion over 5 years, starting in 2021-2022 to help up to 200,000 homeowners complete major home retrofits, though interest-free loans of up to \$40,000.

NB Power did not implement financing mechanisms for energy efficiency programs as per the Province's Climate Change Action Plan

2.82 We concluded NB Power did not implement action b) of Item 33 – financing mechanisms for energy efficiency programs. This leaves energy efficiency programs largely inaccessible for moderate and low-income households.

### Recommendation

- 2.83 We recommend NB Power develop and implement a plan for energy efficiency financing mechanisms and other measures to reduce financial barriers for moderate income households, including:
  - assessing the needs of moderate-income households;
  - identifying and addressing regulatory and funding barriers to financing mechanisms; and
  - designing appropriate energy efficiency programs to meet the identified needs.

<sup>&</sup>lt;sup>22</sup> Financing Residential Energy Savings: Assessing Key Features of Residential Energy Retrofit Financing Programs. M. Brownlee. Sustainable Prosperity Policy Brief, December 2013, University of Ottawa

Non-electric households had no access to residential energy efficiency programs for two years

- **2.84** We found NB Power had no funding in place for non-electric customers from the fiscal year 2016-2017 until 2018-2019. This two-year interruption occurred due to:
  - The Province shifting funding responsibility for energy efficiency to NB Power in 2015. The bridge funding was only provided to NB Power for the fiscal year 2015-2016; and
  - NB Power's interpretation of the *Electricity Act* that it should not be funding all-fuel programs through its electricity customers.

The Province shifted funding responsibility for energy efficiency to NB Power in 2015

- 2.85 The Province funded energy efficiency programs delivered by Efficiency NB with the budget varying from \$10 million to \$25 million per year, as seen in Exhibit 2.5. Upon dissolving Efficiency NB in 2015, the only program that the provincial government continued to fund is the LIESP. LIESP budget has been set at \$2 million per year since 2013.
- 2.86 According to NB Power, it did not have a third-party funding source for non-electric customers until the fiscal year 2018-2019, when it started to receive funding from the Federal Low Carbon Economy Fund.
- 2.87 As Exhibit 2.13 shows, two out of the three residential energy efficiency programs are all fuels: Total Home and LIESP. Customers whose primary energy source is natural gas, oil, or other fuel, can apply for these two programs, given that they satisfy other program criteria. The New Construction program is electric only.

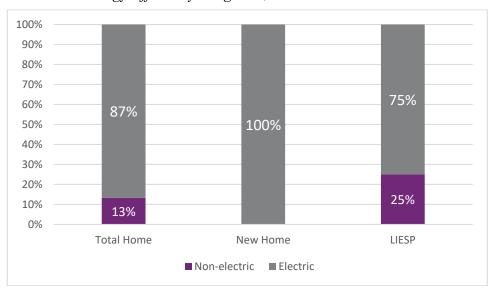


Exhibit 2.13 – Participation Rate of Non-Electric\* Customers in NB Power's Residential Energy Efficiency Programs, 2015 to 2021

Source: Prepared by AGNB with information provided by NB Power (unaudited) \*Customers whose primary heating energy source is natural gas, oil products, or propane.

2.88

The uptake of non-electric customers in the current energy efficiency programs remains low

The uptake of non-electric customers in the current energy efficiency programs remains low. We found, in NB Power's major program – Total Home, non-electric customers constituted only 13% of the total participants, while heating sources of 19% of all households in New Brunswick are non-electric. The New Construction program only allows electric customers to participate. We also noted the LIESP provided a balanced coverage for all types of the heating energy sources with 25% of its participants being non-electric.

Recommendation

- 2.89 We recommend NB Power develop and implement a plan to improve non-electric households' access to energy efficiency programs, including:
  - assessing energy efficiency needs of non-electric households;
  - identifying and addressing regulatory and funding barriers to all-fuel energy efficiency programs; and
  - reviewing and adjusting all-fuel program offerings to meet the identified needs.

### NB Power Effectively Delivers Current Residential Energy Efficiency Programs to Those Who Can Participate

- **2.90** We examined NB Power's planning, execution, monitoring, evaluation and public reporting of residential energy efficiency programs.
- 2.91 Long-term and medium-term targets for energy efficiency are included in Integrated Resource Plans, and Demand Side Management Plans, respectively. These plans are published on NB Power's website and the public can easily access them.

NB Power has detailed implementation plans for residential energy efficiency programs

- 2.92 NB Power developed detailed implementation plans for each residential energy efficiency program as part of its rate hearing process with the EUB. While these plans can be found at the hearings and decisions section of the EUB's website, they are not publicly available anywhere else. It may be difficult for the public to find the right documents if they are not familiar with EUB's hearing process.
- 2.93 We reviewed these plans and found they included key components, such as logic models, staffing requirements, delivery models, schedules and budgets as well as targets and prior year actuals.

NB Power did not publicly communicate final energy efficiency targets

2.94 The plans included proposed energy efficiency targets that were subject to changes based on the hearing outcomes. However, the plans were not updated and made publicly available to reflect the final targets following the EUB hearing.

Transparency of energysaving targets diminish as they get finalized

- 2.95 Therefore, the final targets can be different from the proposed targets in the initial implementation plans. It is very difficult for the public to know what targets NB Power is exactly aiming for. This diminishes the transparency of the targets as they get finalized. NB Power indicated that it reviews these targets quarterly to further adjust them based on its operational environment.
- 2.96 Publicly reported energy-saving targets for 2019-2020 for the residential programs were 60% higher (average of 43%, 65% and 73%) than the final targets, as seen in Exhibit 2.14.

■ Publicly reported in Demand Side Management Plans ■ Reported to EUB in implementation plan Energy-saving targets (GWh) 6.3 Difference between **publicly reported** and final targets (%) ■ NB Power final target (internal) 5.9 4.3 3.6 %59 73% 1.5 1.5 0.9 0.6 **Total Home New Construction** LIEEP

Exhibit 2.14 – Changes to Energy Saving Targets from Publicly Reported to Final, 2019-2020 (GWh)

Source: Prepared by AGNB based on information provided by NB Power (unaudited)

**2.97** We selected a sample of 37 applications from all three residential programs to test whether there are sufficient quality controls to ensure proper incentives are issued to eligible applicants.

NB Power has an adequate process for determining eligibility and calculating incentives

2.98 We obtained and reviewed the process manual for each residential program. These manuals are detailed with clear steps for NB Power staff to follow. Key controls described in these manuals are adequately designed and operated to mitigate risks related to the eligibility of applicants and the appropriateness of incentives. Based on the sample applications we examined, we found correct amounts of incentives were issued to eligible applicants who completed the prescribed energy efficiency upgrades.

NB Power does not perform quality assurance on the work of energy advisors

- 2.99 We found NB Power relied on energy evaluations performed by service organizations and did not perform specific quality assurance on their work. NB Power hires three service organizations (energy advisors) to perform initial and final Home Energy Evaluations. These evaluations are key to determining whether the home is eligible and what incentive levels are appropriate.
- **2.100** NB Power mentioned these three companies are licensed through Natural Resources Canada to perform energy evaluations. A company must go through a rigorous federal process to be licensed.
- **2.101** However, when NB Power engages a service organization to perform key processes or functions, NB Power exposes itself to additional risks related to the service organization's system, such as accuracy and security of data. Although NB Power can delegate energy evaluations to a service organization, the responsibility for the service provided to applicants of the residential energy efficiency programs cannot be delegated.

#### Recommendation

2.102 We recommend NB Power perform sufficient quality assurance over the work of service organizations involved in Home Energy Evaluation.

the LIESP application could be more flexible to alleviate the burden of applicants

**Document requirement for** 2.103 We found several LIESP applications were rejected during the eligibility assessment stage for various legitimate reasons.

- 2.104 In one case, the application was rejected because the applicant could not provide the personal income tax assessment and property assessment as required. According to NB Power staff, this was not an isolated case. Applicants' inability to provide necessary documents in this program could be related to their physical, social, and financial challenges.
- 2.105 Without the assistance provided by this program, it may not be possible for those households to access other energy efficiency benefits. Moreover, there may be alternative ways to obtain these documents through other government agencies.
- 2.106 NB Power staff told us during interviews they often offer applicants alternative options, in terms of required documents, such as income tax filed rather than income tax assessment. NB Power is aware of this issue and mentioned they are looking for ways to simplify the document requirements for this program.

#### Recommendation

2.107 We recommend NB Power develop a plan with concrete steps and timelines to ensure easy access for all applicants of the Low Income Energy Savings Program.

NB Power's evaluation budget is below the industry best practices

**2.108** NB Power has a third-party evaluation process. It spends approximately less than 2% of its total energy efficiency program budget on program evaluation. This is below the industry best practices of 3.5%<sup>23</sup>.

NB Power generally adhered to its evaluation plan

2.109 NB Power commissioned eight evaluations of its residential energy efficiency programs from 2015-2016 to 2020-2021. We found NB Power generally adhered to its evaluation plan to ensure precision in estimating energy efficiency impacts, as well as continuous improvement of programs. Evaluations were performed by an independent evaluator and included verifications of the program impacts calculated by NB Power.

<sup>&</sup>lt;sup>23</sup> NB Power evaluation, measurement and verification plan 2015-2016 to 2017-2018, DSM Plan 2016-2018

NB Power has a monitoring system for all its residential programs

- 2.110 NB Power has a monitoring system for all its residential programs. As part of the monitoring system, residential program scorecards are reported monthly to program leads, energy efficiency management and executives. NB Power also uses a scorecard system for monitoring. Monthly reviews are designed to trigger interventions to adjust programs performance when necessary.
- **2.111** NB Power reports on the energy efficiency programs to its stakeholders as follows:
  - The Department quarterly;
  - EUB (through the annual rate review) annually; and
  - LCEF and Provincial Gas Tax Fund annually.

NB Power did not comply with annual reporting principles in relation to energy efficiency programs

- **2.112** We found that NB Power did not fully comply with government's annual reporting principles when it reported on the energy efficiency programs.
- 2.113 Since the 2015-2016 annual report, NB Power has significantly reduced the number of performance indicators it reports on for the energy efficiency programs. NB Power gradually stopped reporting on the number of participants, energy savings per household, expenditures by program, and some other indicators. According to NB Power, energy savings per household and program expenditures are found in the evidence provided to the EUB as part of the General Rate Application. However, we believe this information can be more easily accessible by the public if published in NB Power's annual report.
- 2.114 The amount of information reported on all energy efficiency programs went down from four pages in the 2015-2016 Annual Report to half a page in the 2019-2020 Report.
- 2.115 The Government of New Brunswick has an established guideline for annual reports for Crown agencies. The guideline is based on nine reporting principles. Exhibit 2.15 presents the nine principles and our assessment of NB Power's compliance with them.

Exhibit 2.15 – NB Power Compliance with the GNB's Reporting Principles for Crown Corporations

Reporting Principle	Compliance	
1. Focus on a few critical aspects of performance	Yes	NB Power reported on two Key Performance Indicators (KPIs): the actual annual energy reductions (GWh) and the generation capacity reduction (MW).
2. Link short-term performance with the big picture	No	Only two reports (2015-2016 and 2017-2018) linked energy savings with a bigger goal of deferring the need for investments in new energy generation capacity in 2027. No further updates were provided.
3. Explain the influence of risk on choices and directions	Yes	
4. Explain the impact of capacity on the ability to sustain or improve results or meet expectations	Yes	Principles 3 to 5 require Crown corporations to explain the influence of risk, capacity and other factors on their decisions and ability to achieve
5. Explain other factors critical to performance (e.g., economic, social, demographic)	Yes	results. NB Power provided brief explanations in its reports.
6. Link goals and resources with strategies and initiatives	No	NB Power did not discuss how its energy efficiency programs relate to the provincial Climate Change Action Plan.
7. Provide comparative information	No	NB Power annual reports did not allow for year-over-year comparison on energy efficiency KPIs. Only the 2018-2019 report had a complete set of annual targets and actual results for the two KPIs discussed in the top row of this table.
8. Present credible information, fairly interpreted	No	NB Power did not report its final energy efficiency targets in the annual reports.
9. State the purpose for the report and the key decisions that have shaped it	Yes	NB Power stated the overall purpose for its annual report and key decisions that shaped it.

Source: Prepared by AGNB using information from NB Power Annual Reports 2015-2016 to 2019-2020.

- **2.116** We found that NB Power did not fully comply with the Government of New Brunswick guideline for annual reports for Crown agencies. Specifically, it did not comply with four reporting principles.
- 2.117 We concluded that NB Power's annual reports did not provide complete, accurate, and consistent information, that the public and other stakeholders can use to track the achievement of energy efficiency objectives and to hold NB Power accountable for it.

### Recommendation

2.118 We recommend NB Power publish in its annual report consistent performance indicators connected to short, medium and long-term energy efficiency objectives and New Brunswick Climate Change Action Plan.

### Appendix I – Audit Objectives and Criteria

The objectives and criteria for our audit of Residential Energy Efficiency Programs are presented below. The Department of Natural Resources and Energy Development and NB Power senior management reviewed and agreed with the objectives and associated criteria.

Objective 1	To determine whether the Department of Natural Resources and Energy Development provided effective oversight to ensure NB Power fulfils its energy efficiency mandate.
Criterion 1	The Department should set expectations for energy efficiency in accordance with applicable legislation and the government's strategic direction.
Criterion 2	The Department should monitor NB Power's performance and reporting on its energy efficiency programs and act, if deemed necessary, to ensure the expected results are achieved.
Objective 2	To determine whether NB Power effectively delivers the residential energy efficiency programs.
Criterion 1	NB Power should have an implementation plan for the residential energy efficiency programs.
Criterion 1 Criterion 2	
	residential energy efficiency programs.  NB Power should have adequate quality controls over the

Source of Criteria: Developed by AGNB based on:

- Relevant Acts and regulations
- Strategic plans and action plans developed by the provincial government in relation to energy efficiency
- Performance review and best practice studies conducted by leading industry institutions and academia
- NB Power's strategic and evaluation and monitoring plans
- Past audit reports (AGNB and other jurisdictions)
- NB Power's internal procedure manuals and other documents

### Appendix II – About the Audit

This independent assurance report was prepared by the Office of the Auditor General of New Brunswick on the Department of Nature Resources and Energy Development and NB Power on Residential Energy Efficiency Programs. Our responsibility was to provide objective information, advice, and assurance to assist the Legislative Assembly in its scrutiny of the Department of Natural Resources and Energy Development and NB Power on Residential Energy Efficiency practices.

All work in this audit was performed to a reasonable level of assurance in accordance with the Canadian Standard on Assurance Engagements (CSAE) 3001 – Direct Engagements set out by the Chartered Professional Accountants of Canada (CPA Canada) in the CPA Canada Handbook – Assurance.

AGNB applies Canadian Standard on Quality Control 1 and, accordingly, maintains a comprehensive system of quality control, including documented policies and procedures regarding compliance with ethical requirements, professional standards, and applicable legal and regulatory requirements.

In conducting the audit work, we have complied with the independence and other ethical requirements of the Rules of Professional Conduct of Chartered Professional Accountants of New Brunswick and the Code Professional Conduct of the Office of the Auditor General of New Brunswick. Both the Rules of Professional Conduct and the Code are founded on fundamental principles of integrity, objectivity, professional competence and due care, confidentiality, and professional behaviour.

In accordance with our regular audit process, we obtained the following from management:

- confirmation of management's responsibility for the subject under audit;
- acknowledgement of the suitability of the criteria used in the audit;
- confirmation that all known information that has been requested, or that could affect the findings or audit conclusion, has been provided; and
- confirmation that the findings in this report are factually based.

### Period covered by the audit:

The audit covered the period between April 1, 2018 and March 31, 2020. This is the period to which the audit conclusion applies. However, to gain a more complete understanding of the subject matter of the audit, we also examined certain matters that preceded the starting date of the audit.

### Date of the report:

We obtained sufficient and appropriate audit evidence on which to base our conclusion on January 25, 2022 in Fredericton, New Brunswick.

### Appendix III – Item 33 of Climate Change Action Plan

### Clean energy and efficiency programs

As 92% of emissions in New Brunswick are from energy use, there are essentially two dominant ways to reduce GHG emissions: reducing energy consumption and switching to cleaner fuels. There are initiatives, currently being implemented in leading jurisdictions, which achieve this while increasing investments in their local economies and creating jobs. Studies and experience show positive economic outcomes related to this approach.

The potential for energy efficiency in homes, businesses and transportation in New Brunswick is substantial. Leading jurisdictions are achieving efficiency gains by reducing energy waste by 1.5 per cent to 1.75 per cent per year through energy efficiency programs. This crosses all fuels and all sectors. In electricity alone, which is about 30 per cent of energy use in New Brunswick, the energy efficiency potential in electricity has been estimated by NB Power to be equivalent to more than 600 MW. A broader and more aggressive suite of energy efficiency and clean energy programs will reduce reliance on fossil fuelled electricity generation.

Energy we do not use is free of cost and emissions. Through eliminating waste of energy through efficiency measures, we can significantly reduce demand. Investments made within the province in energy efficiency are an attractive alternative to buying imported energy. The provincial government recognizes the significant untapped potential to improve New Brunswick's energy efficiency, thereby reducing GHG emissions and energy costs.

### The provincial government will:

- 33 Mandate energy efficiency delivery agents to provide energy efficiency initiatives with:
  - a) clear performance-based targets for program-delivery services, in line with potential for efficiency gains in New Brunswick and performance levels in leading jurisdictions; i.e., in the range of 1.5 per cent to 1.75 per cent of sales per year;
  - b) sustained funding, including financial incentives and financing mechanisms, to support enhanced progressive long-term programs;
  - c) expanded capacity and programs to support low-income New Brunswickers;
  - d) active promotion and recruitment of participants to enhance program uptake;
  - e) training for building contractors through partnerships with the New Brunswick Home Builders' Association and other stakeholders;
  - f) coverage of all sectors (i.e., transportation, industry, commercial, residential) and all fuels;
  - g) the scope to include distributed clean energy options such as solar, wind and bio-energy;
  - h) performance auditing and reporting periodically; and
  - i) legislative and regulatory authority to enable energy efficiency delivery agents to meet the above conditions.

Source: NB CCAP (2016)

### Appendix IV – Comparison between the Department's mandate letters to NB Power and Item 33 of Climate Change Action Plan

Item 33, actions <sup>24</sup>	The Department's direction from mandate letters to NB Power	Mandate letters that included relevant direction	Degree of alignment with the Item 33
c - expanded capacity and programs to support low- income New Brunswickers;	Reinstating and expanding home energy efficiency retrofit programs to reduce energy use and lower costs for consumers, with particular focus on working with the DSD to help lowincome New Brunswickers.	2017-2018 and 2018-2019	Included
f - coverage of all sectors (i.e., transportation, industry, commercial, residential) and all fuels;	Ensuring NB Power plays a significant role in the province's climate change action plan by promoting Energy Smart NB including initiatives such as electric vehicles, heating alternatives, commercial	for 2015-2016, 2017-2018 and 2018-2019	Partial – does not include transportation sector and all fuels.
g - the scope to include distributed clean energy options such as solar, wind and bio- energy;	and industry energy efficiency, and distributed clean energy options such as solar, wind and bio-energy to meet renewable and non- emitting targets and to reduce greenhouse gas emissions from electricity production.	Clean energy was included only in the 2018-2019 letter	Included
h - performance auditing and reporting periodically;	NB Power will set and communicate annual targets for the number of homes that will benefit from these [home energy efficiency] programs.	for 2015-2016, 2017-2018 and 2018-2019	Partial - Limited to only one KPI for the residential sector programs.

Source: AGNB

<sup>&</sup>lt;sup>24</sup> Only the actions included or partially included in the mandate letters are represented in this table. For example, actions a) and b) were never included in the mandate letters to NB Power.

# Chapter 3 Crown Agency Salary and Benefits Practices

### **Contents**

Chapter Summary	59
Key Findings and Observations Table	60
Recommendations and Responses	61
Why We Chose This Topic.	62
Information Needed to Help Read this Chapter	62
Purpose and Scope of Our Work	64
Conclusions	66
Observations and Recommendations: Inconsistent Salary and Benefits Practices	66
Findings and Recommendations: Notable Differences in Salary and Benefits Practices in Part IV	69
NB Power	71
FCNB	77
RPC	78
Observations: Salary and Benefits Practices in Health Care (Part III: Hospitals)	80
Findings and Recommendations: Salary and Benefits Practices in Central Government (Part I)	80
ONB	80
FTB (Central Government)	81
Supplementary Information: Details of Salary and Benefits Practices for Parts I, III and IV	81
Average Salary Expense per Employee	82
President/CEO Salaries	83
Annual Stipends for Chairs of Boards of Directors	85
Employee Bonuses	87
Merit Increases	89
Re-earnable Increments.	92
Inflation Adjustments	92
Retirement Allowance for Employees.	94
Retirement Benefits for Senior Executives.	94
Vacation Entitlement Benefits	96
Sick Leave Benefits.	98
Health and Wellness Spending Benefits	98
Health and Dental Insurance Benefits.	
Travel Policies.	
Appendix I. Craye Aganaige Included in this Chapter	104



### **Crown Agency Salary and Benefits Practices**

Report of the Auditor General - Volume II, Chapter 3 - 2021

### Why Is This Important?

- Salary and benefits expenses for Crown agencies we examined comprised over \$2 billion in 2019
- Salary and benefits expenses can make up to 75% of total expenses for Crown agencies
- Providing information on salary and benefits practices increases comparability, transparency and accountability amongst Crown agencies

### **Overall Conclusions**

- Salary and benefits practices for certain Crown agencies are not consistent with central government or amongst Crown agencies
- Memoranda of Understanding with some Crown agencies need to be updated to clearly define what government expects for salary and benefits practices for non-bargaining employees

### What We Found

### **Crown Agencies had Notable Differences** in Salary and Benefit Practices

- NB Power: *CEO earned \$560,000 in 2019* which was higher than deputy ministers, judges and the medical officers of the Department of Health
- NB Power: senior executives generally *earn* \$101,000 more than Deputy Ministers
- NB Power: Provides its senior executives with extra pension benefits – no other Crown agencies offer this benefit.
- ONB: *CEO earned \$291,000 in 2019* which is approximately \$100,000 higher than Deputy Ministers' salaries.
- RPC: *paid \$29,000 in bonuses to its CEO in 2019* based on performance objectives and RPC fiscal performance.
- NB Liquor: *paid \$20,000 in bonuses to its CEO in 2019* based on fiscal performance.

### Some Crown Agencies' Salary and Benefits Practices Differed Compared to Government

- Bonuses
- Merit increases (raises)
- Health and wellness spending
- Vacation entitlements
- Employer share of health and dental benefits
- Sick leave benefits

### Finance and Treasury Board (FTB)

- A government salary policy regarding merit increases is out of date
- It is important to government for Crown agencies' salary and benefits practices to remain consistent with similar staff in Crown agencies and government, where applicable

### **Key Findings and Observations Table**

**Crown Agency Salary and Benefits Practices** 

Paragraph	Key Findings and Observations
3.16	Our survey showed certain Crown agency salary and benefits practices are generally not consistent with central government or with other Crown agencies. Crown agencies in Parts I and III (Hospitals) are generally consistent with Part I government
3.17	More work is needed if salary and benefits are expected to be consistent
3.25	Salary and benefits practices at NB Power, FCNB and RPC were notably different
3.26	Government should define what it expects from Part IV Crown agencies
	Findings: NB Power
3.29	Six salary and benefits practices stood out at NB Power: Three were not consistent with other Crown agencies and three were less costly for NB Power than Part I government
3.31	Differences in salary practices exist between NB Power and Part I government for senior level positions
3.35	Differences in salary practices at NB Power might be explained because of a complex industry
3.36	NB Power salaries are below other Canadian utilities
3.38	NB Power aligns its salaries with a mix of entities in Atlantic Canada
3.39	Government has not clearly defined its salary expectations for NB Power
	Findings: FCNB
3.41	Four salary and benefits practices stood out at FCNB and were not consistent with Part I government and were the highest among Crown agencies
	Findings: RPC
3.42	Four salary and benefits practices stood out at RPC: Three were not consistent with other Crown agencies and one was less costly to RPC than other Part IV Crown agencies and Part I government
	Observations: Part III Hospitals
3.44	Part III salary and benefits were relatively consistent with Part I government
	Findings: Opportunities New Brunswick
3.47	Two salary and benefits practices stood out at ONB and were not consistent with Part I
	Findings and Recommendations: Finance and Treasury Board
3.48	A key government salary and benefits policy is out of date

### **Recommendations and Responses**

Recommendation	Department's response	Target date for implementation		
We recommend the Executive Council Office,				
3.27 in consultation with the Department of Finance and Treasury Board, update the Memoranda of Understanding with each Part IV Crown agency to clearly define what government expects for salary and benefits practices for non-bargaining employees.  We recommend the Department of Finance and Treasury	ECO will continue to collaborate with the Department of Finance and Treasury Board. MOUs will be updated to reflect this direction.  Board	2022		
3.49 revise Pay Administration policy AD-2404 Performance Pay and Re-earnable Increments to reflect current government practices.	The Department of Finance and Treasury Board will revise the Pay Administration policy AD-2404 Performance Pay and Re-earnable Increments to reflect current government practices.	By end of 2021-2022		

# **Comparing Salary and Benefits Among Crown Agencies**

### Why We Chose This Topic

Salary and benefits are significant expenses for Crown agencies

- 3.1 Salary and benefits are significant expenses for government Crown agencies. Exhibit 3.1 shows (for Crown agencies included in this Chapter) the salary and benefits expenses for 2019 were over \$2 billion for over 30,000 employees. The percentage of salary and benefits expenses compared to total expenses range up to 75% of total expenses. Even though salary and benefits are costly, they are needed for Crown agencies to fulfill their mandates and provide essential services to the people of New Brunswick.
- **3.2** Given the significance of the salary and benefits expenses, we wanted to investigate:
  - what salary and benefits practices are in place for Crown agencies;
  - if the salary and benefit practices are similar between Crown agencies and government; and
  - if the government is involved in directing these practices to make them consistent.

This Chapter allows for comparability, transparency, and accountability amongst Crown agencies 3.3 We are presenting more detailed salary and benefits information as a way for Members of the Legislative Assembly and the people of New Brunswick to compare Crown agencies. In our view, presenting this information allows for comparability, transparency, and accountability. While some of this information is already publicly available, it is not presented in one place as reported in this Chapter.

### **Information Needed to Help Read this Chapter**


**3.4** Under the *Public Service Labour Relations* Act, the Government of New Brunswick consists of four parts. Exhibit 3.1 shows what makes up these parts of government.

Exhibit 3.1 -Parts of the New Brunswick Government




### Part I - Government Departments and some Crown Agencies

- Government is the employer
- Crown agencies are expected to follow government policies



Parts of Government





- exists to a Minister of the Crown
- Crown agencies are permitted to set their own policies according to their legislation

Source: Prepared by AGNB

### Part II is not included in our work

- 3.5 All seven of the Province's school districts make up Part II of government. Since these school districts are not Crown agencies, they were not included as part of this work.
- **3.6** Crown agencies in Parts I and III receive direction regarding salary and benefits from government through the

Government's Administration Manual or other government directives.

3.7 Crown agencies in Part IV are separate, or further removed, from the other parts of government. The *Public Service Labour Relations* Act indicates for Part IV Crown agencies, government is not the employer and Crown agencies are permitted to set their own policies according to legislation. Government does provide, however, some direction to these Crown agencies through a memorandum of understanding (MOU). The *Accountability and Continuous Improvement* Act requires government to issue MOUs to Crown agencies every three years. The MOUs establish what central government expects from each Crown agency including salary and benefits.

### Other related Auditor General reports

- **3.8** During our work, we found items of interest that led us to focus on areas not specific to salary and benefits. This work is presented in other Reports of the Auditor General as follows:
  - Vestcor Significantly Limits Auditor General Access reported in our 2020 Report of the Auditor General Volume II Chapter 5 and presented to the Public Accounts Committee in February 2021; and
- Risks Exist in Government's Oversight of Crown Agencies reported in our 2021 Report of the Auditor General Volume I Chapter 4 and presented to the Public Accounts Committee in October 2021.

### **Purpose and Scope of Our Work**

### Purpose

- **3.9** The purpose of our work was to determine, for 2019:
  - if salary and benefits practices for a sample of Crown agencies from Parts I, III and IV are consistent across all parts of government and between Crown agencies in each Part; and
  - if government directs salary and benefits practices of Crown agencies to be consistent.

### Scope of work

- **3.10** To obtain the evidence to support our findings and recommendations, we:
  - surveyed 14 Crown agencies (refer to Appendix I);
  - conducted interviews with staff from the Executive Council Office (ECO), the Department of Finance and

- Treasury Board (FTB) and the Crown agencies we included in our work;
- engaged an expert to compare salaries at NB Power to Part I government and other utilities in Canada; and
- reviewed and analyzed various policies and documents provided by Crown agencies and the Province.

## How we chose our sample of Crown agencies

- **3.11** When choosing our sample of Crown agencies for our work, we considered:
  - their importance to the public;
  - the size of their operations;
  - the nature of their operations; and
  - if we believed they had their own salary and benefits policies.

### Delays in our work

- **3.12** Our work on this Chapter began in 2019. We experienced delays in reporting this information for several reasons.
  - As discussed in paragraph 3.8, we have previously prepared two separate chapters included in the Reports of the Auditor General based on this work *Vestcor Significantly Limits Auditor General Access* and *Risks Exist in Government's Oversight of Crown Agencies*.
  - Collecting and analyzing data from 14 Crown agencies is a time and resource intensive process.
  - Other time sensitive work and reporting deadlines became a priority, such as the public accounts audit of the Province of New Brunswick.

While the information we present in this Chapter is from 2019, in our view, much of this information remains similar or unchanged. Also, in our view, the information is still valuable and relevant for Members of the Legislative Assembly and the people of New Brunswick.

### Out of scope – 2021 wage negotiations

- **3.13** As our work was conducted for the fiscal 2019 year, the salary contract negotiations which occurred in Fall 2021 are not included as part of this work.
- **3.14** The information we present includes responses to our survey questions, interviews with staff at Crown agencies and review of supporting policies provided to us. We have not audited the salary and benefits information provided to us by Crown agencies.
- **3.15** The Chief Executive Officer along with the directors of human resources and finance of each Crown agency

(where applicable) confirmed the completeness and accuracy of all information provided to us.

### **Conclusions**

Crown agency salary and benefits practices for Part IV are generally not consistent with Part I government or with other Part IV Crown agencies

Parts I and III are generally consistent with Part I government

More work is needed if salary and benefits are expected to be consistent

- **3.16** We conclude salary and benefits practices for Crown agencies we surveyed in:
  - Part IV are *generally not consistent* with Part I government or with the other Part IV Crown agencies, however, legally government is not the employer and Part IV Crown agencies are free to set their own salary and benefit practices; and
  - Parts I and III are *generally consistent* with Part I government.
- **3.17** We also conclude more work is needed by central government if government expects Crown agencies' salary and benefits practices to remain consistent where possible across Part I and Part IV.
- **3.18** In this Chapter, we have made one recommendation to Executive Council Office and one recommendation to the Department of Finance and Treasury Board to improve consistency of salary and benefits practices.

### **Observations and Recommendations: Inconsistent Salary and Benefits Practices**

Many salary and benefits practices of Part IV Crown agencies are not consistent with Part I government or with other Part IV Crown agencies

- 3.19 Exhibit 3.2 summarizes salary and benefits practices of the Crown agencies we surveyed and if those practices were consistent with Part I government for 2019. As shown in Exhibit 3.2, many of these practices in Part IV Crown agencies are not consistent with Part I government or with other Part IV Crown agencies. Detailed information for these salary and benefits practices can be found starting in paragraph 3.50.
- **3.20** We have included some travel policy information in Exhibit 3.2. Although travel policies are not usually considered salary or benefits for employees, a travel policy may be perceived as an employee benefit if it provides allowances in excess of actual travel costs. We compared travel policies for our sample of Crown agencies to the Part I travel policy.

Exhibit 3.2 - Summary of Salary and Benefits Practices in 2019

	Part I				Par	t III	Part IV								
	ONB	KLC	RDC	SNB	Horizon	Vitalité	CCNB	NBCC	FCNB	RPC	NB Power	NB Liquor	CNB	WSNB	Total
Salary Information															_
Number of Regular Employees	161	23	28	2,031	8,021	6,383	682	803	84	140	2,428	443	194	467	21,888
Number of Casual Employees	2	101	0	441	6,068	833	151	169	4	24	209	231	142	33	8,408
Total Salary & Benefit Expense (\$ millions rounded)	12	3	3	135	895	433	48	61	9	11	337	35	10	45	\$2,037
Total Expense (\$ millions rounded)	49	5	121	271	1,230	708	68	82	12	17	1,867	261	31	144	\$4,866
% of Salary & Benefits to Total Expenses (based on actual, unrounded, figures)	25%	67%	2%	50%	73%	61%	71%	75%	71%	65%	18%	13%	31%	31%	42%
Average Employee Salary (\$ thousands)	73	*	82	47	64	53	57	50	79	50	89	39	*	66	
<b>Salary Practices</b>															Paragraph
President/CEO Salary	<b>V</b>				_	_					<b>V</b>	<b>V</b>		<b>~</b>	3.55
Provides Annual Stipend – Chairs of Board	Y	N	N	Y	Y	Y	Y	Y	Y	N	Y	Y	Y	Y	3.60
Bonuses	$\otimes$	8	$\otimes$	8	$\otimes$	8	$\otimes$	8	8	<b>V</b>	<b>V</b>	<b>V</b>	<b>V</b>	8	3.66
Merit Increases	<b>V</b>	<b>V</b>						<b>V</b>		<b>V</b>	<b>V</b>	<b>V</b>	<b>V</b>	<b>V</b>	3.72
Re-earnable Increments	$\otimes$	<b>V</b>	$\otimes$	8	$\otimes$	8	$\otimes$	8	**	<b>V</b>	8	8	8	8	3.77
Inflation Adjustments (pay scales)										_	_	_	*	<b>A</b>	3.79
Non-Bargaining Employees Accumulate Retirement Allowance	8	8	8	8	8	8	8	8	8	<b>V</b>	8	8	8	8	3.81
Retirement Benefit Supplement – Senior Executives	8	8	$\otimes$	8	8	8	$\otimes$	8	8	8	<b>V</b>	8	8	8	3.85

Exhibit 3.2 - Summary of Salary and Benefits Practices in 2019 (continuted)

		Pa	rt I		Par	t III		Part IV							
	ONB	KLC	RDC	SNB	Horizon	Vitalité	CCNB	NBCC	FCNB	RPC	NB Power	NB Liquor	CNB	WSNB	
<b>Benefit Practices</b>															Paragraph
Vacation Entitlements					<b>V</b>	<b>V</b>			_		_	_	_	_	3.89
Sick Leave Benefits												<b>V</b>	<b>V</b>		3.91
Sick Leave Payout	8	8	8	8	$\otimes$	8	8	8	_	8	8	8	8	8	3.94
Health/Wellness Spending	$\otimes$	8	8	8	8	8	<b>V</b>	<b>V</b>	_	<b>V</b>	8	<b>V</b>	<b>V</b>	8	3.95
Follows GNB Health & Dental Benefits Policy	Y	Y	Y	Y	Y	Y	Y	Y	Y	N	N	N	N	N	3.98
Health & Dental Benefits Policy – Total Cost										<b>V</b>	<b>A</b>	<b>V</b>	<b>V</b>	<b>V</b>	3.103
Health & Dental Benefits % paid by employer									<b>V</b>	_	_	<b>V</b>	<b>V</b>	<b>V</b>	3.105
Travel Policies				_											
Follows GNB Policy	Y	Y	Y	Y	Y	Y	N	N	N	N	N	N	N	Y	3.106
Daily meal rate									_	_					3.106
Mileage rate									_						3.106

Source: Prepared by AGNB from Crown agency survey responses (unaudited)

- Entity salary and benefits practices are consistent with Part I salary and benefits practices (if the salary and benefit practice is offered by both Part I and the Crown agency)
- Entity salary or benefit practice is less favourable to the employee than the comparable Part I salary or benefit practice and, as a result, is less costly for the Crown agency. Refer to relevant paragraph number for further details
- Entity salary or benefit practice is more favourable to the employee than the comparable Part I salary or benefit practice and, as a result, is more costly for the Crown agency. Refer to relevant paragraph number for further details.
- $\otimes$  Salary and benefits practice is not offered by the entity
- \* KLC and CNB are excluded for this attribute as KLC operates on a seasonal basis and CNB began operating in fiscal 2019.
- \*\* Once per year, eligible FCNB employees receive a pay adjustment. This pay adjustment is all encompassing to include reearnable increments, merit increases and inflation. This practice differs from other Crown agencies we surveyed and Part I, but in aggregate results in less favourable employee annual increases when compared with Part I.

### Findings and Recommendations: Notable Differences in Salary and Benefits Practices in Part IV

3.21 As shown in Exhibit 3.3, many of the salary and benefits practices in Part IV Crown agencies had notable differences from Part I. Some of these differences include bonuses, vacation, merit increases and health and wellness spending accounts.

Differences in Part IV Crown agency salary and benefit practices may be explained due to the nature of the Crown agencies

- 3.22 These differences may be explained due to the nature of Part IV Crown agencies. As mentioned in paragraph 3.7, government is not the employer of Part IV Crown agencies and they can set their own salary and benefits practices. Generally, Part IV Crown agencies operate in unique industries and their employees have unique skillsets different from Part I government, such as nuclear expertise, financial security expertise, scientific research skills, and marketing and sales skills.
- 3.23 We were informed, in the past, all Part IV agencies operated without government funding. For example, NB Power, FCNB, RPC and WSNB operate without specific funding from government. This is no longer the case, however, as the two Part IV community colleges both receive significant funding from the government. We note that the salary and benefit practices of the community colleges more closely align to Part I, than the other Part IV Crown Agencies.
- **3.24** Given the uniqueness of the Part IV Crown agencies, we separated the most common differences we found between Part IV and Part I government. Exhibit 3.3 shows these differences.

Exhibit 3.3 - Part IV Salary and Benefits Practices that Differ from Part I

Bonuses	Four of the eight Part IV Crown agencies provide bonuses to employees (CNB, NB Liquor, NB Power and RPC). Bonuses are not offered to Part I employees. Refer to paragraph 3.66 for further details regarding these bonuses.
Vacation	Five of the eight Part IV Crown agencies offer employees up to a maximum of 30 days of vacation. The exceptions being NBCC, CCNB and RPC. These three entities offer employees a maximum of 25 days of vacation which is the same as Part I employees. Refer to paragraph 3.89 for further details.
Merit Increases	Six of the eight Part IV Crown agencies provide their employees with merit increases (raises) above 2% for exceptional performance as of 2019. Since 2013, Part I government has frozen merit increases to a maximum of 2% for exceptional performance. Refer to paragraph 3.72 for further details.
Health and Wellness Spending Benefits	Six of the eight Part IV Crown Agencies provide some form of Health and Wellness spending for employees. The exceptions are NB Power and WSNB. CCNB provides \$1,000 to its CEO for health and wellness spending but not to any other employees. Part I government does not provide health and wellness spending to employees. Refer to paragraph 3.95 for further details.

Source: Prepared by AGNB using information provided by Crown agencies (unaudited)

Salary and benefits practices at NB Power, FCNB and RPC were notably different

3.25 We compared the salary and benefit practices between the Part IV Crown agencies. We found the salary and benefits practices of three Part IV Crown agencies stood out when compared to the other Part IV Crown agencies: NB Power, FCNB and RPC. As a result, we reviewed the MOU provided to these Crown agencies to determine if government directed specific salary and benefit practices to these Crown agencies.

Government should define what it expects from Part IV Crown agencies

**3.26** We found memoranda of understanding (MOU) generally require salary and benefits practices be consistent with Part I. For example, one MOU states salary and benefits practices "...remain consistent with similar staff in Part I and Part IV..." for non-bargaining employees. We found, however, the word "consistent" is

not clearly defined in the MOU. As a result, this could lead each Part IV Crown agency to interpret this directive differently. A lack of clear expectations from government increases the risk of government intentions not being carried out. In our view, government should clearly define what it expects of Part IV Crown agencies with regards to non-bargaining salary and benefits practices.

#### Recommendation

- 3.27 We recommend the Executive Council Office, in consultation with the Department of Finance and Treasury Board, update the Memoranda of Understanding with each Part IV Crown agency to clearly define what government expects for salary and benefits practices for non-bargaining employees.
- **3.28** In the paragraphs that follow, we describe some of the notable differences we observed when comparing salary and benefits practices of NB Power, FCNB and RPC to the other Part IV Crown agencies and Part I government.

### **NB Power**

Six salary and benefits practices stood out at NB Power: Three were not consistent with other Crown agencies and three were less costly for NB Power than Part I government

3.29 We found three salary and benefits practices offered by NB Power exceeded the salary and benefits practices provided to most Part IV Crown agencies and Part I government, with all three of them being the highest offered by Crown agencies. We also found three salary and benefit practices were less costly for NB Power than Part I government. Exhibit 3.4 shows the salary and benefits practices which stood out at NB Power.

Exhibit 3.4 - Salary and Benefits Practices at NB Power which Stood Out

Employee Salary*	NB Power <i>pays the highest average salary per employee among Crown agencies surveyed</i> , approximately \$89,000 per year. Given the technical nature of the industry and that approximately 90% of NB Power's 2,600 employees are unionized, many salary and benefit practices at NB Power are driven by collective bargaining agreements which are approved by the Lieutenant-Governor In Council.
President/CEO Salary*	NB Power pays the highest President/CEO salary among Crown agencies. In 2019, NB Power paid its CEO approximately \$560,000.
Executive Retirement Supplement*	NB Power is the only Crown agency we surveyed to <i>offer an executive retirement supplement to its senior executives</i> . While a retirement supplement is offered to only Deputy Ministers of each department in Part I, the NB Power supplement is offered to Vice-Presidents and above. We provide additional comments in paragraph 3.95.
Health and Dental Insurance**	NB Power <i>pays 60% of the cost of premiums for all health and dental insurance benefits</i> , while Part I pays between 50% and 75% depending on the health and dental insurance benefit. Refer to Exhibit 3.23 for further details.
Inflation**	NB Power has cumulatively <i>increased its pay scales (for non-bargaining employees) for inflation (cost of living) 0.5% less</i> than Part I has since 2015.
Travel**	Two of NB Power's travel allowances (daily meals and mileage) are marginally less generous than Part I government.

<sup>\*</sup> Salary and benefits are among the highest offered by Crown agencies

Source: Prepared by AGNB using information provided by NB Power

# We engaged an expert as part of our work

3.30 As a result of the average salary and President/CEO salary differences we noted in Exhibit 3.4, we engaged an expert to review NB Power's salary practices and to compare them to Part I and other utilities in Canada. We were able to compare these entities because they use the same methodology to evaluate and assign salaries to jobs. Under this methodology, a numerical value is assigned to each job based on items such as the amount of effort, technical knowledge and level of responsibility required. Salaries are then determined based on the numerical value of the job and what the market will pay for that job. This

<sup>\*\*</sup> Salary or benefit practice is less favourable to the employee than the comparable Part I salary or benefit practice and, as a result, is less costly for NB Power

Differences in salary practices exist between NB Power and Part I government for senior level positions

methodology is recognized internationally as an industry standard as part of managing pay practices.

- 3.31 We found differences in salary practices between NB Power and Part I government. These differences mainly occur for non-bargaining employees at senior level positions. Exhibit 3.5 shows that starting at an annual salary of approximately \$100,000, NB Power salaries increase at a faster rate than Part I government.
- **3.32** Exhibit 3.5 also shows senior executives, in 2019, at NB Power are paid, on average, approximately \$101,000 (56%) more than Part I government employees who are part of the Deputy Minister pay plan. NB Power senior executives (excluding the CEO) can earn a maximum annual salary of up to approximately \$292,000, whereas Deputy Ministers in Part I government can earn a maximum annual salary of up to approximately \$191,000. In our view, comparing Deputy Ministers to NB Power senior executives is reasonable as they are the senior officials at each entity and have similar organizational accountability and responsibility. See paragraph 3.55 for information on the salary of NB Power's CEO. As mentioned in paragraph 3.56, six senior executives are earning more than the maximum limit for their positions as approved by the Board of Directors.
- **3.33** Exhibit 3.5 also shows executive and senior management level-type jobs (e.g. Executive Directors) at NB Power are paid, on average, more than Part I government employees with similar levels of responsibility.

NB Power Positions Over \$100,000 Compared to Similar Positions Part I Government -- Part I Government **NB Power** 310,000 290,000 270,000 Base Salary (\$ dollars) At \$100,000 salaries start 250,000 \$101,000 to diverge and increase 230,000 faster at NB Power 210,000 190,000 170,000 150,000 130,000 110,000 90,000 **NB Power Senior** Professional Level Positions Management, Executives and Senior Executives/ Part I Deputy Ministers and Senior Executives

Exhibit 3.5 - NB Power Positions Over \$100,000 Compared to Similar Positions in Part I Government

Source: Prepared by AGNB with information from NB Power and Central Government

**3.34** Exhibit 3.6 shows professional and management level-type jobs (i.e. below an Executive Director level) at NB Power and Part I government earn similar salaries for similarly valued jobs. These salaries are in the range of \$55,000 to \$100,000 and increase at approximately the same rate as responsibilities and experience increase. In some instances, Part I employees are paid more than NB Power and vice-versa.

Exhibit 3.6 - NB Power Positions Under \$100,000 Compared to Similar Positions in Part I Government

Source: Prepared by AGNB with information from NB Power and Central Government

Differences in salary practices at NB Power might be explained because of a complex industry

NB Power salaries are below other Canadian utilities

- 3.35 The differences that exist between NB Power and Part I government for annual salaries over \$100,000 may be explained because NB Power operates in the unique and complex Canadian utilities industry which often requires highly specialized roles or rare talent. As a result, attracting and retaining qualified employees may be very difficult if using Part I salaries and benefits as guidance.
- 3.36 We also found annual salaries for NB Power employees fall below salaries offered by other Canadian utilities. Exhibit 3.7 shows the difference between NB Power salaries and other Canadian utilities for professional, management, executive and senior executive positions. In our view, it is not unexpected that NB Power's salaries are lower compared to other utilities in provinces such as Ontario, Quebec and British Columbia.

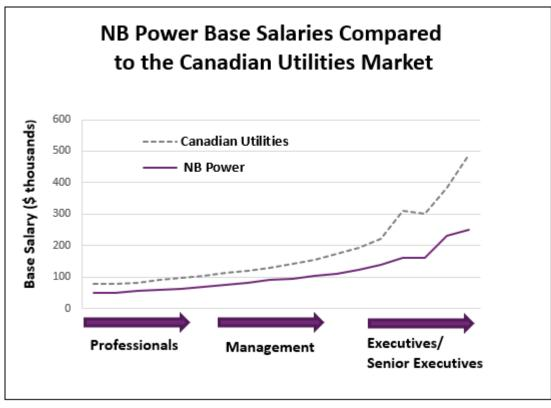


Exhibit 3.7 - NB Power Base Salaries Compared to the Canadian Utilities Market

Source: Prepared by AGNB with information from NB Power and our expert's market database

- 3.37 Given NB Power does not align its salaries with neither Part I nor other Canadian utilities, we wanted to determine how NB Power determines its salaries and if it aligns to some other comparator such as other utilities or public entities.
- NB Power aligns its salaries with a mix of entities in Atlantic Canada
- 3.38 We compared NB Power's salaries to those in five different "market cuts" consisting of utilities and Crown agencies across New Brunswick, Atlantic Canada and Canada. We found, NB Power currently aligns its salaries with a market cut made up of a mix of public sector entities and private sector companies in Atlantic Canada. We also found NB Power assigns salaries at the midpoint (50<sup>th</sup> percentile) of possible salary ranges in this market cut.

Government has not clearly defined its salary expectations for NB Power

- 3.39 From our work, we found a different Atlantic Canadian market cut exists which government may believe is more suitable for NB Power to align its salaries. This market cut is more heavily weighted toward the broader public sector and would result in more conservative salary figures for NB Power. Given government has not clearly defined its salary expectations, we are unable to determine which market cut NB Power should use in order to meet government's expectations.
- 3.40 In our view, implementing the recommendation we make in paragraph 3.27 will address any uncertainties regarding what government expects for NB Power's salaries. Government should define what "consistent" means in NB Power's MOU to ensure NB Power aligns its salaries with the most appropriate market cut.

### **FCNB**

Four salary and benefits practices stood out at FCNB and were not consistent with Part I government and were the highest among Crown agencies

**3.41** We found four salary and benefits practices offered by FCNB exceeded the salary and benefits practices provided to Part I government, with all four of them being among the highest offered by Crown agencies. Exhibit 3.8 shows the salary and benefits practices which stood out at FCNB.

Exhibit 3.8 - Salary and Benefits Practices at FCNB which Stood Out

Stipend for Chair of Board of Directors*	FCNB offers the Chair of the Board of Directors the highest annual stipend at \$137,000. We were informed this was necessary to attract an appropriate candidate for the position. We were also informed this position has more duties than a typical Board Chair and is a hybrid of an executive position and a Board Chair.		
Sick Leave Payout* (Retirement Benefit)	FCNB pays employees up to 20% of their sick days on retirement, up to a maximum of 48 days (retirement benefit). No other Crown agencies offer this benefit.		
Health and Dental Insurance*	FCNB pays 100% of health and dental insurance benefits. Unlike most other Crown agencies where costs are shared between employer and employees, employees of FCNB do not pay to receive this benefit.		
Travel*	Two of FCNB's travel allowances (daily meals and mileage) are marginally more generous than Part I government and other Crown agencies.		

<sup>\*</sup> Salary and benefits are among the highest offered by Crown agencies

Source: Prepared by AGNB using information provided by FCNB

### **RPC**

Four salary and benefits practices stood out at RPC: Three were not consistent with other Crown agencies and one was less costly to RPC than other Part IV Crown agencies and Part I government

3.42 We found three salary and benefits practices offered by RPC exceeded the salary and benefits practices provided to most Part IV Crown agencies and Part I government, with three of them being among the highest offered by Crown agencies. We also found one salary and benefit practice was less costly to RPC than other Part IV Crown agencies and Part I government. Exhibit 3.9 shows the salary and benefits practices which stood out at RPC.

Exhibit 3.9 - Salary and Benefits Practices at RPC which Stood Out

Re-earnable Increments*	RPC <i>allows employees to earn re-earnable increments</i> . This practice which allows employees who have reached the top of their pay scale to earn temporary pay step increases, was discontinued in Part I in 2011. RPC indicates it uses this approach to recognize exceptional performance while avoiding promoting employees to the next job classification/pay band.			
Retirement Allowance Credits*	RPC allows some non-bargaining employees to earn retirement allowance credits. A retirement allowance provides employees with a lump sum payment when they retire. The Province discontinued the practice of non-bargaining employees earning retirement allowance credits eight years ago in 2013. RPC, however, still allows employees hired before 2011 to accumulate retirement allowance credits. RPC did not offer a pay out to eligible employees of their accumulated retirement allowance, to avoid 100% payout scenarios.			
Inflation Increases*	RPC <i>increased its non-bargaining pay scales for inflation</i> (cost of living) 1.8% more than Part I has in total since 2015. RPC stated, "RPC references published COLA [cost of living allowance] rates for New Brunswick."			
Health and Dental Insurance**	RPC pays 50% of the cost of premiums for all health and dental insurance benefits, while Part I government pays between 50% and 75% of these insurance benefits.			

<sup>\*</sup> Salary and benefits are among the highest offered by Crown agencies

Source: Prepared by AGNB using information provided by RPC

# RPC operates without government funding

3.43 RPC informed us it operates "...without operational funding nor regulatory protection...these factors influence many of our organization's policies and practices...". We were also informed RPC became a Part IV Crown agency effective in 2017 and, at the time of our work, RPC was still in the process of transitioning some of their salary and benefit policies. Prior to 2017, RPC was not part of government or a Crown agency.

<sup>\*\*</sup> Salary or benefit practice is less favourable to the employee than the comparable Part I salary or benefit practice and, as a result, is less costly for RPC

### **Observations:**

### Salary and Benefits Practices in Health Care (Part III: Hospitals)

Part III salary and benefits were relatively consistent with Part I government

- **3.44** As shown in Exhibit 3.2, many of the salary and benefits practices for the two Regional Health Authorities (RHAs) in Part III were relatively consistent with Part I.
- **3.45** Central government does not provide the two RHAs with a memorandum of understanding. Similar to Part I, government directs and approves the salary and benefit practices for the two RHAs. Even though approved by government, some practices, such as vacation, differ from Part I.

### Findings and Recommendations: Salary and Benefits Practices in Central Government (Part I)

**3.46** As shown in Exhibit 3.2, many of the salary and benefits practices for Crown agencies in Part I were relatively consistent with government policy. We found, however, one Part I Crown agency stood out and we also found one area where government could improve salary and benefits practices.

### **ONB**

Two salary and benefits practices stood out at ONB and were not consistent with Part I

3.47 We found two salary and benefits practices offered by ONB exceeded the salary and benefits practices provided by most Part I Crown agencies and Part I government. Exhibit 3.10 shows the salary and benefits practices which stood out at ONB.

Exhibit 3.10 - Salary and Benefits Practices at ONB which Stood Out

President/CEO Salary	ONB paid the highest President/CEO salary among Part I Crown agencies. In 2019, ONB paid its CEO approximately \$291,000 which is approximately \$100,000 higher than Deputy Ministers' salaries. We were informed ONB now has a new CEO with a lower salary which aligns with salaries for Deputy Ministers.	
Merit Increases	ONB <i>awarded merit increases (raises)</i> to employees with exceptional performance of up to 4% which exceeds the Part I government limit of 2%. We were informed this practice was discontinued in fiscal 2021.	

Source: Prepared by AGNB using information provided by ONB

### **Finance and Treasury Board (Central Government)**

A key government salary and benefits policy is out of date

- **3.48** As part of our work, we found two instances where a key government policy was not updated to reflect changes to the policy. *Policy AD-2404 Performance Pay and Re-earnable Increments* was not updated to reflect the changes in the following memos to employees.
  - In a 2011 memo to employees in Parts I, II and III of the public service, central government no longer permitted re-earnable increments to be awarded to employees who are at the top of their pay band.
  - In a memo to "Management and non-union employees in Parts I, II and III" in January 2013 central government limited annual merit increases (raises) up to 2%<sup>1</sup>, even for exceptional employee performance.

Not updating this policy has resulted in inconsistent salary practices among Crown agencies. For example, one Part I Crown agency (KLC) awarded a re-earnable increment to one employee and another Part I Crown agency (ONB) awarded merit increases of more than 2% for employees with exceptional performance.

### Recommendation

3.49 We recommend the Department of Finance and Treasury Board revise *Pay Administration policy AD-2404 Performance Pay and Re-earnable Increments* to reflect current government practices.

# **Supplementary Information: Details of Salary and Benefits Practices for Parts I, III and IV**

**3.50** In the following paragraphs, we present detailed supplementary information to support the summary presented in Exhibit 3.2. In this section, we present the results of our surveys for information purposes. Any findings and recommendations have been previously presented in this Chapter.

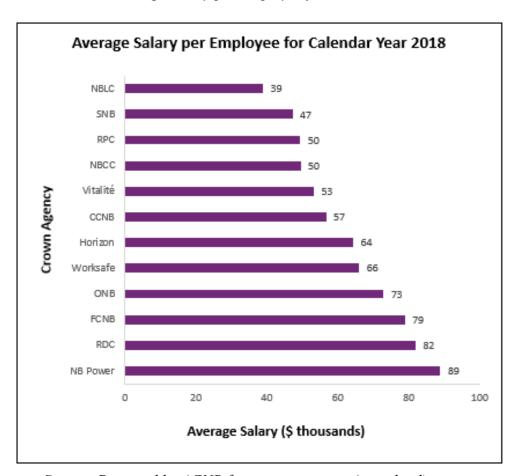
<sup>&</sup>lt;sup>1</sup> Memo dated January 15, 2013 from the Department of Human Resources to Management and non-union employees in Parts I, II and III.

### Average Salary Expense per Employee

Survey results

- **3.51** For each Crown agency surveyed, we observed the following regarding the average salary per employee for the 2018 calendar year. This data includes both full time and casual employees.
  - NB Power's average salary of \$89,000 was the highest of the Crown agencies we surveyed.
  - RDC's and FCNB's average salaries were the next highest at approximately \$82,000 and \$79,000 respectively per employee.
- **3.52** Exhibit 3.11 shows the average salary per employee for the 2018 calendar year for the Crown agencies we surveyed.

Exhibit 3.11 - Average Salary per Employee for the Calendar Year 2018



Source: Prepared by AGNB from entity surveys (unaudited)

Crown agencies provided us with total salary expenses

3.53 To prepare the information in Exhibit 3.11, we asked Crown agencies to provide their total salary expense for calendar 2018. This does not include items such as overtime or other employee benefits. We also asked Crown agencies to provide their total number of employees.

Cannabis NB and Kings Landing are excluded from Exhibit 3.11 **3.54** We have excluded Cannabis NB and Kings Landing from Exhibit 3.11 because Cannabis NB began operating in fiscal 2019 and Kings Landing operates on a seasonal basis.

### **President/CEO Salaries**

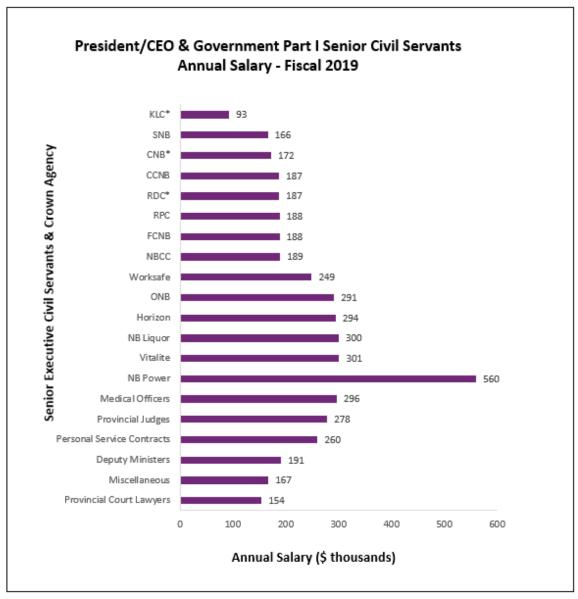
### Survey results

- **3.55** For each Crown agency surveyed, we observed the following regarding the salary of the President/CEO for fiscal 2019.
  - The CEO of NB Power earned \$560,000. This was higher than senior civil servants such as deputy ministers, judges and the medical officers of the Department of Health.
  - ONB paid its CEO approximately \$291,000 which is approximately \$100,000 higher than Deputy Ministers' salaries. We were informed ONB now has a new CEO with a lower salary which aligns with salaries for Deputy Ministers.
  - The President/CEO of five Crown agencies each earned approximately \$190,000 per year.
  - The President/CEO of five Crown agencies each earned between approximately \$250,000 and \$300,000 per year which is generally more than the Part I Deputy Minister salary of \$191,000.

13 other NB Power senior executives earned more than \$150,000

- 3.56 We noted from NB Power's survey response, in addition to the President/CEO, it has 13 other senior executives earning salaries in the ranges of \$148,000 to \$309,000 per year. Six of these senior executives are earning more than the maximum salary limit for their position. For example, the Chief Financial Officer earns \$17,000 more than the \$292,000 maximum limit. We were informed these instances are all approved by the Board of Directors.
- **3.57** Exhibit 3.12 shows the annual salary for the President/CEO in fiscal 2019 for the Crown agencies we surveyed, as well as the annual salary for senior civil servants in Part I government.

Exhibit 3.12 - President/CEO & Government Part I Senior Civil Servant Actual Highest Annual Salary for Fiscal 2019



<sup>\*</sup> Upper range of CEO salary. Partial salary was provided for CEO so upper range is used for comparative purposes

Source: Prepared by AGNB from entity surveys (unaudited)

Observation – The President/CEO of NB Power is the highest paid **3.58** Exhibit 3.12 shows, for 2019, the President/CEO of NB Power is the highest paid among the Presidents/CEOs of the other Crown agencies and senior civil servants in Part I government.

Senior executives may require high salaries given the nature of their work **3.59** To obtain competent and qualified individuals, high salaries may be required. Senior executives include, for example, the President and CEO, vice presidents, other chief executive officers and Deputy Ministers.

### **Annual Stipends for Chairs of Boards of Directors**

### Annual stipend defined

**3.60** An annual stipend is an amount of money paid annually in return for the Chair's service to the Board.

### Survey results

- **3.61** For each Crown agency surveyed, we observed the following regarding the annual stipend paid to Chairs of Boards of Directors in fiscal 2019.
  - The annual stipend for the Chair of FCNB was \$137,000 which was well above the amounts paid to the other Chairs of Boards of Directors.
  - We found no consistency among the remaining Crown agencies surveyed as annual stipends ranged from \$8,000 to \$38,000.
  - Three Crown agencies do not offer an annual stipend to the Chairs KLC, RDC and RPC.
  - The Chairs for both Regional Health Authorities received \$30,000.
  - The Chair of NBCC received \$8,000, while the Chair for CCNB received \$10,000 which are the lowest annual stipends for the Crown agencies surveyed.
  - Two Part I Crown agency Chairs (SNB and ONB) received \$20,000.
  - The Chairs for NB Liquor and Cannabis NB were the lowest paid of Part IV Chairs, each receiving \$15,000.
- **3.62** Exhibit 3.13 shows the annual stipend each Crown agency provides to the Chair of its Board of Directors.



Exhibit 3.13 - Annual Stipend Provided to Chairs of Boards of Directors

Source: Prepared by AGNB from entity surveys (unaudited)

FCNB – High stipend was needed to attract a suitable candidate

3.63 FCNB stated, chair "compensation was determined based on the responsibilities assumed and the amount required to attract a candidate with the necessary qualifications in business integration and financial and consumer regulatory matters."

FCNB Chair held two positions

3.64 We were also informed this Board Chair position has more duties than a typical Board Chair and is a hybrid of an executive position and a Board Chair. FCNB also indicated its Chair has recently taken on additional responsibilities acting as the Chair of New Brunswick Credit Union Deposit Insurance Corporation without any additional compensation.

FCNB to review governance structure to determine best approach for the future

3.65 FCNB also stated, it "... will be undertaking a comprehensive governance review beginning this year to determine, among other things, whether the model of governance adopted remains the best approach. To date,

<sup>\*</sup> FCNB Chair has a hybrid role as the Board Chair and an executive position, so a higher stipend is provided to compensate for this dual role.

FCNB is comfortable that it has been well served by the increased participation of the Chair."

### **Employee Bonuses**

### Bonuses defined

**3.66** Bonuses are paid to employees on top of their regular salary and are typically based on performance.

### Survey results – NB Power

3.67 NB Power does not offer bonuses to non-bargaining employees, including senior executives. NB Power does *pay bonuses to its bargaining employees* as part of their collective agreements. The collective agreements are approved by the Lieutenant-Governor In Council and have criteria which are required to be met before bonuses can paid. In 2019, NB Power paid approximately \$983,000 in bonuses to bargaining employees, the largest of which was \$5,400. Even though this was the largest total among Crown Agencies that paid bonuses, NB Power was the only one of these Crown agencies that did not pay bonuses to non-bargaining employees.

### Survey results – RPC

**3.68** In 2019, RPC paid \$309,000 in bonuses to its employees. We were informed:

"[RPC] offers bonuses to employees not eligible for overtime payments. [The bonus structure] is pay at risk based on performance objectives and RPC fiscal performance" and "2019 saw unprecedented 25% growth in revenue and strong net income."

### Survey results

- **3.69** For each Crown agency surveyed, we observed the following regarding bonuses paid to employees in fiscal 2019.
  - Total bonuses paid for fiscal 2019 by all Crown agencies surveyed were \$1.9 million.
  - The CEO of NB Power does not receive a bonus, while the CEOs of NB Liquor and RPC earned bonuses in the range of \$20,000 to \$29,000.
  - Four Part IV Crown agencies paid bonuses to employees.
  - Part I Crown agencies did not pay bonuses to employees.
- **3.70** Exhibits 3.14 and 3.15 show the Crown agencies we surveyed provide bonuses to bargaining and nonbargaining employees.

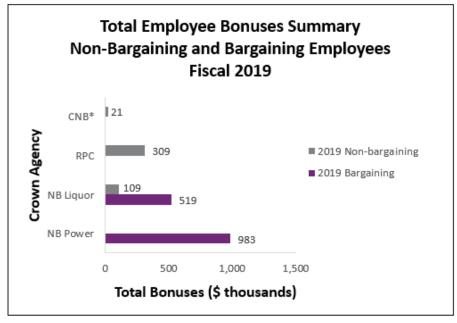


Exhibit 3.14 - Employee Bonus Summary

Source: Prepared by AGNB from entity surveys (unaudited)

Exhibit 3.15 - Employee Bonus Summary by Crown Agency for Fiscal 2019

Employee Bonuses Paid by Crown Agencies for Fiscal 2019 (\$ rounded)					
Crown Agency	Bargaining Employees	Non- bargaining Employees	Total Bonuses Paid	Number of Employees	Largest Bonus Paid (Employee Position)
CNB*	-	21,000	21,000	4	11,000 (Director of Business Development)
RPC	-	309,000	309,000	46	29,000 (CEO)
NB Liquor	519,000	109,000	628,000	567**	20,000 (CEO)
NB Power	983,000	-	983,000	816	5,400 (Nuclear Supervisor)
Total	\$1,502,000	\$439,000	\$1,941,000	1,433	

<sup>\*</sup> Bonuses paid by CNB were to employees who were extensively involved in the start-up of CNB in 2019

Source: Prepared by AGNB from entity surveys (unaudited)

<sup>\*</sup> Bonuses paid by CNB were to employees who were extensively involved in the start-up of CNB in 2019

<sup>\*\*</sup> In 2019, NB Liquor paid bonuses to 525 bargaining and 42 non-bargaining employees.

# Part III may offer bonuses to recruit difficult positions

3.71 From our work, we found Part III Crown agencies offer signing bonuses to recruit for difficult positions. Vitalité paid approximately \$79,000 in signing bonuses between January and December 2018. Horizon did not pay any signing bonuses during this same time, but we were informed Horizon has paid signing bonuses in the past. We have excluded these signing bonuses from Exhibit 3.14 and Exhibit 3.15.

### **Merit Increases**

### Merit increase defined

**3.72** Merit increases (raises) are typically awarded to employees each year for satisfactory or exceptional performance as long as they have not reached the end of their pay scale.

### Survey results

- **3.73** For each Crown agency surveyed, we observed the following regarding merit increases in fiscal 2019 for non-bargaining employees.
  - ONB does not follow the government Part I practice of awarding annual merit increases to a maximum of 2% for employees with exceptional performance. ONB awarded a maximum of 4% for employees with exceptional performance.
  - KLC, a Part I Crown agency, can award merit increases of more than 2%, in some instances, for exceptional performance. This requires approval from the CEO.
  - Six Part IV Crown agencies surveyed award employees merit increases of more than 2% for exceptional performance. CCNB does offer merit increases of more than 2%. This process, however, was frozen for 2019.
  - RPC awards employees the highest merit increase for exceptional performance with a maximum of up to 10%.

The two Part III Crown agencies follow the Part I practice of awarding annual merit increases to a maximum of 2% for employees with normal or exceptional performance.

# RPC merit increases for exceptional performance

- 3.74 As RPC awarded the highest merit increase to employees, we inquired as to how often a 10% merit increase was awarded in 2019. Exhibit 3.16 summarizes the merit increase percentages awarded to employees at RPC and the number of employees to receive the increases.
- **3.75** RPC notes it awards higher merit increases to employees instead of moving employees to a higher pay band which would end up costing RPC considerably more.

Exhibit 3.16 - Merit Increase Percentages for RPC for Fiscal 2019

# Merit Increase Percentages for RPC for Fiscal 2019

101 1 19041 2017			
Merit Increase	# of Employees		
Less than 3%	64		
3% - 4%	6		
4% - 5%	30		
5% - 6%	14		
6% - 7%	4		
7% - 10%	7		

Source: Prepared by AGNB using information provided by RPC in its survey response (unaudited)

**3.76** Exhibit 3.17 shows the merit increases offered by Crown agencies for fiscal 2019.

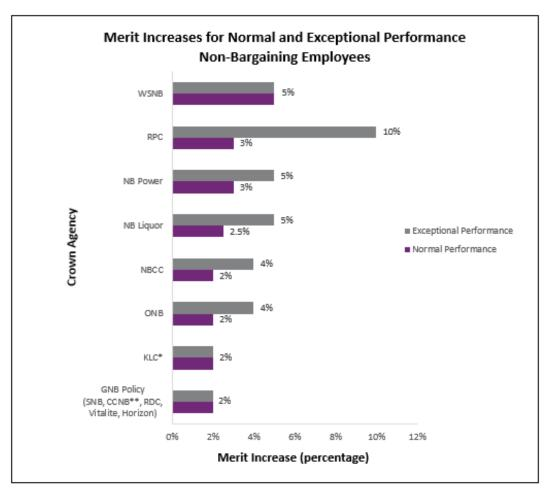


Exhibit 3.17 - Merit Increases for Normal and Exceptional Performance for Non-Bargaining Employees

\*\*\*\* CNB is excluded as it began operating in 2019 and had not yet awared merit increases at the time of our work.

Source: Prepared by AGNB from Crown entity surveys (unaudited)

<sup>\*</sup> KLC can award merit increases of more than 2% for exceptional performance with approval from the CEO.

<sup>\*\*</sup> CCNB does offer merit increases of more than 2%. This process, however, was frozen for 2019.

<sup>\*\*\*</sup> FCNB is excluded. Once per year, eligible FCNB employees receive a pay adjustment. This pay adjustment is all encompassing to include re- earnable increments, merit increases and inflation. This practice differs from other Crown agencies we surveyed and Part I, but in aggregate results in less favourable employee annual increases when compared with Part I.

### Re-earnable Increments

# Re-earnable increment defined

3.77 Re-earnable increments are temporary pay step increases for employees who reach the end of their pay scale but had exceptional performance during the year. Until 2011, Part I government employees who were at the end of their pay scale were eligible to receive up to four additional steps annually. These steps had to be re-earned by the employee each year.

### Survey results

- **3.78** For each Crown agency surveyed, we observed the following regarding re-earnable increments in fiscal 2019.
  - Only two Crown agencies still provided non-bargaining employees with re-earnable increments: KLC and RPC.
  - The remaining Crown agencies surveyed follow Part I and have stopped awarding re-earnable increments to non-bargaining employees.
  - KLC, a Part I Crown agency, awarded one re-earnable increment for the first time in 2019. KLC indicated it was not aware the practice of awarding re-earnable increments was discontinued for Part I non-bargaining employees.
  - RPC allows employees with exceptional performance to go above the top of their pay scale by up to 10%. RPC awarded 28 employees this benefit. RPC informed us, "RPC utilizes this approach to recognize exceptional performance while avoiding promotion to the next job classification/pay band."
  - Eligible FCNB employees receive a pay adjustment once per year. This pay adjustment is all encompassing to include re-earnable increments, merit increases and inflation. This practice differs from other Crown agencies we surveyed and Part I government, but in aggregate results in less favourable employee annual increases when compared with Part I.

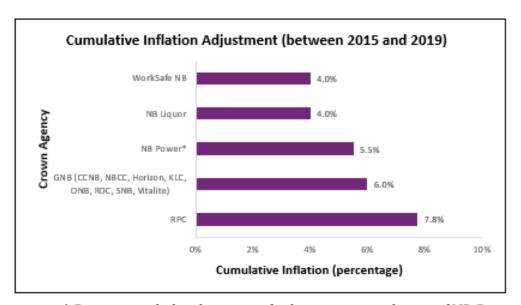
### **Inflation Adjustments**

### Survey results

- **3.79** For each Crown agency surveyed, we observed the following regarding adjusting pay scales for inflation (i.e. cost of living) between 2015 and 2019.
  - Parts I and III Crown agencies have adjusted their pay scales cumulatively by 6%.
  - RPC increased its non-bargaining pay scales for inflation 1.8% more than Part I has in total since 2015.

- RPC stated, "RPC references published COLA [cost of living allowance] rates for New Brunswick."
- Three Part IV Crown agencies have adjusted their pay scales for inflation *less* than Part I's cumulative 6% increase.
- **3.80** Exhibit 3.18 shows the cumulative amount Crown agencies have adjusted their pay scales for inflation between 2015 and 2019.

Exhibit 3.18 - Cumulative Inflation Adjustments between 2015 and 2019



- \* Does not include adjustments for bargaining employees of NB Power.
- \*\* FCNB is excluded. Once per year, eligible FCNB employees receive a pay adjustment. This pay adjustment is all encompassing to include re- earnable increments, merit increases and inflation. This practice differs from other Crown agencies we surveyed and Part I, but in aggregate results in less favourable employee annual increases when compared with Part I.

Source: Prepared by AGNB from Crown agency surveys (unaudited)

### **Retirement Allowance for Employees**

# Retirement allowance defined

**3.81** Retirement allowance is a lump sum provided to employees when they retire based on years of service. Employees earn credits for each year of eligible service.

# RPC still accumulates retirement allowance credits for non-bargaining employees

- 3.82 In 2013, government discontinued the practice of accumulating retirement allowance credits for *non-bargaining* employees in Parts I and III, including senior executives. This practice, however, still exists for bargaining employees as part of collective agreements. From our surveys, we found one Part IV Crown agency (RPC) still continues to accumulate retirement allowance credits for non-bargaining employees hired before 2011.
- 3.83 RPC stated, "RPC does not offer retirement allowance credits for employees hired since [2011]. [RPC] chose not to pay out eligible employees, to avoid 100% payout scenarios. [RPC] has several examples of employees departing before retirement and saving RPC from paying out the [retirement allowance]".

# NB Power no longer offers retirement allowance credits

**3.84** During our work, we were also informed NB Power is working to eliminate retirement allowance benefits from all of its collective agreements.

### **Retirement Benefits for Senior Executives**

### Survey results

- **3.85** For each Crown agency surveyed, we observed the following regarding retirement benefits for senior executives in fiscal 2019.
  - Senior executives at NB Power receive a retirement benefit supplement in addition to routine government pension plan benefits.
  - Deputy Ministers in Part I receive a retirement supplement.
  - Senior executives at the other 13 Crown agencies surveyed do not receive such a supplement.
- **3.86** We also observed the following regarding senior executive retirement benefits based on our work:
  - Senior executives in Parts I, III, and IV all participate in the New Brunswick Public Service Pension Plan (NBPSPP).
  - Deputy Ministers can earn double years of pensionable service, up to five additional years. (E.g. if a Deputy

- Minster works for 10 years, they are credited with 15 years of pensionable service.)
- Deputy Ministers were once eligible to receive a "supplemental" retirement allowance benefit. This benefit, however, was discontinued in 2013 for all new Deputy Ministers.

# NB Power's senior executive supplement explained

- **3.87** We provide the following information regarding NB Power's senior executive supplement.
  - The supplement is approved by NB Power's Board of Directors.
  - It is paid to senior executives each year after they retire.
  - Ten current senior executives are eligible to receive the supplement when they retire.
  - The supplement is not funded (no assets have been set aside to pay retirees).
  - In fiscal 2019, NB Power paid approximately \$378,000 in benefits to 24 retired senior executives.
- **3.88** Exhibit 3.19 summarizes the added benefits provided to NB Power's senior executives under the executive retirement supplement.

Exhibit 3.19 - Summary of NB Power Executive Retirement Supplement

	NB Power Executive Retirement Supplement
Added Retirement Supplement	1% of average annual earnings for each year while employed as a senior executive to a maximum of 10%.*
Example	A senior executive averaging a salary of \$200,000 per year over ten years would receive an additional benefit of \$20,000 per year during retirement.
Limit on Benefit	There is a cap on how much senior executives can receive from the supplement. The maximum overall pension payable to senior executives (including the supplement) is capped at 80% of their rate of pay at retirement. For example, a senior executive earning an annual salary of \$200,000 at retirement would be capped at an overall annual payment of \$160,000 during retirement.

<sup>\*</sup> If senior executives retire before the age of 60, this amount is reduced by 3% per year. This benefit is only available after 5 years as a senior executive.

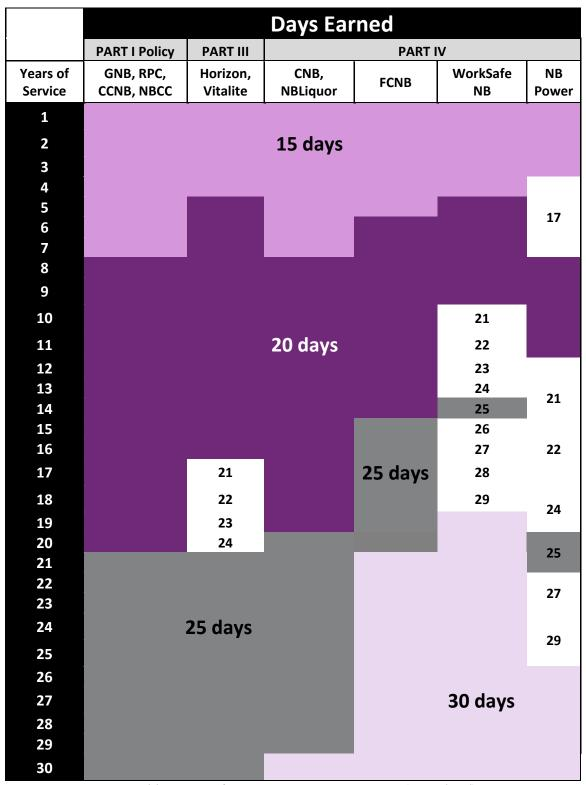
Source: Prepared by AGNB using information provided by NB Power (unaudited)

### **Vacation Entitlement Benefits**

### Survey results

- **3.89** For each Crown agency surveyed, we observed the following regarding vacation entitlements in fiscal 2019.
  - Five Crown agencies provide long-serving employees with up to 30 days of vacation compared to Part I which offers a maximum of 25 days.
  - Part III and most Part IV Crown agencies earn more vacation days sooner than Part I. The Part IV exceptions are: CCNB, NBCC, and RPC.
  - Four Crown agencies have more 'cut-off points' for when employees can earn vacation (i.e. employees can earn one additional vacation day per year rather than waiting multiple years to receive additional days).
  - All Part I Crown agencies and RPC, NBCC and CCNB follow the Part I government vacation policy.
  - Both Part III Crown agencies follow the same vacation policy.
- **3.90** Exhibit 3.20 shows the number of vacation days employees earn for each of the surveyed Crown agencies.

Exhibit 3.20 - Number of Employee Vacation Days for each Surveyed Crown Agency



Source: Prepared by AGNB from Crown agency surveys (unaudited)

### **Sick Leave Benefits**

### Sick leave defined

3.91 Sick leave is typically paid leave from work to cover short-term absences due to employee illness. As the Province does not offer short-term disability for employees, in our view, the sick leave banks are intended to act like short-term disability for employees.

## Survey results: earning sick days

- **3.92** For each Crown agency surveyed, we observed the following regarding sick benefits (earning sick days) in fiscal 2019.
  - All Crown agencies surveyed (except for NB Power) follow the Part I sick leave policy allowing employees to earn up to 15 sick days per year.
  - NB Power employees do not earn sick days. See paragraph 3.93 for further details.

### Survey results: maximum number of sick days

- **3.93** For each Crown agency surveyed, we observed the following regarding how employees accumulate sick days.
  - 11 Crown agencies follow the Part I sick leave policy and employees can accumulate a maximum of 240 sick days.
  - NB Liquor and Cannabis NB employees can accumulate a maximum of 330 sick days.
  - NB Power does not have a typical sick leave bank.
     Employees are provided up to 15 weeks of pay for sick leave based on length of service. Fifteen weeks represents the qualifying period for long-term disability.

# Survey results: pay out of unused sick days

3.94 FCNB is the only Crown agency surveyed that pays out unused sick days. FCNB pays employees 20% of their unused sick days (up to a maximum of 48 days) when they retire. In the past four years, FCNB has paid out approximately \$17,000 per year for sick leave credits which is 0.2% of its total payroll.

### **Health and Wellness Spending Benefits**

# Health and wellness spending defined

**3.95** Health and wellness spending benefits can be used for items such as gym memberships, nutrition counselling, smoking cessation, etc. or as health spending in addition to what is covered by insurance, such as Blue Cross.

### Survey results

**3.96** For each Crown agency surveyed, we observed the following regarding health and wellness spending benefits in fiscal 2019.

- We found six Crown agencies offered health and wellness spending benefits in fiscal 2019. These benefits are not offered to Part I employees.
- CCNB offers a \$1,000 health and wellness spending benefit to its CEO, but not to its employees. NBCC offers benefits of \$300 annually to employees.
- Four other Part IV Crown agencies offer health and wellness spending benefits to their employees. Benefit amounts are in the range of \$150 to \$525 annually.
- For fiscal 2019, the total health and wellness spending benefit provided to employees for all surveyed Crown agencies was around \$50,000 for approximately 240 employees.
- **3.97** Exhibit 3.21 shows Crown agencies in our survey which offered health and wellness spending benefits to employees, and the amount offered per employee for fiscal 2019.

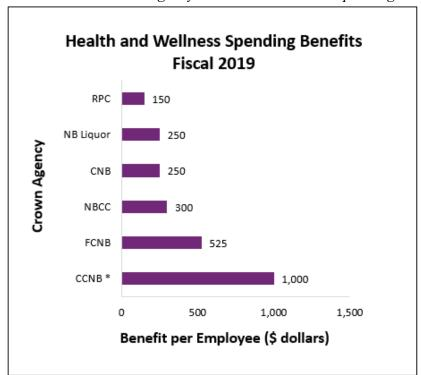


Exhibit 3.21 - Crown Agency Health and Wellness Spending Benefits for Fiscal 2019

Part I does not provide Health/Wellness Spending benefits.

\* CCNB provides \$1,000 for the CEO. Employees are not eligible to receive health spending benefits.

Source: Prepared by AGNB from Crown agency surveys (unaudited)

### **Health and Dental Insurance Benefits**

# Health and dental insurance benefits defined

3.98 Health and dental insurance benefits provide employees with insurance for health costs (such as prescriptions, hospital stays, eye care costs, etc.) and dental costs (such as checkups, teeth cleaning and fillings, etc.) The benefits provided depend on the plan negotiated by each employer.

### Survey results

- **3.99** For each Crown agency surveyed, we observed the following regarding health and dental insurance benefits in fiscal 2019.
  - Five Crown agencies have a health and dental insurance benefit plan different from Part I.
  - The total monthly cost per employee (employer and employee amounts) for all health and dental insurance benefit plans varies between plans.
  - Three Crown agencies pay 100% of the health and dental insurance benefits for employees.

### Three areas of interest

- **3.100** Health and dental insurance benefits are offered by all Crown agencies in all parts of government we surveyed. In our survey, we were interested in determining if:
  - the total cost of the contributions were consistent; and
  - the percentage of employer versus employee costs were consistent.

# Five Crown agencies have different health and dental insurance benefit plans

- **3.101** We found five Crown agencies offer health and dental insurance benefit plans different from the Part I plan: NB Power, RPC, WSNB, CNB and NB Liquor.
- **3.102** We asked each of the five Crown agencies why it was not following the Part I health and dental insurance benefit plan.
  - NB Power noted changing plans is difficult as benefit offerings are embedded in collective agreements.
  - RPC noted it was looking into joining the Part I plan.
  - Some of the Crown agencies responded that they have always had a different plan from Part I.

# The cost per employee varies for all plans

- **3.103** We found the total monthly cost per employee varies for each of the five Crown agencies with different plans. We also found these costs vary from the Part I plan.
- **3.104** Exhibit 3.22 shows the cost per employee for all health and dental insurance benefit plans.

**Total Monthly Cost for Health and Dental Insurance Benefit Plans** (\$ dollars) **PNB** NB CNB/NB **Benefit Plan RPC WSNB** Part I\* Power\*\* Liquor Single Health & Dental 113 113 126 200 131 Single Health 85 63 79 0 103 Single Dental 28 50 47 0 28 Family Health & Dental 400 292 265 313 324 Family Health 230 0 229 157 208 Family Dental 62 108 105 0 95

Exhibit 3.22 - Total Cost per Employee (sum of employer and employee contributions) for Health and Dental Insurance Benefit Plans for 2019

Total monthly cost includes both employer and employee amounts

Source: Prepared by AGNB from Crown agency surveys (unaudited)

Percentage of employer versus employee costs varies – three Crown agencies pay 100% of benefit – two Crown agencies pay less than Part I

- **3.105** From Exhibit 3.23, we make the following observations regarding health and dental insurance benefits.
  - For three Crown agencies, the employer pays 100% of health and dental insurance benefits. For these entities, employees receive health and dental insurance benefits at no cost to the employee. This is unlike most other Crown agencies where costs are shared between employer and employees.
  - For one Crown agency, the employer pays 90% of health and dental insurance benefits.
  - For two Crown agencies, the percentage of benefits paid by the employer is less than Part I.
  - For the remaining eight Crown agencies, the percentage of benefits paid by the employer is the same as Part I.

<sup>\*</sup> Includes all remaining Crown agencies surveyed

<sup>\*\*</sup> NB Power offers a flexible benefit program which enables employees to choose benefit options which meet their needs. These amounts are the average cost of these benefit plans.

Exhibit 3.23 - Percentage of Benefit Paid by Employer for Health and Dental Insurance Benefits

Percentage of Benefit Paid by Employer					
Benefit Plan	CNB/ NB Liquor FCNB	Part I*	NB Power	RPC	WSNB
Single Health and Dental	100%	69%	60%	50%	90%
Single Health	100%	75%	60%	NA	90%
Single Dental	100%	50%	60%	NA	90%
Family Health and Dental	100%	70%	60%	50%	90%
Family Health	100%	75%	60%	NA	90%
Family Dental	100%	50%	60%	NA	90%

<sup>\*</sup> Includes all remaining Crown agencies surveyed

Source: Prepared by AGNB from Crown agency surveys (unaudited)

### **Travel Policies**

### Survey results

- **3.106** For each Crown agency surveyed, we observed the following regarding travel policies in fiscal 2019.
  - Crown agencies' travel policies mostly align with the Part I travel policy. We noted some differences in the daily meal allowances and mileage rates (e.g. cost per kilometer travelled).
  - Three Crown agencies do not follow the Part I travel policy for in-province daily meal allowances.
  - Only one Crown agency, NB Power, has a daily meal allowance *lower* than Part I.
  - Two Crown agencies do not follow the Part I travel policy for mileage rates.
  - Only one Crown agency, FCNB, has a mileage rate *higher* than Part I.
- **3.107** Exhibit 3.24 compares the in-province daily meal allowance and mileage rates for Crown agencies to Part I.

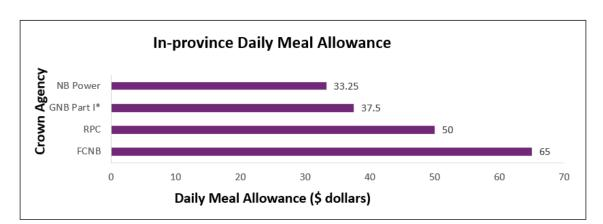
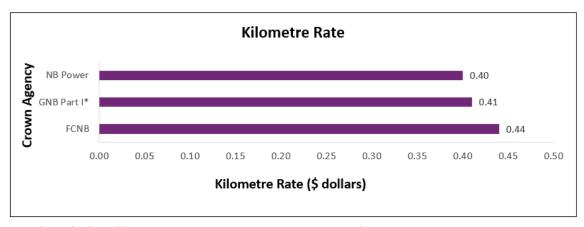


Exhibit 3.24 - In-province Daily Meal Allowance and Kilometre Rates



<sup>\*</sup> Includes all remaining Crown agencies surveyed

Source: Prepared by AGNB from Crown agency surveys (unaudited)

### Appendix I – Crown Agencies Included in this Chapter

The Province has 51 entities listed in the *Public Service Labour Relations* Act. As part of our work, we sampled and surveyed 14 Crown agencies to determine what their salary and benefits practices were for fiscal 2019. We surveyed the following:

### Part I

- Kings Landing Corporation (KLC)
- Opportunities New Brunswick (ONB)
- Regional Development Corporation (RDC)
- Service New Brunswick (SNB)

### Part III

- Horizon Health Network (Horizon)
- Réseau de santé vitalité (Vitalité)

### Part IV

- Cannabis NB (CNB)
- Collège communautaire du Nouveau-Brunswick (CCNB)
- Financial and Consumer Services Commission (FCNB)
- New Brunswick Community College (NBCC)
- New Brunswick Liquor Corporation (ANBL)
- New Brunswick Power Corporation (NB Power)
- New Brunswick Research and Productivity Council (RPC)
- Workplace Health, Safety and Compensation Commission (WSNB)

# Chapter 4

# Follow-up on Recommendations from Prior Years' Performance Audit Chapters

### **Contents**

Chapter Summary	107
Key Findings	109
Detailed Findings	111
Department of Social Development – Advisory Services Contract	115
Department of Environment and Local Government and NB Power – Climate Change	119
Service New Brunswick – Residential Property Assessment -Special Examination	122
Department of Education and Early Childhood Development: School District Purchase Cards	128
Opportunities New Brunswick - Financial Assistance to Atcon Holdings Inc. and Industry	133
Finance and Treasury Board – Public Debt	139
Department of Transportation and Infrastructure – Centennial Building	143
Appendix I – 2021 Follow-up Objective and Scope	145
Appendix II - Status of Performance Audit Recommendations Followed Up in 2021 as Reported by Departments, Commissions or Agencies.	146
Appendix III - Summary of Significant Projects Conducted in Departments and Crown Agencies over	
he Past Ten Years.	
Appendix IV - Detailed Status Report of Recommendations Since 2015	_
· ·	



# Follow-up on Recommendations from Prior Years' Performance Audit Chapters

Report of the Auditor General - Volume II, Chapter 4 - 2021

### Why Is This Important?

- We audit areas that impact the lives of people in New Brunswick.
- We make recommendations to promote accountable and sustainable government.
- When recommendations are not implemented, risks remain and may worsen over time.
- This chapter is a tool for the Public Accounts Committee, the Crown Corporations Committee and the public to hold government departments and Crown agencies accountable

### **Overall Conclusions**

- Overall, government entities have implemented 65% of our recommendations. This includes self-reported results by entities as well as AGNB verified results for select 2015 and 2017 reports.
- Entities self-reported they had implemented 83% of our recommendations from the 2015 and 2017 Reports of the Auditor General. Our work found only 62% of these recommendations had actually been implemented.

### 2015 and 2017 Chapters – Financial Assistance to Atcon Holdings Inc. and Industry

- From the 2015 and 2017 Chapters, 86% of recommendations were implemented.
- ONB continues to publicly report performance results for financial assistance that is difficult to interpret and too broad for public use
- ONB has not fully implemented a requirement that company management and shareholders provide related party declarations to Cabinet where significant, high risk financial assistance is being considered
- A new GNB policy has been created to standardize financial assistance to industry

### 2017 Chapter - Property Tax Assessments

- From the 2017 Chapter, 64% of the recommendations were implemented.
- Although work is in progress, Service New Brunswick has not implemented several AGNB recommendations on data validation, and independence of the statutory officer.
- Finance and Treasury Board and Service New Brunswick have separated tax bills from assessment notices but still cannot provide full details on tax credits and reasons for changes in assessed value.

### **2017 Chapter – Climate Change**

- Only 50% of recommendations were implemented from the 2017 Chapter.
- The Department of Environment and Local Government and NB Power have yet to implement all AGNB recommendations on the reduction of greenhouse gas emissions and climate change adaptation.

### 2017 Chapter – Advisory Services Contract

- Social Development implemented only 38% of our recommendations.
- The Department has yet to fully track actual savings from contracts or publicly report on impacts to client service quality from contracted services

# Follow-up on Recommendations from Prior Years' Performance Audit Chapters

- 4.1 This follow-up chapter promotes accountability by giving the Legislative Assembly, and the public, information about how government has acted on our performance audit recommendations. We think it is important that both MLAs and taxpayers have information to assess the progress government is making toward implementing these recommendations.
- 4.2 One of our strategic goals is that departments, commissions and agencies accept and implement our performance audit recommendations. This chapter reports on updates provided to us by departments, commissions and Crown agencies on the status of performance audit recommendations in 2015 through 2019 reports. We performed verification on select 2015 and all 2017 chapters as part of this follow-up work.
- 4.3 Due to the ongoing pandemic situation in the Province, we have postponed our normal follow-up process for some departments. This has delayed follow-up on 2015 and 2016 chapters we would normally have completed over the past two years. Appendix I provides additional information on the scope and objective of our follow-up work for this year.

This year we followedup on select 2015 and 2017 chapters

- **4.4** This year we performed detailed follow-up work on performance audit recommendations from 2015 and 2017 AGNB reports. The chapters selected were:
  - Advisory Services Contract (2017)
  - Climate Change (2017)
  - Residential Property Assessment Special Examination (2017)
  - School District Purchase Cards (2017)
  - Financial Assistance to Atcon Holdings Inc. and Industry (2017 and 2015)
  - Centennial Building (2015)
  - Public Debt (2015)

- **4.5** We expect our 2022 follow-up plan to include the following AGNB Chapters:
  - Infection Control (2015)
  - Public Trustee Services (2016)
  - Meat Safety Food Premises Program (2016)
  - Addiction and Mental Health Services in Provincial Adult Correctional Institutions (2018)
  - WorkSafeNB Phase I: Governance (2018)
  - WorkSafeNB Phase II: Management of Injured Workers' Claims (2018)
  - Improving Student Performance (2018)
- **4.6** For a detailed status report on recommendations since 2015 that were followed up in 2021, please see Appendix II. In addition, a summary of implementation of performance audit recommendations since 1999 can be found in Exhibit 4.4.

#### Note to Public Accounts Committee

4.7 We encourage Members of the Legislative Assembly to look at the performance audit recommendations documented in this report that departments, commissions and Crown agencies have not implemented. Upcoming meetings of the Public Accounts Committee provide an opportunity for Members to pursue the status of these recommendations with the involved departments, commissions and Crown agencies.

### **Key Findings**

Overall, 65% of our 2015 to 2019 recommendations have been implemented

4.8 Our overall results show departments, commissions and Crown agencies have implemented 65% (204 of 312) of all of our performance audit recommendations from the 2015, 2016, 2017, 2018 and 2019 Reports of the Auditor General that were followed up in this report. This total includes entity self-reported results combined with AGNB verified results for select 2015 and 2017 Reports of the Auditor General. Follow up on our 2016 joint audit of the Atlantic Lottery Corporation will be completed separately from this report.

Advisory Services: 44% of our recommendations have been implemented

4.9 The Department of Social Development has implemented five of 13 recommendations and Service New Brunswick has implemented two of three recommendations made in our 2017 Chapter on an Advisory Services Contract. Both departments have reported they will

continue to work on completing the remaining recommendations during 2021-2022.

Climate Change: 50% of our recommendations have been implemented

**4.10** We note the effort made by the Department of Environment and Local Government and NB Power in completing four of the eight recommendations made in our 2017 chapter on Climate Change. However, we are disappointed that further progress has not yet been made in this important area of concern.

Residential Property Assessment: 64% of our recommendations have been implemented 4.11 Although some progress has been achieved through implementation of 16 of the 25 recommendations made in our 2017 Residential Property Assessment – Special Examination Chapter, we are disappointed key recommendations remain unimplemented. Finance and Treasury Board and Service New Brunswick have separated tax bills from assessment notices but still cannot provide full details on tax credits or reasons for changes in assessed value.

School District Purchase Cards: 67% of our recommendations have been implemented **4.12** We are pleased to note 12 of 18 recommendations on School District Purchase Cards have been implemented. The seven school districts have added controls around the use of purchase cards. However, policies and controls are inconsistent across districts.

Financial Assistance to Atcon Holdings Inc. and Industry: 86% of our recommendations have been implemented 4.13 We noted Opportunities New Brunswick and the Executive Council Office have implemented 24 of our 28 recommendations. We observed improvements in the provision of supporting information to Cabinet for decision making when granting financial assistance, though reporting to the public on success of assistance still lacks sufficient clarity and detail. Work is in progress to implement the remaining four recommendations.

All remaining relevant recommendations on Centennial Building have been implemented

**4.14** Due to the sale of the Centennial Building, three of our five recommendations from this chapter are no longer applicable. Based on our review, both remaining recommendations have been implemented.

Public Debt: 25% of our recommendations have been implemented

4.15 We are disappointed to note that six of our eight recommendations from 2015 remain not implemented by Finance and Treasury Board. Two of these six recommendations are now disagreed with by the Department. These two were reported as implemented in 2021, however our work found that implementation is incomplete, and the Department disagrees with the remaining elements of the recommendations. Plans exist to

address the remaining four recommendations in the 2022 fiscal year.

### **Detailed Findings**

**4.16** Exhibit 4.1 provides a legend showing how we illustrate the status of recommendations in this chapter.

Exhibit 4.1 - Status of Implementation of Recommendations

Legend			
1000	100% of recommendations implemented		
	75%-99% of recommendations implemented		
0	50%-74% of recommendations implemented		
0	< 50% of recommendations implemented		

- **4.17** Exhibit 4.2 presents the status of recommendations, by report, by year, for those included in our follow up work. This information allows users to quickly assess which departments, commissions and agencies have done a good job in implementing our recommendations, and which have not.
- **4.18** Exhibit 4.2 also distinguishes between the status reported by the departments, commissions and agencies compared to that verified by AGNB. Appendix II provides additional details on the implementation of recommendations by department, commission and agency.

Recommendations from 2015 and 2017: 37% have not been implemented

4.19 Exhibit 4.2 displays the results reported to us by the departments, commissions and agencies included in our follow up work. They reported to us that they had implemented 90 of 108 (83%) of our performance audit recommendations from the 2015 and 2017 Reports of the Auditor General. Our work confirmed only 67 out of 108 (62%) had actually been implemented.

Exhibit 4.2 - Status of Implementation of Recommendations

Exhibit 4.2 - Status of Impleme	entation o			
	Danaut	2021 Status		
	Report Release	Self-Reporting from	AGNB Follow-	
Department and Project Name	Date	Department	Up	
Social Development – Advisory Services Contract	2017	4777	Ö	
Service New Brunswick – Advisory Services Contract	2017		0	
<b>Environment and Local Government</b> – Climate Change	2017		0	
NB Power – Climate Change	2017		0	
Service New Brunswick – Real Property Assessment	2017		0	
Executive Council Office – Real Property Assessment	2017	4700	0	
Finance and Treasury Board – Real Property Assessment	2017	4777	0	
Finance and Treasury Board (Office of the Comptroller) – School District Purchase Cards	2017			
Education and Early Childhood  Development – School District Purchase  Cards	2017	0	0	
School Districts / Districts Scolaire – School District Purchase Cards	2017		0	
Opportunities New Brunswick – Financial Assistance to Atcon – Unanswered Questions	2017	455		
Executive Council Office – Financial Assistance to Atcon – Unanswered Questions	2017	4,551	1700	
Opportunities New Brunswick – Financial Assistance to Atcon Holdings Inc. and Industry	2015	4777		
Executive Council Office – Financial Assistance to Atcon Holdings Inc. and Industry	2015			
Finance and Treasury Board – Public Debt	2015		0	
Transportation and Infrastructure – Centennial Building	2015			

We find it very unfortunate that recommendations from four to six years ago are still not implemented

**4.20** Exhibit 4.3 shows a higher rate of implementation of our recommendations in 2015 as compared to 2019. This may be a reflection on the time it takes to implement more complex recommendations. As time proceeds, we hope more of our recommendations will be implemented.

Exhibit 4.3 Status of Implementation of Recommendations by Year

	Recommendations				
Year	Total	Implemented	Agreed/ Not Implemented	Disagreed	Percentage Implemented
2019	63	31	32	0	49%
2018	90	60	30	0	67%
2017	76	46	29	1	61%
2016	33	25	8	0	76%
2015	50	42	6	2	84%
Total	312	204	105	3	65%

Values are self-reported except as noted in Exhibit 4.2. Any recommendations that are no longer applicable are not included.

We are not satisfied with the implementation rate of our recommendations

- 4.21 Exhibit 4.4 reports government's progress in implementing our performance audit recommendations since 1999. Our office maintains the goal of 100% implementation of recommendations made to departments, commissions and Crown agencies.
- **4.22** Based on the data in Exhibit 4.4, we observe that an average of 51% of our recommendations since 1999 are implemented within two years, while an average of 59% are implemented within four years.

Exhibit 4.4 - Implementation of Performance Audit Recommendations

Year	Number of Recommendations	Recommendations Implemented Within			
		Two years	Three years	Four years	
1999	99	35%	42%	42%	
2000	90	26%	41%	49%	
2001	187	53%	64%	72%	
2002	147	39%	58%	63%	
2003	124	31%	36%	42%	
2004	110	31%	38%	49%	
2005	89	27%	38%	49%	
2006	65	22%	38%	N/A <sup>1</sup>	
2007	47	19%	N/A <sup>1</sup>	45% <sup>2</sup>	
2008	48	N/A <sup>1</sup>	60% <sup>2</sup>	57% <sup>4</sup>	
2009	49	73% <sup>2</sup>	73% <sup>3</sup>	74% <sup>4</sup>	
2010	44	64% <sup>3</sup>	70% <sup>3</sup>	62% 4	
2011	24	71% <sup>3</sup>	79% <sup>3</sup>	63% 4	
2012	32	69% <sup>3</sup>	81% <sup>3</sup>	61% 4	
2013	44	65% <sup>3</sup>	61% <sup>3</sup>	43% 4	
2014	17	71% <sup>3</sup>	94% <sup>3</sup>	71% <sup>4</sup>	
2015	93	49% <sup>3</sup>	65% <sup>3</sup>	81% <sup>3</sup>	
2016	44	68% <sup>3</sup>	82% <sup>3</sup>	76% <sup>3</sup>	
2017	76	84% <sup>3</sup>	91% <sup>3</sup>	61% <sup>4</sup>	
2018	90	63% <sup>3</sup>	67% <sup>3</sup>	-	
2019	88	56% <sup>3</sup>	-	-	

<sup>&</sup>lt;sup>1</sup> N/A as no follow-up performed in 2010

**4.23** In the sections that follow, we provide additional commentary on the projects where we performed detailed follow-up work in 2021 to determine the status of recommendations for select audits.

As self-reported by departments, commissions and agencies with confirmation by our Office in the Department of Justice and Consumer Affairs

<sup>&</sup>lt;sup>3</sup> As self-reported by departments, commissions and agencies

<sup>&</sup>lt;sup>4</sup> As self-reported by departments, commissions and agencies unless reviewed in 2021.

### Department of Social Development – Advisory Services Contract

#### Background

- **4.24** In August 2015, our office identified a payment for consultation services as part of the audit of the Province's public accounts. We found the payment related to a contract for provision of Productivity and Process Improvement (PPI) advisory services. These services were provided to the Department of Social Development (DSD).
- 4.25 The contract, effective August 6, 2013, had been awarded to a consulting firm (the consultant) who would assist in developing a formal productivity improvement program to reduce costs across various programs within DSD. The scope of this work included:
  - Long Term Care and Nursing Homes;
  - Program Delivery and Control;
  - Procurement; and
  - Social Assistance.
- **4.26** We noted, by August 2015, accumulated payments had exceeded \$7 million. Furthermore, a portion of the payments made were fees based on consultant performance. Consultant performance was rewarded based on anticipated, not actual savings. Payments made on this basis bear the risk that no actual benefit will be realized. As of August 2015, the anticipated savings identified by the consultant were approximately \$29 million.
- **4.27** Upon further investigation, we identified numerous additional associated risks with the contract and elected to proceed with an audit.

#### Audit Objectives

- **4.28** Our audit objectives were to determine if DSD:
  - monitored consultant performance to ensure services were completed as per the contract (Master Service Agreement);
  - measured and evaluated the results of completed project initiatives against planned benefits;
  - had a plan to complete all project initiatives resulting from the PPI Master Service Agreement; and
  - approved professional fees in accordance with the Master Service Agreement and government policy.

#### **Audit Conclusions**

- **4.29** Upon completion of our work, we concluded DSD:
  - used inappropriate procurement practices;
  - entered into a poorly structured contract that did not adequately protect the Province's interests;
  - failed to effectively manage the contract;
  - exceeded the \$12.25 million (before tax) purchase order by \$700,000 (or 6%); and
  - reported only \$10.1 million (22%) of \$47 million in anticipated savings by June 2016.

### Contract management recommendations: 44% have been implemented

- 4.30 Our audit resulted in thirteen recommendations being made to DSD and three recommendations being made to Service New Brunswick (SNB). Of the sixteen recommendations made to both departments, we have determined only seven of these recommendations have been implemented.
- **4.31** Based on our work, we concluded nine of our recommendations remain not implemented. Of those recommendations eight were made to DSD. The status of the unimplemented recommendations is discussed below.

# Contractor performance reports should be required for significant agreements

- **4.32** Our 2017 report recommended "Service New Brunswick should require contractor performance reports to be submitted by procuring entities for all significant agreements."
- 4.33 In their response, SNB indicated they had completed a project to develop a contract management framework in late 2020 but it would not be fully implemented until 2021-22. They further stated, "Monitoring contractor performance, including developing tools for client departments to monitor and manage their contracts, is in scope for the project." Since this project is not yet complete, as noted by SNB, the outstanding recommendation is not implemented.

### DSD should base compensation on only actual results

- **4.34** We recommended that DSD should "structure contracts containing performance compensation based only on actual, measurable results."
- **4.35** In its 2021 update, DSD indicated that if this situation arises again, they agree to do so, but they have not used performance compensation since.

**4.36** Our review determined DSD has not used performance-based compensation in contracts since the 2017 audit was reported. For that reason, the recommendation is not implemented.

# DSD should develop a contract management framework

- **4.37** We recommended DSD should "develop a framework to govern significant aspects of contract management such as procurement, administration, evaluation and reporting."
- **4.38** In its 2021 update, DSD indicated that it has established a contract management unit that liaises closely with SNB and provides support with training, reporting, template development and outcome specification.
- **4.39** Our review determined that although there is evidence that frameworks exist to govern procurement, contract administration, and reporting, it remains unclear what is in place with respect to evaluation. Based on information provided, the recommendation is not implemented.

## DSD should evaluate and report on contractor performance

- **4.40** We recommended DSD should:
  - "independently evaluate the performance of contractors against well-defined contract goals, objectives and deliverables; and
  - submit written feedback to Service New Brunswick on the contractor's performance for significant contracts."
- 4.41 In its 2021 update, DSD indicated, "through the use of the purchase of service agreement template, the Department is able to better manage performance of contractors against well-defined contract goals. The Department also communicates with SNB in the event there are concerns with performance of contractors for all significant contracts."
- 4.42 We found goals are included in current agreements, but there are no clear targets. Without outcomes-based performance measures implemented in contracts, the existence of contract goals as laid out in the scope of the professional service agreement is not sufficient to demonstrate performance management. We do recognize the initiatives DSD has underway but as yet, the recommendation is not implemented.

### DSD should track actual savings

- **4.43** We recommended DSD should "track actual savings, as they accumulate over time, supported by relevant data."
- **4.44** In its 2021 response, DSD indicated "Tracking of savings for the Advisory Services contract ceased at the end of March 31, 2019 when the savings target was realized."
- 4.45 The documentation provided by DSD still contained estimated savings as part of the total reported savings. Based on our work, we have concluded that this recommendation is not implemented.

# DSD should report on impacts to client service quality

- **4.46** We recommended that DSD should "measure and report the impact to quality of client service delivery resulting from implemented performance improvement initiatives."
- 4.47 The 2021 response states that DSD "has recently begun an initiative to build client-based outcomes into all contracts; this includes measurable outcomes and reporting templates to ensure quality services to our clients, as well as measures to address non-performance."
- **4.48** Our work indicated that DSD is still working on this initiative, and as such we have concluded the recommendation is not yet implemented.

# DSD should develop a key initiative monitoring strategy

- **4.49** We recommended that DSD should "develop a monitoring strategy for implementation targets, milestones, deliverables, and service quality for significant Departmental initiatives."
- **4.50** The response for 2021 indicated that DSD "will utilize this approach for any future significant initiatives."
- **4.51** We found DSD has plans with milestones and highlevel deliverables, but the monitoring strategy for plans and service quality remain unclear. As such, we have determined this recommendation has not been implemented.

### DSD should stipulate maximum time for invoice submission

- **4.52** We recommended DSD should "include clear contract terms stipulating billing requirements such as a maximum timeframe for submission of invoices."
- **4.53** In its 2021 response, DSD indicated that its contract templates stipulate clear contract terms, including billing requirements.

**4.54** Our review identified no conditions to prevent a supplier from submitting a bill to DSD in an untimely fashion. It is not acceptable that DSD should have to wait an unreasonable amount of time to be invoiced. As such, we have determined that this recommendation has not been implemented.

DSD should ensure compliance with expense and payment policies and adherence to contract terms

- **4.55** We recommended DSD should design and implement controls to ensure:
  - compliance with government policies governing travel expenses (AD-2801) and approval of payments (AD6402); and
  - significant contract terms are respected, such as billing discounts and caps.
- **4.56** In its response, DSD indicated this recommendation had been implemented, and adopted into operational practices.
- 4.57 However, our work found evidence that the travel expenses paid to vendors are not consistently compliant with government travel expense policies; in an observed sample, limits for meals and daily allowances were exceeded. There is evidence that significant terms such as the purchase order limit was exceeded in a sample examined. As such, we have determined that this recommendation has not been implemented.
- **4.58** Overall, we are disappointed to see that many of our recommendations have not been implemented. We encourage DSD to continue its work on these recommendations through the 2021-22 year as planned.

### Department of Environment and Local Government and NB Power – Climate Change

#### Background

4.59 The Climate Change Secretariat under the Department of Environment and Local Government (the Department) is mandated to develop, implement, and report, in cooperation with other departments, on mitigation and adaptation actions; to engage stakeholders; to develop public awareness and education programs; to coordinate actions in key departments; and to plan with consideration for Federal climate change policies, for example, the intention to regulate greenhouse gas (GHG) emissions from coal-fired generation such that it will be phased out by 2030.

- **4.60** New Brunswick is not a significant emitter in terms of total GHG emissions volume. The Irving Refinery and Belledune Generating Station are the two largest GHG emitters in New Brunswick.
- **4.61** In April 2016 all Auditors General across Canada agreed to undertake work on their provinces' and territories' climate change initiatives.

#### Audit Objectives

- **4.62** Our audit objectives were to determine if the Province of New Brunswick had:
  - made progress towards commitments to reduce greenhouse gas emissions;
  - made progress towards adapting to climate change; and
  - established effective internal governance and coordination arrangements to achieve GHG emissions reduction targets and adapt to climate change.

#### **Audit Conclusions**

#### **4.63** We concluded:

- NB Power had made progress towards commitments to reduce GHG emissions. However, we found there were no specific GHG reduction targets set for NB Power to guide the reduction efforts in the future.
- The Province had made some progress towards adapting to climate change.
- The Province had made efforts to establish internal governance and coordination arrangements to achieve GHG emissions reduction targets and adapt to climate change.

# Climate change: 50% of our recommendations have been implemented

- **4.64** Our work resulted in five recommendations being provided to the Department and three recommendations being provided to NB Power. Four of these eight recommendations have been implemented.
- **4.65** In particular, the Department brought forth legislation to limit GHG emissions and is coordinating tracking with respect to the Climate Change Action Plan. NB Power has conducted a corporate climate change vulnerability assessment that forms part of their Integrated Resource Plan.

**4.66** At the time of our follow up work, four recommendations had yet to be implemented. The status of those recommendations is discussed below.

# ELG should set specific GHG reduction targets for NB Power

- **4.67** We recommended "the Department set specific GHG emission reduction targets for NB Power to ensure the provincial targets set in the Climate Change Action Plan (CCAP) are achievable."
- **4.68** Although the Department's response indicates that it is working toward the implementation of this recommendation, the work is not yet complete. Therefore this has not yet been implemented.

# ELG should detail a plan for how the actions in the Climate Change Action Plan will be implemented

- **4.69** We recommended "the Department finalize an implementation plan that describes:
  - how and when the actions identified in the Climate Change Action Plan will be implemented; and
  - how the Department intends to monitor and report on the progress."
- **4.70** In its 2021 update, the Department indicated this recommendation was not implemented but there is a plan to complete 75% of the actions by December 31, 2021, while monitoring and reporting on progress will be done through annual progress reports.
- **4.71** Given the Department's reply, this recommendation has not been implemented.

# ELG should develop a climate change risk assessment for the Province

- **4.72** We recommended "the Department develop a provincial climate change risk assessment. The assessment should include:
  - Risk identification;
  - Risk analysis;
  - *Risk evaluation*;
  - Risk treatment and adaptation measures; and
  - *Implementation plan and monitoring.*"
- **4.73** In its 2021 update, the Department indicated this recommendation was not implemented. The Department specifically identified progress with vulnerability and risk assessments completed by 45 municipalities and noted that they "...will continue to consider and look for opportunities to participate in regional level risk assessments."

**4.74** Although there is work in progress, this recommendation remains not implemented.

### NB Power should develop an implementation plan

- **4.75** We recommended "NB Power develop an implementation plan for adapting to climate change after the completion of its vulnerability assessment."
- 4.76 In its 2021 response, NB Power reported that they are working toward implementation of this recommendation: they are using a recognized framework to perform vulnerability assessments and they have completed the first version of their Climate Change Adaptation and Mitigation Plan.
- **4.77** As this work is still in progress, this recommendation is agreed with but not implemented.
- 4.78 Overall, we are disappointed that only 50% of our recommendations have been implemented, particularly where this is an area of great importance and public concern. We recommend that ELG and NB Power continue work on our recommendations, and work to create plans that are clear, actionable, and achievable.

### Service New Brunswick – Residential Property Assessment -Special Examination

#### Background

- **4.79** SNB's Property Assessment Services (PAS) branch employs a team of trained property assessors who apply their professional judgement in determining the value of properties over time. Property assessments involve a level of uncertainty; they cannot be estimated with absolute accuracy.
- 4.80 Property assessment values used for tax purposes are subject to a high level of public scrutiny because a change in the assessed value of real property (land and buildings) (and/or the tax rate) affects the amount of property taxes billed. Additionally, there are multiple Departments with Acts and regulations impacting different aspects of property assessment and taxation.
- **4.81** In 2017, at the request of the Lieutenant Governor in Council, and in light of failures in the property assessment

system, we conducted a Special Examination over Residential Property Assessment.

#### Scope of Audit Work

**4.82** Based on the request of the Lieutenant Governor in Council, this work "would focus on facts and circumstances related to inaccuracies and possible errors in Service New Brunswick's (SNB) calculation of real property tax assessment values for the taxation years 2011 through 2017."

#### **Audit Conclusions**

#### **4.83** We concluded:

- Service New Brunswick Property Assessment Services' (PAS) Modernization strategy and overall vision were well intended, long overdue and the new technologies were in line with accepted industry practice.
- Corporate governance and leadership failed to acknowledge the high-risk nature of "fast tracking" key components of the Modernization Program.
- "Fast Track" failed because of moving too quickly, poor communication, inadequate tools and lack of collaboration
- PAS' failure to adequately validate the data captured through aerial photography was the primary root cause of the technical issues experienced in 2017.
- The lack of clear separation between the assessment function and tax policy jeopardizes the integrity of New Brunswick's residential property assessment system.
- Creating another independent agency is not necessary to resolve property assessment issues identified by AGNB.

Property assessment services: 64% of our recommendations have been implemented

4.84 Our work resulted in twenty-two recommendations being provided to Service New Brunswick Property Assessment Services (SNB PAS), two to Finance and Treasury Board (FTB), and one to the Executive Council Office (ECO). Sixteen of these twenty-five recommendations have been implemented.

#### **4.85** In particular;

- PAS consults regularly with the SNB Project
   Management Branch and follows standard Project
   Management practices;
- PAS is incorporating lessons-learned analysis prior to implementing new technology;
- executive management is highlighting key risks for PAS projects to the SNB Board;
- aerial photography is being used as one of several data collection tools;
- the definition of error is now documented in the Assessment Act and errors are identified, corrected, tracked and publicly reported in Annual Reports; and
- a quality assurance unit has been created, with established policies for dealing with exceptions.
- **4.86** Overall, nine recommendations have yet to be implemented. The status of those recommendations is discussed below.

### PAS should validate GLA for more complicated buildings

- **4.87** We recommended "Property Assessment Services prioritize its efforts to validate Gross Living Area (GLA) data on the more complicated building types."
- **4.88** In its 2021 response, PAS indicated that there is a process in place but there are plans to continue this work through 2021-2022.
- **4.89** Our work determined that this recommendation is not yet implemented as it is still in progress.

# PAS should adequately resource mass appraisal model development and implementation

- **4.90** We recommended "Property Assessment Services adequately resource future mass appraisal model development and implementation."
- **4.91** In its 2021 update, PAS indicated that implementation is in progress and that:

"Two independent consultants were engaged to advise and recommend options in resourcing of staff and potential mass appraisal modelling options, including development and implementation. Positions are currently being developed and are funded."

- **4.92** Our review determined PAS did obtain third party advice on potential solutions from two different sources.
- 4.93 We recognize the significant work to date on project planning for the development and implementation of a future mass appraisal model. Adequate resources will be crucial for the success of this project. However, there is insufficient evidence at this point to determine if this will be achieved.
- **4.94** Our work determined that this recommendation is not yet implemented as it is still in progress.

## PAS should capture and analyze property quality and condition

- **4.95** We recommended that PAS "capture the quality and condition of properties and properly analyze their impact on property value."
- **4.96** In its 2021 update, PAS indicated this recommendation was in progress and they have received "advice on determining which property data elements have the greatest impact on property value including the capture of quality and condition. Exploratory data analysis models are identifying elements that should be reviewed."
- **4.97** We acknowledge that work has been done towards completing this recommendation, but as it is still in progress, it is assessed as not implemented.

# PAS should analyze existing data elements and monitor data integrity

- **4.98** We recommended that PAS:
  - "conduct exploratory analysis on existing property data elements to determine completeness, accuracy and consistency; and
  - formalize and implement a process to monitor the integrity of data."
- **4.99** In its 2021 response, PAS indicated that work has been undertaken to develop Exploratory Data analysis models which have been reviewed by the International Property Tax Institute (IPTI) and confirmed to be sound. They will be used to implement a process to monitor data integrity going forward.
- **4.100** Our review determined that this recommendation will not be fulfilled until a process has been implemented to monitor data integrity, a key aspect of the recommendation. As such, it is not yet implemented as it is still in progress.

FTB should administer all property tax policy changes and all benefit and relief programs

- **4.101** We recommended that FTB: "propose to Cabinet that the Department assume responsibility for the administration of all property tax policy changes and property tax benefit and relief programs."
- **4.102** FTB's 2021 response indicated that they had implemented this recommendation and that they "will assume legislative oversight and the appropriate implementation of property tax related policies going forward."
- 4.103 Our work determined that this recommendation has not been fully implemented. The Residential Tax Credit, the Property Tax Allowance and the Farm Land Identification Program are jointly administered. It is FTB's position, particularly in the context of the Residential Tax Credit, that this program cannot be appropriately administered without the participation of and collaboration with PAS, since they have the resources 'on the ground' to determine eligibility requirements, that FTB lacks.
- **4.104** We recognize that FTB has implemented certain aspects of the recommendation. We observe that the Department has assumed responsibility for the administration of all property tax policy changes. Furthermore, our work indicates that certain tax benefit and relief programs, such as Property Tax Allowance, are administered for FTB mostly through SNB client services, not through PAS.
- **4.105** Due to FTB's disagreement with aspects of the recommendation, we have determined that it has not been fully implemented.

PAS should separate the property assessment notices from tax bills; clearly explain assessed value changes to

- 4.106 We recommended that PAS "issue annual property assessment notices (separate from property tax bills) that list the real and true value of the property and explain clearly why the assessed value has changed from one year to the next."
- 4.107 In its 2021 response, PAS indicated that they issue "Annual Property Assessment Notices separately from Property Tax Notices. The Assessment Notices list the real and true value of the property. The reasons for changes cannot currently be included on the assessment notices due to system limitations." Property tax notices are issued by FTB.

**4.108** Our review determined that while PAS is currently not able to include the reason for changes on the assessment notices, they are working on a system replacement and have agreed to try to include this information in the future. This recommendation is not yet fully implemented.

### FTB should clearly explain property tax calculations, in detail

- **4.109** We recommended that FTB: "issue property tax bills separate from the assessment notice and clearly demonstrate how property taxes are calculated, including all the applicable credits, deductions, and exemptions."
- **4.110** In its 2021 response, FTB confirmed that separate Real Property Tax Notices were issued in 2021 but that display of the full Residential Tax Credits could not be reintroduced until 2022.
- **4.111** Based on our review, we determined the recommendation is not yet fully implemented, as credits are still not fully presented on the tax bill.

### Executive Director should report directly to the Board of Directors

- **4.112** We recommended, "To ensure the necessary independence to fulfill the Executive Director's statutory obligations":
  - "Service New Brunswick Board of Directors require the Executive Director of Property Assessment Services report directly and independently to the Board;
  - Service New Brunswick Board of Directors have authority for hiring and termination of Executive Director upon recommendation from the CEO; and
  - Performance appraisal and other administrative matters rest with SNB senior management as determined by the CEO."
- **4.113** In its response, SNB identified a new policy for Statutory Officers, granting them the opportunity to proceed directly to the Board with any issue or concern. The ED of PAS reports quarterly to the Board and the Board has authority for hiring and termination of the ED upon recommendation from the CEO.
- **4.114** Through our follow-up work we determined that the ED of PAS has statutory responsibilities and uses the statutory role to offer independent decision capability but this role, as defined, reports to "a senior manager", not directly and independently to the Board. We conclude that this recommendation is not implemented.

Executive Director should have full discretion to communicate publicly

- **4.115** We further recommended, "Executive Council Office provide Service New Brunswick's Executive Director of Property Assessment Services full discretion to communicate independently as needed with the public."
- **4.116** In its 2021 response, ECO indicates agreement with this recommendation, and that ECO "supports efforts to ensure that the Executive Director of Property Assessment Services will take decisions and act in the best interests of the public."
- **4.117** However, ECO has not formally extended full discretion to the Executive Director of Property Assessment Services to communicate independently as needed to the public. Therefore, we conclude this recommendation is not implemented.
- 4.118 Overall, we observe that some of our recommendations have been implemented, and several others are in progress. PAS, FTB and ECO should continue to make progress with our remaining recommendations in mind.

### Department of Education and Early Childhood Development: School District Purchase Cards

#### Background

- **4.119** There are over 3,000 purchase cards in the custody of public servants across New Brunswick which represent over \$30 million of annual provincial spending.
- **4.120** Because these credit cards give instant purchasing capability to a single individual, the transactions have an increased risk for fraud and inappropriate activity (as no separate approver is required for the expense at the time the funds are paid to the vendor).
- **4.121** In 2017, we conducted an audit on the use of purchase cards by school districts. We believed this topic was of interest to the public and legislators for the following reasons:
  - Control weaknesses had been identified through our office's financial audit work;

- Issues had been found repeatedly in internal reviews carried out by the Office of the Comptroller (OoC)
- Purchase card processes in school districts were manual, decentralized and varied by district.
- School districts accounted for about two thirds of cardholders and total purchases made using purchase cards.

#### **Audit Objectives**

- **4.122** The objectives of our audit were:
  - To determine whether school district purchase card procedures comply with legislative and policy requirements; and
  - To determine whether school districts monitor purchase card use and take corrective action to enforce compliance.

#### **Audit Conclusions**

- **4.123** Upon completion of our work, we concluded that:
  - School district purchase card procedures did not always comply with legislative and policy requirements.
  - School districts did not have clear, documented guidelines for the use and administration of purchase cards. We found inconsistent practices between school districts; and
  - School districts did not monitor purchase card use and take corrective action to enforce compliance in a consistent manner. While corrective actions were taken in some instances, this practice was not uniformly applied to all cases of non-compliance.
- 4.124 While our original audit work was performed with only three of the seven school districts (District scolaire francophone Sud, Anglophone West School District, and District scolaire francophone Nord-Est), recommendations were extended to all districts in the final report, and for the purpose of follow-up.
- **4.125** Our 2017 work resulted in fourteen recommendations, made to each of the seven school districts. Two recommendations were made to the Department of Education and Early Childhood Development (EECD) and two to Finance and Treasury Board (FTB).

Twelve of eighteen recommendations on purchase cards have been fully implemented

- **4.126** We are pleased to note that as of 2021, ten of the fourteen recommendations made to the school districts have been implemented by all districts. We also found that both recommendations made to FTB were implemented.
- 4.127 In particular, we noted that all districts were using a standard cardholder agreement, re-signed by cardholders annually, with training provided annually to cardholders and administrators. We also noted all districts monitoring transactions in detail for policy violations, errors, and timeliness, and enforcing compliance with cardholders.
- 4.128 Three of the recommendations made to the districts have yet to be implemented by any district, and in one district, four of the recommendations have yet to be implemented. Both recommendations made to EECD have not been implemented. The status of the outstanding recommendations is discussed next.

Cardholders should sign 4.129
a card agreement before cobtaining their card, Hand then annually b

- 4.129 We recommended that "school districts use the cardholder agreement in government policy AD-6405 Purchase Card and have cardholders sign the agreement before obtaining their purchase card and annually as required by the new policy."
- **4.130** We were pleased to note that this recommendation was implemented by six out of the seven school districts. However, our review determined that Anglophone North School District had not fully implemented this recommendation.
- 4.131 While we saw evidence that the purchase card agreement is signed by all new cardholders, and is re-signed at the beginning of each school year, we found that a purchase card had been sent to a new cardholder prior to their signing of the agreement.
- 4.132 Per our discussion with the district, this was because the employee was working in a remote location. Per the district, "It has been our practice to send the Purchase Card Agreement with the new card for those cardholders that are at another location." A letter was sent with the card stating that it may not be used until the agreement is signed.
- **4.133** In response to our finding, the district notes that they "will begin to ask the cardholders to sign the Purchase Card Agreement at the same time the Purchase Card Employee Request Form is completed. Therefore, [they]

will have a signed Purchase Card Agreement in our possession before releasing the purchase card to the new cardholder."

Districts should ensure cards are cancelled before end of employment

- 4.134 We recommended that "school districts add a formal step in the termination process in order to ensure departing employees' cards are cancelled before their employment with the district ends."
- **4.135** In the 2021 update, all seven districts noted that they have processes in place to ensure that their internal finance departments are notified when an employee leaves the district.
- **4.136** Our review determined, however, that none of the districts have a formal step in their termination or retirement process to ensure that departing employees' cards are cancelled.
- **4.137** Both Anglophone West School District and District scolaire francophone Nord-Ouest have documented policies for retirements and terminations that include a step ensuring cards are turned in, though there was no subsequent step to cancel the card. As such, we have determined that this recommendation is not implemented.

Districts should consult with each other to develop procedures for the issuance and cancellation of cards

- **4.138** We recommended that "school districts develop, document and implement procedures for the issuance and cancellation of purchase cards in consultation with the other school districts, with guidance from the Office of the Comptroller as needed, to ensure consistency and efficiency."
- **4.139** This recommendation was self-reported as implemented by all districts excluding Anglophone West School District, who noted that "no work has been done with EECD and other School Districts on this."
- **4.140** Our review determined that while several districts have good documents, controls, and policies around the issuance and cancellation of purchase cards, we could find no evidence of consultation among all districts to share and standardize processes.
- **4.141** Certain districts noted that they consult and share best practices with specific districts, but we could find no evidence of a coordinated effort to develop consistent practices.

**4.142** As we were not able to observe evidence of consultation between the districts, we have determined that this recommendation is not implemented.

Districts should develop enforcement procedures in consultation with the other districts

- 4.143 We recommended that "school districts develop, document and implement consistent enforcement procedures for non-compliant cardholders to enforce guidelines in consultation with the other school districts, with guidance from the Office of the Comptroller as needed, to ensure consistency and efficiency."
- 4.144 Like the previous recommendation discussed, our review determined that while several districts have good documents, controls, and policies around the enforcement of purchase card guidelines, we could find no evidence of consultation among all districts to standardize processes. For this reason, we have determined this recommendation is not implemented.

EECD should coordinate the implementation of our recommendations by the school districts

- **4.145** We made a related recommendation to EECD to "coordinate work on the implementation of our recommendations by all school districts," which was self-reported by EECD as not implemented, with plans to implement in the 2022 fiscal year.
- 4.146 As the recommendation was self-reported by EECD as not implemented, we did not perform a detailed review over its status, though we recognize the connection between this, and the recommendations made to the districts above. EECD has noted that its work towards coordinating implementation is in progress.

EECD should audit school district purchase cards regularly

- **4.147** We recommended that "the Department of Education and Early Childhood Development's internal audit function should audit and report on school district purchase cards on a regular basis."
- **4.148** EECD's 2021 response indicates that they are scheduled to complete a review in October 2021.
- **4.149** As the recommendation was self-reported by EECD as not implemented, we did not perform a detailed review over its status.

While most recommendations have been implemented, consistency has not been achieved

- **4.150** While we are pleased to see that most of our recommendations have been implemented, the implementation lacks consistency. For many of our recommendations, the districts carried out implementation in different ways.
- **4.151** We encourage EECD to implement its outstanding recommendations to ensure that all recommendations made to the districts have been implemented in the most consistent and effective manner.

### Opportunities New Brunswick - Financial Assistance to Atcon Holdings Inc. and Industry

#### Background

- 4.152 In our 2015 report Financial Assistance to Atcon Holdings Inc. and Industry, we reported on significant financial assistance granted to the Atcon group of companies by the Province. In 2008 and 2009, loan guarantees totalling \$63.4 million (\$13.4 million and \$50 million, respectively) were granted. Just nine months after receiving the \$50 million loan guarantee from the Province, Atcon was placed in receivership.
- **4.153** Following Atcon's bankruptcy in 2010, the Province was left with close to \$70 million in unrecovered funds, made up of the two loan guarantees totalling \$63.4 million, along with other balances outstanding on assistance to the Atcon group of companies dating back to 1996.
- 4.154 The focus of our 2015 report was the events surrounding government's decision-making process in granting \$63.4 million in financial assistance to Atcon in 2008 and 2009, as well as how to improve the performance of the Department of Economic Development (now Opportunities New Brunswick).
- 4.155 We reported most internal processes worked as designed at what was then the Department of Economic Development, though we did identify a number of areas for improvement:
  - Cabinet approved financial assistance to Atcon despite significant risk to taxpayers and numerous, repeated warnings by civil servants;

- Cabinet later removed terms and conditions that were put in place to mitigate the Province's risk, the most significant of which was to release its first security interest position in favour of the Bank of Nova Scotia; and;
- These findings showed Cabinet displayed a very troubling disregard for taxpayers' money.
- 4.156 Following the release of the 2015 report, many unanswered questions remained. Questions on the use of the funds received by Atcon, and whether anyone benefited inappropriately from this money, were key concerns given the short timeframe between granting the company financial assistance and the placement of Atcon into receivership.
- **4.157** In 2017, we conducted a special examination into *Financial Assistance to Atcon: Unanswered Questions.*

#### **Audit Objectives**

- **4.158** The objectives of our special examination were:
  - to determine how the \$63.4 million in financial assistance provided to Atcon was spent; and
  - to determine if anyone benefited inappropriately from the \$63.4 million in financial assistance.

#### **Audit Conclusions**

- **4.159** Upon completion of our work, based on the information we were able to obtain, we concluded that:
  - Funds provided to Atcon (\$63.4 million) appear to have been largely used for business related activities. However, there was a significant amount of information that we were unable to examine, including bank statements and cancelled cheques for key Atcon companies.
  - We found questionable Atcon operating and financial reporting practices.
  - We could not conclude all NB suppliers were paid as per Atcon's declaration.
- 4.160 In Chapter 1 Introductory Comments by the Auditor General accompanying this special examination, The Auditor General concluded that "the substantial financial loss to taxpayers in our opinion was totally unnecessary. Unless government sees fit to make changes to the way in which financial assistance to industry is approved at the Cabinet level, I believe a similar situation could happen again. At present, the only impediment for current and

- future governments is that they will ultimately be held accountable by the electorate for their decision-making."
- 4.161 Our 2015 audit chapter on "Financial Assistance to Atcon Holdings Inc. and Industry" resulted in eighteen recommendations being made to Opportunities New Brunswick (ONB) and one to the Executive Council Office (ECO). Our subsequent "Financial Assistance to Atcon: Unanswered Questions" chapter in 2017 resulted in eight further recommendations being made to ONB and one to ECO.
- **4.162** We have performed follow-up work on the 2015 report annually from 2016 to 2019. We began follow-up work on the 2017 report in 2018. As a result of follow-up work completed in 2019, one 2015 report recommendation was redirected from ONB to ECO.
- 4.163 In our current year follow-up work, we noted ONB has made improvements in the provision of key information to Cabinet for decision-making, such as financial statements, quantification of risks and rewards, comparisons to industry, and ratio analysis. Policies have also been expanded around support required for the value of security on loans and guarantee agreements.
- **4.164** Of note are two recommendations from the 2015 Chapter. We recommended:
  - "Where it would improve the security taken by the Province on loan agreements, we recommend the Department seek an independent assessment of assets when assets are provided as security on loan or guarantee agreements, especially where the value is significant. Should further financial assistance be requested, the Department should reassess the value of these assets as this may affect the realizable value of the security" and
  - "When personal guarantees are provided, we recommend the Province ensure there is adequate evidence to support the value of the personal assets such that there is sufficient net worth to safeguard taxpayers' money."

While we found ONB had provided evidence that these recommendations had been recently implemented, we found no evidence they were applied retroactively to existing ONB files.

Financial assistance to industry: 86% of our recommendations have been implemented

- 4.165 Our current follow-up on both the 2015 and 2017 chapters found 24 of 28 total recommendations from both chapters to ONB and ECO have been implemented. Of the four remaining recommendations:
  - One 2015 ONB recommendation remains not implemented;
  - One 2015 ECO recommendation remains not implemented; and
  - Two 2017 ONB recommendations remain not implemented.

We will address these four outstanding recommendations below.

that Cabinet rationalize the number of provincial entities that provide financial assistance to industry 4.166

- 166 In 2015, we recommended that "as an efficiency measure and to streamline administration, the Department of Economic Development make recommendations to Cabinet to rationalize the number of provincial entities that provide financial assistance to industry." This recommendation was redirected to ECO in 2019.
- **4.167** In its 2021 update, ECO indicated that this recommendation is not fully implemented, noting that "GNB has developed an investment criteria framework to be applied when providing funding to for-profit organizations in three departments as a pilot. It is anticipated that it will be rolled out to remaining departments, where applicable, depending on the outcomes of the pilot."
- **4.168** As the recommendation was self-reported by ECO as not implemented, we did not perform a detailed review over its status, though we recognize efforts made to standardize and centralize the provision of financial assistance to industry.

ONB should report annually on the actual performance of assistance to industry for the past 10 years

- 4.169 In 2015, we recommended that ONB "annually track and report the 10-year history of actual performance of assistance provided to industry, based on the 2010 analysis performed by the Office of the Comptroller."
- **4.170** In its 2021 update, ONB indicated that "ONB has completed the analysis of the actual performance of assistance provided to industry, and it is now reported on ONB's website."

- 4.171 Our review determined that ONB has not fully implemented this recommendation. Our past endeavours to follow-up on the implementation of this recommendation noted that the reporting on historical performance on ONB's website presents average indirect revenues generated per \$1 invested over 10 years in a broad range, making it difficult to interpret and assess the success of assistance. This provides limited value as it is too broad and difficult to understand for the average user.
- **4.172** We observed that the most recent report available on ONB's website is in the same format, and as such, has the same issues with breadth and understandability.
- **4.173** Through our discussions with ONB, we noted that ONB is undertaking a project to develop a new performance reporting model with a goal to present data that is more detailed, while also more understandable to the public.
- **4.174** While we are pleased to see that work is underway in regards to this recommendation, we cannot assess the merits of the new model at this time, and as such, cannot assess whether its outputs and ONB's subsequent reporting, will achieve the intent of the recommendation.

ONB should ensure sufficient review of documentation for performance bonds or funds in trust, prior to disbursement

- 4.175 In 2017, we recommended that "for performance bonds or funds placed in trust, Opportunities NB structure the release of such funds such that sufficient supporting documentation is obtained and reviewed for authenticity and legitimacy prior to authorizing the disbursement of funds."
- **4.176** In its 2021 update, ONB indicated that they would implement this recommendation "for all future performance bond and in-trust arrangements."
- **4.177** Per our discussions with ONB, there have been no such arrangements with performance bonds or funds placed in trust since the 2017 report was released. As such, since we were not able to observe and assess implementation, our review determined that this recommendation is not implemented.
- **4.178** ONB notes that they have no plans to enter into such an arrangement and that "if performance bonds or in-trust arrangements were requested in the future, [they] would most likely deny the request." However, we noted that there

are no polices or process documentation prohibiting such arrangements or regulating them, should they arise.

Management and shareholders should be required to declare recent dividends, salaries or bonuses in applications for assistance

- 4.179 In 2017, we recommended that "where the financial assistance requested is significant and is considered high risk, we recommend management and shareholders be required to make a declaration pertaining to dividends, salaries, bonuses (or other) as needed, as part of the application process, such as:
  - Salaries to key executives for the past three to five years;
  - Salaries, dividends and bonuses to shareholders and family members for the past three to five years;
  - Transfers to related/associated/affiliated companies in the past three to five years;
  - Details of shareholder account activity during the past three to five years; and
  - Details of dividends, share redemptions and changes in share capital in the past three to five years."
- **4.180** In its 2021 update, ONB noted that "ONB agrees with this recommendation and currently reviews payment history to related parties/entities." They also noted that a formalized high-risk checklist is in use, identifying additional requirements for high-risk loans.
- 4.181 Our review determined that this recommendation has not been implemented. While we were able to observe the high-risk checklist in use, and noted that it included a requirement to obtain management and shareholder declarations on the above listed items, we observed that ONB indicated that the requirement was satisfied through externally reviewed financial statements.
- **4.182** While externally reviewed financial statements contain key information on related party transactions, they do not capture a three to five year history on the transactions, and do not provide sufficient information on other items of interest, such as details of salaries and bonuses paid to key executives.
- 4.183 We note that the file we reviewed represented the restructuring of an existing loan for an entity with whom the Province has a longstanding relationship. As such, ONB also noted that payment histories and management salaries are reviewed annually through compliance mechanisms. Though we find that this is a good practice, it does not

address risks in the decision-making regarding the provision of financial assistance.

The majority of our recommendations have been implemented

4.184 Overall, we found that the majority of these recommendations to ONB and ECO have been implemented, and that progress has been made towards implementing the rest.

### Finance and Treasury Board – Public Debt

#### **Background**

- 4.185 In December 2015 our office examined the public debt management practices at the Department of Finance, now the Finance and Treasury Board (FTB). Effective public debt management is the cornerstone of financial stability and sustainable fiscal policy. Without prudent debt management practices, the public debt portfolio of the Province of New Brunswick can generate substantial risk to the Province's financial stability.
- **4.186** The Province issues securities (direct debt) such as treasury bills and domestic or foreign bonds to fund the Province of New Brunswick's financial requirements. The Province also has other financial liabilities such as capital leases and guarantees.
- 4.187 We concluded in December 2015 that there was no immediate risk of default on New Brunswick public debt. Two important indicators associated with the provincial level of debt (interest costs to revenue and Debt-to-GDP) were reasonably in line with other provinces in Canada. The costs of servicing public debt have been relatively stable, due to the low interest rate environment and FTB's low risk debt management policies.
- **4.188** However, the Province could potentially face higher debt levels in the future, depending on a variety of risk factors including the economic growth rate in New Brunswick, the level of provincial revenue, and the aging population.

#### **Audit Objectives**

- **4.189** Our audit objective was:
  - To determine if FTB follows a prudent debt management practice to mitigate risks associated with public debt.

#### **Audit Conclusions**

- **4.190** In our 2015 work, we reviewed FTB's financial risk framework and concluded that:
  - FTB had no comprehensive debt management strategy;
  - the Province's risk tolerance had not been established;
  - FTB conducted sensitivity analyses but not full stress tests;
  - the legislative framework for debt management was sound; and
  - FTB's debt management objectives and targets were not publicly reported.

Prudent debt management practice: 25% of our recommendations have been implemented

- **4.191** Our work resulted in eight recommendations made to FTB. Two of the eight recommendations have been implemented. In line with our recommendations, FTB formed an independent Risk Management Committee (the committee).
- **4.192** The Committee is made up of the Comptroller, the Deputy Minister of FTB and a senior financial officer of the Province who is not an employee of the Treasury Division, with meetings to be held no less than once annually. The committee had met once in 2019, with the planned 2020 meeting cancelled due to Covid-19.
- **4.193** In its 2019 meeting, the committee developed a policy that sets limits and authorities for borrowing and investing related transactions.
- **4.194** FTB agreed with four other recommendations but has not yet implemented them and has disagreed with two others. The status of those recommendations is discussed below.

FTB should develop a comprehensive debt management strategy

- **4.195** We recommended FTB "develop a comprehensive debt management strategy and present it to Cabinet for approval."
- **4.196** In its 2021 response, FTB indicated its plans to address this recommendation in the 2021-2022 fiscal year through the Risk Management Committee. However, at this time the recommendation is not implemented.

FTB should establish the Province's risk tolerance

**4.197** We recommended that FTB "establish the Province's risk tolerance in terms of an acceptable dollar variation

from the budget of servicing public debt due to financial markets movement."

**4.198** In its 2021 response, FTB indicated its plans to address this recommendation in the 2021-2022 fiscal year through the Risk Management Committee. We conclude that this recommendation is not yet implemented.

## FTB should conduct a full stress test of the debt portfolio

- **4.199** We recommended FTB "regularly conduct a full stress test of its debt portfolio, based on the economic and financial shocks to which the Province is potentially exposed."
- **4.200** In its 2021 response, FTB indicated that this recommendation was implemented and provided evidence of enhancement of its existing stress test through the addition of a second metric an increase in borrowing by \$300 million, which is equal to the size of one typical domestic bond issue. We do not feel that a stress test on only two factors is sufficient to simulate the economic and financial shocks the Province may face.
- **4.201** However, FTB disagrees with the position that the current stress test is insufficient and considers it impractical to add other metrics, specifically those stress-testing for economic shocks.
- **4.202** As FTB disagrees with our recommendation for a full stress test, we have assessed it as not implemented.

### FTB should clearly state 4.203 which debt products are pallowable

- **4.203** We recommended FTB "clearly state in its borrowing policies which debt products may be issued by the Province and which may not."
- **4.204** In its 2021 update, FTB indicated that the recommendation has been implemented and that the Risk Management Committee has developed and approved the Allowable Debt Products policy. The policy provides a list of financial transactions that the Treasury Division may enter into or carry out and a list of currencies.
- **4.205** Our review determined that the policy did not specify which debt products the Treasury Division is not approved to obtain or issue. This makes the list of allowable debt products too broad to avoid the risk that a decision will be made to enter a debt arrangement that is inconsistent with the FTB's low risk approach.

- **4.206** FTB felt that adding further restrictions on what products can and cannot be issued would be counterproductive.
- **4.207** While we recognize that it may not be a best practice to proscribe debt products in legislation, this does not preclude FTB from developing internal policies to correspond with a low-risk approach.
- **4.208** As FTB disagrees with our recommendation, we have assessed it as not implemented.

FTB should publicly report on debt management objectives and indicators

- **4.209** We recommended FTB should "publicly report the government's debt management objectives, guidelines, and strategies, as well as medium-term financing needs and targets, in terms of debt composition, average maturity, and other indicators."
- **4.210** In its 2021 response, FTB indicated its plans to address this recommendation in the 2021-2022 fiscal year through the Risk Management Committee. We conclude that this recommendation is not yet implemented.

FTB should report on projected performance and cost of debt

- **4.211** We recommended FTB "should provide the public with information on the projected future performance of the Province's debt portfolio, including its cost of debt."
- **4.212** In its 2021 response, FTB indicated its plans to address this recommendation in the 2021-2022 fiscal year through the Risk Management Committee. We conclude that this recommendation is not yet implemented.
- 4.213 Progress has been made on key recommendations such as the creation of a Risk Management Committee. However, we are disappointed FTB has not yet implemented six of the eight recommendations. We encourage FTB, through the Committee, to continue to implement the remaining recommendations.

### Department of Transportation and Infrastructure – Centennial Building

#### Background

- **4.214** The Centennial Building, located at 670 King Street, Fredericton, was built in 1966. The building is situated in downtown Fredericton, adjacent to the Legislature. It was intended to centralize government functions and locate departments in close proximity to the Legislature.
- **4.215** Chancery Place, located at 675 King Street, was built to either replace the Centennial Building or allow it to be fully refurbished. However, after Chancery Place opened, we noted that the Centennial Building continued to be partially occupied by government employees and no demolition or refurbishment of the building took place.
- **4.216** We noted the Centennial Building had exceeded the limit of its useful life. It required complete renovation if it was to serve as a safe and secure location.
- **4.217** We also noted, in December 2015, that there was no overall strategy for office space in the City of Fredericton, although a draft policy was put forward by the Department of Transportation and Infrastructure (DTI) in 2010.
- **4.218** In 2015, we conducted work on The Centennial Building as a means to review the Province's management of a critical infrastructure asset.

#### Audit Objectives

**4.219** Our objectives were to report on government infrastructure planning for the Centennial Building in Fredericton, associated financial impacts on provincial taxpayers, and the current status of the facility.

#### **Audit Conclusions**

- **4.220** From our 2015 work, we concluded that:
  - Government has not followed a long-term infrastructure plan in management of government office space;
  - Government focused on short-term decisions;
  - At that point, there had been nine years of government indecision on the future of the Centennial Building, costing millions of taxpayer dollars.

All remaining recommendations on the Centennial Building have been implemented

- **4.221** Our work resulted in five recommendations to DTI. Three of these recommendations are no longer applicable due to the sale of the Centennial Building, announced in December 2019. The remaining two recommendations have been implemented.
- **4.222** Overall, we are pleased that DTI has responded to all of the relevant recommendations that were made in the 2015 report through the implementation of policies surrounding the allocation and acquisition of office space and the disposal of real property.

## Appendix I 2021 Follow-up Objective and Scope

For 2021, we completed a limited assurance attestation engagement on the status of certain audit recommendations included in our 2015 through 2017 Reports of the Auditor General of New Brunswick. Recommendations made to departments, commissions, and Crown agencies as a result of our financial audit work are followed-up annually as part of our financial audit process and are not discussed in this chapter.

Our usual practice is to track the status of our performance audit recommendations for four years after they first appear in the Report of the Auditor General, starting in the second year after the original Report. In 2019, we modified our process to examine two financial assistance files which represented significant exposure to the Province. As a result, no follow-up verification was performed in 2019, however self-reported implementation data was included in our 2019 chapter.

The Covid-19 pandemic disrupted government operations across the province. We used a modified approach to follow up this year to ensure the health and safety of our staff and the auditees, and to minimally disrupt departments that have increased responsibilities during the pandemic. For this 2021 Report, we are tracking progress on performance audit recommendations from 2015, 2016, 2017, 2018 and 2019, with verification performed for eight chapters as described in the introduction.

Our objective is to determine the degree of progress departments, commissions and Crown agencies have made in implementing our recommendations. We assess their progress as either implemented, not implemented, disagreed with, or no longer applicable.

To prepare this chapter, we request written updates from the respective departments, commissions, and Crown agencies. They provide their assessment of the status of each performance audit recommendation. In addition, departments, commissions, and agencies also add any comments they believe are necessary to explain the rationale for their assessment. We received all updates requested.

We conducted our work in accordance with the Canadian Standard on Assurance Engagements (CSAE) 3000 – Attestation Engagements Other than Audits or Reviews of Historical Financial Information set out by the Chartered Professional Accountants of Canada.

We apply Canadian Standard on Quality Control 1 and, accordingly, maintain a comprehensive system of quality control, including documented policies and procedures regarding compliance with ethical requirements, professional standards, and applicable legal and regulatory requirements.

Conclusion on completed recommendations – Based on the limited assurance procedures performed and evidence obtained, no matters have come to our attention to cause us to believe the status of the recommendations reported as complete have been materially misstated. Additional information provided in this report is not intended to take away from our overall conclusion.

## Appendix II

## Status of Performance Audit Recommendations Followed Up in 2021 as Reported by Departments, Commissions or Agencies

Department/				%					
Commission/ Agency	Subject	Year	Total	Implemented	Agreed/Not implemented	Disagreed	No longer applicable/Not determinable	Implemented	
Finance & Treasury Board	Public Debt	2015	8	2	4	2	0	25%*	
Health			2	2	0	0	0	100%	
Horizon Health Network	Infection Prevention and Control in	2015	9	9	0	0	0	100%	
Vitalité Health Network	Hospital		10	10	0	0	0	100%	
Opportunities NB	Financial Assistance	0045	17	16	1	0	0	94%*	
Executive Council Office	to Atcon Holdings Inc. and Industry	2015	2	1	1	0	0	50%*	
Transportation and Infrastructure	Centennial Building	2015	5	2	0	0	3	100%*	
Legal Aid Services Commission	Public Trustee Services	2016	10	6	4	0	0	60%	
Justice and Public Safety	Meat Safety - Food	2016	2	1	1	0	0	50%	
Health	Premises Program		21	18	3	0	0	86%	
SNB	Advisory Services	2017	3	2	1	0	0	67%*	
Social Development	Contract	2017	13	5	8	0	0	38%*	
School Districts			14	10**	4	0	0	71%*	
EECD	School District Purchase cards	2017	2	0	2	0	0	0%*	
Finance & Treasury Board			2	2	0	0	0	100%*	
Environment & Local Government	Olimente Ohanara	2047	5	2	3	0	0	40%*	
NB Power	Climate Change	2017	3	2	1	0	0	67%*	
Opportunities NB	Financial Assistance	0047	8	6	2	0	0	75%*	
Executive Council Office	to Atcon: Unanswered Questions	2017	1	1	0	0	0	100%*	
Service New Brunswick			22	16	6	0	0	73%*	
Executive Council Office	Service New Brunswick Property	2017	1	0	1	0	0	0%*	
Finance & Treasury Board	Assessment Services		2	0	1	1	0	0%*	
Post-Secondary Education, Training and Labour	WSNB - Phase I - Governance	2018	7	7	0	0	0	100%	

Department/				Perfor	mance Audit Reco	ommendation	s	9/
Commission/ Agency	Subject	Year	Total	Implemented	Agreed/Not implemented	Disagreed	No longer applicable/Not determinable	% Implemented
Executive Council Office	WSNB - Phase I -	2040	1	1	0	0	0	100%
WorkSafeNB	Governance	2018	12	8	4	0	0	67%
Health	Addiction and Mental Health Services in		13	5	8	0	0	38%
Public Safety	Provincial Adult Correctional Institutions	2018	12	5	7	0	0	42%
Education and Early Childhood Development	Improving Student Performance - A NB Challenge	2018	14	13	1	0	0	93%
WorkSafeNB	WSNB - Phase II - Management of Injured Workers' Claims	2018	29	20	9	0	0	69%
Executive Council Office	Follow up chapter	2018	2	1	1	0	0	50%
Health	Medicare Cards	2019	16	2	14	0	0	13%
Transportation and Infrastructure	Outsourcing of Highway Maintenance and Construction Work	2019	7	7	0	0	0	100%
Finance & Treasury Board	Overdue Property Tax: Collections and Forgiveness	2019	6	6	0	0	0	100%
Executive Council Office	City of Saint John Funding Agreement -	2019	5	5	0	0	0	100%
Finance & Treasury Board	Special Review	2019	2	1	1	0	0	50%
Post-Secondary Education, Training and Labour	Provincial Funding to Universities and MCFT	2019	10	6	4	0	0	60%
Legislative Assembly	IWOF I		1	1	0	0	0	100%
Social Development	Group Homes and Specialized Placements	2019	16	3	13	0	0	19%
	Total		315	204	105	3	3	65%

 $\it N/A$  are eliminated when calculating the % implemented.

<sup>\*</sup> Implementation status as verified by AGNB in 2021.

<sup>\*\*</sup>One district implemented 10 of 14 recommendations. The other six districts implemented 11 of 14 recommendations.

### Appendix III

# Summary of Significant Projects Conducted in Departments and Crown Agencies over the Past Ten Years

The following is a list of value-for-money projects reported in a separate chapter of our annual Reports over the last ten years, organized by department and agency. The year of reporting is in brackets following the subject of the projects. The list is organized using the current name of the department or agency, even though in some cases the project was conducted prior to government reorganization.

#### Department of Agriculture, Aquaculture and Fisheries

#### **Agricultural Fair Associations (2016)**

This chapter examines whether there is adequate government oversight of New Brunswick Agricultural Associations.

#### **Department of Education and Early Childhood Development**

#### School Infrastructure Planning (2020)

This chapter presents findings and observations regarding the School Infrastructure Planning at the Department of Education and Early Childhood Development and School Districts. It examines capital funding decisions, capital improvement projects' prioritization process, and quality of the data used for the capital funding decisions.

#### **Student Performance: A New Brunswick Challenge (2018)**

This chapter reports observations, findings and recommendations regarding the Department's management of student performance in reading, math and science, which is measured through provincial assessments. It examines whether the Department sets goals for student performance, monitors, improves and publicly reports on student performance. It covers both the Anglophone and Francophone education sectors and includes all seven school districts.

#### **School District Purchase Cards (2017)**

This chapter examines the use of purchase cards by school districts after we identified risks associated with the use of purchase cards through our financial audit work, which highlighted numerous control weaknesses in the purchase card procedures.

#### Department of Environment and Local Government

#### Climate Change (2017)

In April 2016 all Auditors General across Canada agreed to undertake work on their provinces' and territories' climate change initiatives. This work will then be summarized in a report to the Parliament in early 2018. The overall objective of this initiative was to work together to determine the extent to which federal, provincial and territorial governments in Canada are

meeting commitments to reduce greenhouse gas (GHG) emissions and to adapt to climate change.

#### **Solid Waste Commissions (2012)**

This chapter examines the governance, accountability and financial management of the twelve provincial solid waste commissions. It also addresses the Province's involvement in reducing the impacts of solid waste on the environment.

#### **Wastewater Commissions (2011)**

This chapter examines the governance, accountability and financial practices of the three largest wastewater commissions: the Greater Moncton Sewerage Commission, the Greater Shediac Sewerage Commission and the Fredericton Area Pollution Control Commission. The report addresses concerns with respect to board governance, accountability and questionable financial practices of the Greater Moncton Sewerage Commission.

#### **Executive Council Office**

#### Risks Exist in Government's Oversight of Crown Agencies (2021)

This chapter examines the effectiveness of government oversight with respect to Crown agencies and reports on compliance by Crown agencies with the *Accountability and Continuous Improvement Act* and the *Regional Health Authorities Act*.

#### **Auditor General Access to Vestcor Significantly Limited (2020)**

This chapter reports on Vestcor's position with respect to publicly accountable oversight and its restriction of the Auditor General's access to information to perform her duties. In contrast, the Auditor General had full access to audit Vestcor's predecessor, the New Brunswick Investment Management Corporation. Vestcor currently manages over \$18 billion in public sector funds.

#### Follow-Up Chapter (2018)

At the conclusion of 2018 Volume 2, Chapter 4, a review found inconsistent reporting by departments and Crown agencies in annual reports as compared with the *Annual Report Guidelines* issued by the Executive Council Office. Recommendations were issued to encourage consistency and transparency in reporting the status of our recommendations.

## Constituency Office Costs for Members of the Legislative Assembly and Executive Council (2011)

This chapter reports observations, findings and recommendations regarding Members' constituency office costs with respect to the authority and management by both the Office of the Clerk of the Legislative Assembly and departments. It identifies positive features, as well as issues that need improvement to ensure proper stewardship and accountability.

#### **Department of Finance**

#### Overdue Property Tax: Collections and Forgiveness (2019)

This chapter examines the Department of Finance's activity in meeting its responsibilities and utilizing its authority granted under the *Real Property Tax Act* and *Financial Administration Act* in collecting overdue property tax and in forgiving property tax debt.

#### **Agricultural Fair Associations (2016)**

This chapter examines whether there is adequate government oversight of New Brunswick Agricultural Associations.

#### **Atlantic Lottery Corporation (2016)**

This volume examines whether Atlantic Lottery Corporation('s):

- governance structures and processes create a framework for effective governance and are working well;
- executive and employee compensation and benefits are appropriately managed;
- travel, hospitality, and board expenses are managed in a transparent manner that promotes the appropriate use of shareholder money;
- significant contracts are monitored to ensure services are received, and payments made, in accordance with contract terms;
- significant contracts are effective in meeting its objectives and achieving enterprise value;
   and
- procures required services in an efficient and economical manner.

#### Public Debt (2015)

This chapter describes the public debt situation in New Brunswick in comparison with other Canadian provinces. It determines if the Department of Finance follows a prudent debt management practice to mitigate risks associated with public debt.

#### **Collection of Accounts Receivable (2013)**

This chapter provides information on provincial policies and initiatives currently underway to improve the collection of accounts receivable, and our comments relating to those policies and initiatives.

#### **Department of Government Services (Service New Brunswick)**

#### **Procurement of Goods and Services – Phase 1 (2013)**

This chapter examines whether public purchasing practices used by the Department comply with key components of the regulatory framework and best practices, and if it publicly reports on the effectiveness of the procurement function.

#### **Department of Health**

#### **Electronic Medical Records (2020)**

This chapter examines the implementation of the Electronic Medical Records integrated system, intended to capture doctor visits and prescriptions, allow access to lab results and provide strategic information to assist in the planning and design of an efficient and effective health system. It reports that the program did not achieve its intended outcomes: despite the expenditure of over \$26 million by the Province, less than half of eligible physicians adopted the system.

#### **Ambulance Services (2020)**

This chapter presents findings and observations regarding the Ambulance Services at the Department of Health and EM/ANB Inc. It examines the legislative framework and governance

structure of EM/ANB, as well as the oversight provided by the Department of Health of ambulance services. It also reviews the effectiveness of the contract structure between the Department and Medavie Health Service New Brunswick.

#### **Medicare Cards (2019)**

This chapter determines if the Department of Health has process and controls to ensure only eligible residents are issued a Medicare card, and whether the security and privacy of cardholder's information is protected.

#### Addiction and Mental Health Services in Provincial Adult Correctional Institutions (2018)

This chapter examines whether the Department of Health and the Department of Justice and Public Safety deliver addiction and mental health services to provincial correctional institution inmates to improve health outcomes and contribute to safer communities.

#### **Meat Safety – Food Premises Program (2016)**

This chapter determines if the Department of Health monitors and enforces compliance with the legislation, regulations and policies in place to ensure the safety of meat for public consumption.

#### **Nursing Homes (2016)**

This chapter provides information on the current status of nursing homes. It looks at the current situation in the province concerning nursing homes and the capacity within the system to meet the growing demand for services.

#### **Infection Prevention and Control in Hospitals (2015)**

This chapter determines if the Department of Health and the Regional Health Authorities have an infection prevention and control program to protect people from hospital-acquired infections.

#### **Medicare - Payments to Doctors (2012)**

This chapter examines whether the Department of Health is maximizing its recovery of incorrect Medicare payments to doctors, through the practitioner audit function. It also highlights unusual items that warrant further investigation by the Department.

#### EHealth – Procurement and Conflict of Interest (2012)

This chapter examines the government procurement policy for purchases of services related to the E-Health initiative. It also examines whether a conflict of interest exists in the use of consultants.

#### **Department of Justice and Public Safety**

#### Addiction and Mental Health Services in Provincial Adult Correctional Institutions (2018)

This chapter examines whether the Department of Health and the Department of Justice and Public Safety deliver addiction and mental health services to provincial correctional institution inmates to improve health outcomes and contribute to safer communities.

#### **Public Trustee Services (2016)**

This chapter examines whether the Public Trustee properly safeguards and administers client assets held in trust, whether the Public Trustee's processes for making care decisions on behalf of its clients are in accordance with legislation and policies, and whether the Public Trustee publicly reports on the performance of its services.

#### **Agricultural Fair Associations (2016)**

This chapter examines whether there is adequate government oversight of New Brunswick Agricultural Associations.

#### **Legislative Assembly**

## Constituency Office Costs for Members of the Legislative Assembly and Executive Council (2011)

This chapter reports observations, findings and recommendations regarding Members' constituency office costs with respect to the authority and management by both the Office of the Clerk of the Legislative Assembly and departments. It identifies positive features, as well as issues that need improvement to ensure proper stewardship and accountability.

#### **Department of Natural Resources and Energy Development**

#### Timber Royalties, Follow-Up from 2008 (2020)

This chapter presents an update on recommendations from 2008. It examines the Crown timber royalty rate-setting process and the application of rates under the *Crown Lands and Forests Act*.

#### Silviculture (2015)

This chapter determines whether the Department is meeting its responsibilities to enhance the quality and quantity of future timber supply through silviculture and acquires silviculture services with due regard for economy and efficiency.

#### **Private Wood Supply (2015)**

This chapter determines whether the Department is meeting its responsibilities respecting timber supply from private woodlots and if the New Brunswick Forest Products Commission provides adequate oversight of Forest Products Marketing Boards.

#### Department of Post-Secondary Education, Training and Labour

#### Covid-19 Funding – New Brunswick Workers' Emergency Income Benefit (2021)

This chapter examined the oversight and monitoring of the program developed to provide bridge funding for those whose income was affected by pandemic closures until the Federal employment program launched.

## Provincial Funding to Universities and Maritime College of Forest Technology (MCFT) (2019)

This chapter reports findings and observations regarding the allocation and monitoring of provincial funding to universities and MCFT. It reviewed MOU the Province has with universities which sets accountability requirements, funding formula, and PETL public reporting on outcomes of funding provided to universities.

#### **Department of Social Development**

#### **Update on Nursing Home Planning and Aging Strategy (2020)**

This chapter presents an update on the progress of implementation of recommendations from 2016 work on nursing home planning and aging strategy. It examines continuing concerns about growing unsustainable costs, aging nursing home infrastructure requiring significant investment in maintenance, repair and renewal, long waiting lists, increased pressure on hospital beds and limited public reporting on the status of nursing home capacity.

#### **Group Homes and Specialized Placements (2019)**

This chapter assesses the Department of Social Development's management of placement and care of children in group homes and specialized placements. It examined the Department's planning for the child in care placements, group home capacity in the Province, and care plans for children against the Department's standards.

#### **Advisory Services Contract (2017)**

This chapter evaluated the effectiveness of specific Department of Social Development contract management practices in procuring, administering, and measuring results of a significant consulting contract for advisory services.

#### **Nursing Homes (2016)**

This chapter provides information on the current status of nursing homes. It looks at the current situation in the province concerning nursing homes and the capacity within the system to meet the growing demand for services.

#### Foster Homes (2013)

This chapter examines whether the Department complies with its documented foster home standards, and if it publicly reports on the effectiveness of its Children's Residential Services program.

#### **CMHC Social Housing Agreement (2011)**

This chapter examines the future of the financial impact to the Province due to the decline of funding under the CMHC Social Housing Agreement; and assesses whether the Department managed and administered the programs in accordance with four key agreement requirements.

#### **Department of Transportation and Infrastructure**

#### **Outsourcing of Highway Maintenance and Construction Work (2019)**

This chapter examined the decision-making process followed by the Department of Transportation and Infrastructure to outsource highway maintenance, construction and procurement of related equipment to determine if it was evidence based.

#### **Centennial Building (2015)**

This chapter reports on government infrastructure planning for the Centennial Building in Fredericton, associated financial impact on provincial taxpayers, and the current status of the facility.

#### **Provincial Bridges (2013)**

This chapter examines whether the Department performs bridge inspections in accordance with accepted professional standards and used the inspection results to identify and prioritize necessary

capital maintenance and other remedial measures. The chapter also examines whether the Department maintains the service level of its bridge inventory based on a long term least life cycle cost approach, and whether it publicly reports on the condition of designated Provincial bridges and the effectiveness of its bridge inspection activities.

#### **Premixed Asphalt Procurement (2013)**

This chapter discusses our planned project to determine if the Department's exempt purchases of pre-mixed asphalt are being made with due regard of economy and transparency, and the reasons why we chose to temporarily defer this project.

#### **Capital Maintenance of Highways (2012)**

This chapter examines whether capital road repairs, identified as necessary by the Department, are made on a timely basis.

## Public-Private Partnership: Eleanor W. Graham Middle School and Moncton North School (2011)

This chapter examines the process for identifying the two school project as potential P3 agreements and evaluates the value for money assessment on which the Department's decision to recommend the P3 approach for the two school project was based.

#### **Government-wide projects**

#### Office of the Chief Information Officer

#### **Data Centre Power Interruption (2014)**

This chapter examines the events and circumstances surrounding the data centre outage of June 9, 2014. It reports findings on the impact to government operations and the level of emergency preparedness of IT operations. It provides recommendations on improvements to business continuity and disaster recovery planning as well as defining roles and responsibilities of those involved in providing IT services.

#### **Legal Aid Services Commission**

#### **Public Trustee Services (2016)**

This chapter examines whether the Public Trustee properly safeguards and administers client assets held in trust, whether the Public Trustee's processes for making care decisions on behalf of its clients are in accordance with legislation and policies, and whether the Public Trustee publicly reports on the performance of its services.

#### Crown Agency and Crown Corporation Projects

#### **New Brunswick Lotteries and Gaming Corporation**

## Atlantic Lottery Corporation – Joint Follow-up of the 2016 Recommendations to the Atlantic Lottery Corporation (2019)

This was a joint follow-up report by the Auditors General of New Brunswick, Newfoundland and Labrador, Nova Scotia, and Prince Edward Island on the implementation status of the 25 recommendations made in their 2016 audit of the Atlantic Lottery Corporation (ALC). There were separate recommendations directed to the four shareholder governments, the board and management.

#### **Atlantic Lottery Corporation (2016)**

This volume examines whether Atlantic Lottery Corporation's:

- governance structures and processes create a framework for effective governance and are working well;
- executive and employee compensation and benefits are appropriately managed;
- travel, hospitality, and board expenses are managed in a transparent manner that promotes the appropriate use of shareholder money;
- significant contracts are monitored to ensure services are received, and payments made, in accordance with contract terms;
- significant contracts are effective in meeting its objectives and achieving enterprise value;
   and
- services are procured in an efficient and economical manner.

#### **NB** Power

#### **Debt Challenges (2020)**

This chapter examines the capital structure, or, the proportions of debt and equity at NB Power. The percentage of debt, which is not currently within legislated parameters, the corporation's debt to equity structure compared to other peer utilities in Canada, the risks related to this debt, and debt reduction within NB Power are covered within this report.

#### Climate Change (2017)

In April 2016 all Auditors General across Canada agreed to undertake work on their provinces' and territories' climate change initiatives. This work will then be summarized in a report to the Parliament in early 2018. The overall objective of this initiative was to work together to determine the extent to which federal, provincial and territorial governments in Canada are meeting commitments to reduce greenhouse gas (GHG) emissions and to adapt to climate change.

#### Point Lepreau Generating Station Refurbishment – Phase II (2014)

This chapter assesses the reasonableness of key project costs of the Point Lepreau Generating Station Refurbishment Project.

#### Point Lepreau Generating Station Refurbishment – Phase I (2013)

This chapter describes key aspects of NB Power's planning and execution of the Point Lepreau refurbishment and presents summaries of amounts making up the \$1.4 billion asset account and the \$1.0 billion deferral account related to the refurbishment.

#### **Opportunities NB**

#### **Funding for Rural Internet (2021)**

This chapter examines funding for expansion of rural access to modern high-speed internet to determine outcomes regarding affordable access and connectivity.

#### Financial Assistance to Atcon: Unanswered Questions (2017)

This chapter examines questions on the use of the funds received by Atcon and whether anyone benefited inappropriately from this money during the short timeframe between granting the company financial assistance and the placement of Atcon into receivership.

#### Financial Assistance to Atcon Holdings Inc. and Industry (2015)

This chapter assesses whether the government exercised due diligence in granting financial assistance to the Atcon group of companies and determines if provincial government organizations coordinate the provision of assistance to industry to limit provincial exposure. It also determines whether the Department has implemented recommendations made in previous performance audits of assistance it provides to industry as well as the effectiveness of the Department's public reporting of the financial assistance it provides.

#### **Regional Development Corporation**

#### **Funding for Rural Internet (2021)**

This chapter examines funding for expansion of rural access to modern high-speed internet to determine outcomes regarding affordable access and connectivity.

#### Regional Health Authorities – Horizon and Vitalité Health Networks

#### **Infection Prevention and Control in Hospitals (2015)**

This chapter determines if the Department of Health and the Regional Health Authorities have an infection prevention and control program to protect people from hospital-acquired infections.

#### Service New Brunswick

#### Residential Property Assessment – Special Examination (2017)

This chapter examines the circumstances related to inaccuracies and errors in Service New Brunswick's (SNB) calculation of real property assessment values for the taxation years 2011 through 2017.

#### **Agricultural Fair Associations (2016)**

This chapter examines whether there is adequate government oversight of New Brunswick Agricultural Associations.

#### **Data Centre Power Interruption (2014)**

This chapter examines the events and circumstances surrounding the data centre outage of June 9, 2014. It reports findings on the impact to government operations and the level of emergency preparedness of IT operations. It provides recommendations on improvements to business continuity and disaster recovery planning as well as defining roles and responsibilities of those involved in providing IT services.

#### WorkSafeNB

#### Phase I – Governance (2018)

This chapters determines if WorkSafeNB's framework is structured to enable the organization to meet it mandate, goals and objectives.

#### Phase II – Management of Injured Workers' Claims (2018)

This chapter presents findings and recommendations regarding WorkSafeNB's management of injured workers' claims. It examines whether WorkSafeNB has an effective claims management framework.

# Appendix IV Detailed Status Report of Recommendations Since 2015

Chapter Name	Department/ Agency	Year	Volume	Chapter	Par.	Recommendation	Self Reported Status
Financial Assistance to Atcon Holdings Inc. and Industry	Economic Development (Opportunities NB)	2015	1	2	38	We recommend the Department establish clear guidelines for applications for assistance with documented analysis maintained in the client file to ensure decisions are supported.	Implemented *
Financial Assistance to Atcon Holdings Inc. and Industry	Economic Development (Opportunities NB)	2015	1	2	39	We recommend the Department ensure all requests for assistance include an application properly prepared and signed as complete and accurate by the client.	Implemented *
Financial Assistance to Atcon Holdings Inc. and Industry	Economic Development (Opportunities NB)	2015	1	2	41	We recommend the Department establish minimum standards and criteria, such as number of jobs to be created or maintained per dollar advanced, for use in evaluating applications for assistance.	Implemented *
Financial Assistance to Atcon Holdings Inc. and Industry	Economic Development (Opportunities NB)	2015	1	2	45	We recommend the Department include a complete version of the most recent audited financial statements with Memorandums to Executive Council requesting financial assistance.	Implemented *
Financial Assistance to Atcon Holdings Inc. and Industry	Economic Development (Opportunities NB)	2015	1	2	57	We recommend the financial considerations included in the Memorandum to Executive Council clearly state the financial impact on the accounts of the Province, including the need for a provision for loss.	Implemented *
Financial Assistance to Atcon Holdings Inc. and Industry	Economic Development (Opportunities NB)	2015	1	2	61	To improve future economic development decision making, we recommend the Department quantify the risks and rewards to the Province in order to clearly establish and balance the value received for the output of funding and the risk assumed by the Province.	Implemented *

<sup>\*</sup> Denotes implementation status as verified by AGNB in 2021.

Chapter Name	Department/ Agency	Year	Volume	Chapter	Par.	Recommendation	Self Reported Status
Financial Assistance to Atcon Holdings Inc. and Industry	Economic Development (Opportunities NB)	2015	1	2	64	We recommend the Department establish guidelines for verification of claims and assumptions underlying projections included in applications for financial assistance.	Implemented *
Financial Assistance to Atcon Holdings Inc. and Industry	Economic Development (Opportunities NB)	2015	1	2	65	We recommend all claims of job creation or maintenance, in connection with the application, be made in writing, supported by documentation and signed by a company representative indicating the accuracy of the documentation and the company's commitment.	Implemented
Financial Assistance to Atcon Holdings Inc. and Industry	Economic Development (Opportunities NB)	2015	1	2	72	We recommend the Department, in collaboration with others, propose an update to the <i>Economic Development Act</i> and Regulation to clarify the authority to amend security.	Implemented
Financial Assistance to Atcon Holdings Inc. and Industry	Economic Development (Opportunities NB)	2015	1	2	82	Where it would improve the security taken by the Province on loan agreements, we recommend the Department seek an independent assessment of assets when assets are provided as security on loan or guarantee agreements, especially where the value is significant. Should further financial assistance be requested, the Department should reassess the value of these assets as this may affect the realizable value of the security.	Implemented *
Financial Assistance to Atcon Holdings Inc. and Industry	Economic Development (Opportunities NB)	2015	1	2	83	When personal guarantees are provided, we recommend the Province ensure there is adequate evidence to support the value of the personal assets such that there is sufficient net worth to safeguard taxpayers' money.	Implemented *
Financial Assistance to Atcon Holdings Inc. and Industry	Economic Development (Opportunities NB)	2015	1	2	85	We recommend the Department clearly identify companies and individuals involved in past defaults on government financial assistance as part of the Memorandum to Executive Council (MEC). Where there is a recommendation to approve assistance to such a company or individual, the justification should be clearly stated on the MEC.	Implemented *

<sup>\*</sup> Denotes implementation status as verified by AGNB in 2021.

Chapter Name	Department/ Agency	Year	Volume	Chapter	Par.	Recommendation	Self Reported Status
Financial Assistance to Atcon Holdings Inc. and Industry	Economic Development (Opportunities NB)	2015	1	2	95	We recommend the Department establish a limit on the amount of assistance/level of provincial exposure that can be granted to a single company or group of related companies.	Implemented *
Financial Assistance to Atcon Holdings Inc. and Industry	Economic Development (Opportunities NB)	2015	1	2	96	We recommend the Department implement a process whereby financial assistance to industry provided by all government departments/agencies is monitored to determine the extent of financial assistance granted by all agents in the government reporting entity.	Implemented *
Financial Assistance to Atcon Holdings Inc. and Industry	Executive Council Office	2015	1	2	97	We recommend, as an efficiency measure and to streamline administration, the Department of Economic Development make recommendations to Cabinet to rationalize the number of provincial entities that provide financial assistance to industry.	Not Implemented *
Financial Assistance to Atcon Holdings Inc. and Industry	Executive Council Office	2015	1	2	98	We recommend the Executive Council Office take responsibility for coordinating the implementation by all departments/agencies providing financial assistance to industry of recommendations of this report.	Implemented *
Financial Assistance to Atcon Holdings Inc. and Industry	Economic Development (Opportunities NB)	2015	1	2	113	We recommend the Department report both expected and actual results of job creation and job maintenance in their annual report.	Implemented *
Financial Assistance to Atcon Holdings Inc. and Industry	Economic Development (Opportunities NB)	2015	1	2	123	We recommend the Department annually track and report the 10-year history of actual performance of assistance provided to industry, based on the 2010 analysis performed by the Office of the Comptroller.	Not Implemented *
Financial Assistance to Atcon Holdings Inc. and Industry	Economic Development (Opportunities NB)	2015	1	2	127	We recommend the Department establish goals, objectives and measurable targets for its financial assistance to industry programs.	Implemented *

<sup>\*</sup> Denotes implementation status as verified by AGNB in 2021.

Chapter Name	Department/ Agency	Year	Volume	Chapter	Par.	Recommendation	Self Reported Status
Infection Prevention and Control in Hospitals	Horizon Health Network	2015	2	2	112	We recommend the Horizon and Vitalité Health Networks address deficiencies in infection prevention and control practices within their respective programs, including but not limited to those reported in Exhibit 2.9 such as:  • hand hygiene not done when required by policy, healthcare workers wearing rings and bracelets, areas with inadequate signage and gel;  • biomedical waste improperly stored; • overcrowding in hemodialysis and oncology areas whose patients have an increased risk of acquiring an infectious disease; • no cleaning between patients treated in the same chemotherapy chair; • isolation inadequacies (signage, carts supplies, use of personal protective equipment, etc.); • linen deficiencies (clean laundry arriving at hospitals without being	Implemented
	Vitalité Health Network				112	<ul> <li>Innen deficiencies (clean faundry arriving at hospitals without being properly covered, linen delivery trucks not properly cleaned, uncovered clean linen transported through the hospital, inadequate washing or replacing of the cloth cart covers protecting clean linen, excessive linen inventories, improper storage of clothing worn in the operating room, etc.);</li> <li>containers of disinfectant wipes left open;</li> <li>inadequate separation of clean and dirty items and storage space (clean linen stored in poor locations, inadequate separation within nursing units and Medical Device Reprocessing units, equipment and testing supplies stored in patient's washrooms, poor placement of soiled linen hampers, etc.);</li> </ul>	Implemented

Chapter Name	Department/ Agency	Year	Volume	Chapter	Par.	Recommendation	Self Reported Status
	Horizon Health Network					<ul> <li>(continued)</li> <li>permanent placement of patients in beds in the corridor;</li> <li>inadequate cleaning, labelling and</li> </ul>	Implemented
Infection Prevention and Control in Hospitals	Vitalité Health Network	2015	2	2	112	<ul> <li>storage of shared equipment;</li> <li>insufficient signage (public entrances) and labelling ("clean" and "soiled" items, storage areas, etc.); and</li> <li>construction areas not properly sealed-off from patient areas (with proper ventilation and signs restricting access).</li> </ul>	Implemented
Infection Prevention and		2015	2	2	113	We recommend the infection prevention and control professionals and all managers do regular "walk-arounds" observing for compliance with policies and standards, reporting deficiencies to	Implemented
Control in Hospitals	Vitalité Health Network	2013	2	_		the units/departments, and ensuring corrective action is taken by those units/departments. Deficiencies should be monitored and reported to appropriate committees and/or department heads.	Implemented
Infection Prevention and	Horizon Health Network	2015	2	2	114	In smaller hospitals without on-site managers, we recommend the infection prevention and control professional and unit/department managers perform site visits on a regular basis. These visits will	Implemented
Control in Hospitals	Vitalité Health Network	2013	5 2	2	114	provide the opportunity to better monitor the smaller facility. Also, it will provide staff members with the opportunity to ask questions and identify challenges with which they are dealing.	Implemented
Infection Prevention and Control in	Horizon Health Network	2015	2	2	115	We recommend the Horizon and Vitalité Health Networks enforce compliance with infection prevention and control policies	Implemented
Hospitals	Vitalité Health Network					infection prevention and control policies by all staff members, in all hospitals.	Implemented

Chapter Name	Department/ Agency	Year	Volume	Chapter	Par.	Recommendation	Self Reported Status
	Horizon Health Network					We recommend the Department of Health in consultation with the Horizon and Vitalité Health Networks develop a provincial infection prevention and control program and strategy for use in all	Implemented
Infection Prevention and Control in Hospitals	Vitalité Health Network	2015	2	2	146	New Brunswick hospitals. This should address both routine practices and additional precautions. The provincial program should include, but not be limited to, the following:  • documented provincial infection	Implemented
	Department of Health					<ul> <li>prevention and control policies, standards and practices;</li> <li>a strategy for monitoring compliance with infection control standards; and</li> <li>a comprehensive hand hygiene strategy.</li> </ul>	Implemented
Infection Prevention and	Horizon Health Network	2015	2	2	147	We recommend the Horizon and Vitalité Health Networks engage sufficient resources for their programs to ensure all	Implemented
Control in Hospitals	Vitalité Health Network	2013				zones have access to Infection Prevention and Control Professionals (ICPs), experts and administrative support.	Implemented
Infection Prevention and Control in Hospitals	Vitalité Health Network	2015	2	2	148	We recommend the Vitalité Health Network require their ICPs obtain specialized training in infection prevention and control.	Implemented
Infection	Horizon Health Network					We recommend the Horizon and Vitalité Health Networks address the inconsistencies within their respective programs, including but not limited to:	Implemented
Prevention and Control in Hospitals	Vitalité Health Network	2015	2	2	149	<ul> <li>inconsistencies in ICPs' knowledge of appropriate practices and standards;</li> <li>variations in the ICPs' work in different zones; and</li> <li>inconsistencies with isolation gowns.</li> </ul>	Implemented

Chapter Name	Department/ Agency	Year	Volume	Chapter	Par.	Recommendation	Self Reported Status
Infection Prevention and Control in Hospitals	Horizon Health Network	2015	2	2	190	We recommend the Horizon and Vitalité Health Networks improve monitoring for compliance with infection prevention and control standards, including the monitoring of routine practices. This should include, but not be limited to, establishing policies and procedures for:  • consistent unbiased hand hygiene auditing of appropriate quantity and including coverage of all areas in the hospitals;	Implemented
	Vitalité Health Network	2013	2	2	180	<ul> <li>auditing jewelry and nails of healthcare workers to ensure compliance with the hand hygiene policy;</li> <li>auditing of linen management, including delivery trucks;</li> <li>auditing of waste management, including all types of waste; and</li> <li>auditing of shared equipment (proper cleaning, storage, etc.).</li> </ul>	Implemented
Infection	Horizon Health Network		2			We recommend the Department of Health and/or the Regional Health Authorities enhance its public reporting on the	Implemented
Prevention and Control in	Vitalité Health Network	2015		2	202	effectiveness of its infection prevention and control program(s) by reporting on hand hygiene and other infection	Implemented
Hospitals	Department of Health					prevention and control program performance indicators.	Implemented
Public Debt	Finance and Treasury Board	2015	4	2	80	We recommend the Department develop a comprehensive debt management strategy and have it approved by Cabinet.	Not Implemented
Public Debt	Finance and Treasury Board	2015	4	2	94	We recommend the Department establish the Province's risk tolerance in terms of an acceptable dollar variation from the budget of servicing public debt due to financial markets movement.	Not Implemented
Public Debt	Finance and Treasury Board	2015	4	2	95	We recommend the Department form a risk committee independent of the Treasury Division to review and approve all risk management related policies.	Implemented *

<sup>\*</sup> Denotes implementation status as verified by AGNB in 2021.

Chapter Name	Department/ Agency	Year	Volume	Chapter	Par.	Recommendation	Self Reported Status
Public Debt	Finance and Treasury Board	2015	4	2	109	We recommend the Department regularly conduct a full stress test of its debt portfolio on the basis of the economic and financial shocks to which the Province is potentially exposed.	Not Implemented
Public Debt	Finance and Treasury Board	2015	4	2	123	We recommend the Department clearly state in its borrowing policies which debt products may be issued by the Province and which may not.	Not Implemented *
Public Debt	Finance and Treasury Board	2015	4	2	129	We recommend the Department document in its policy the limits and authorities for all levels of staff who can undertake borrowing and investing related transactions.	Implemented *
Public Debt	Finance and Treasury Board	2015	4	2	139	We recommend the Department publicly report the government's debt management objectives, guidelines, and strategies, as well as medium-term financing needs and targets, in terms of debt composition, average maturity, and other indicators.	Not Implemented
Public Debt	Finance and Treasury Board	2015	4	2	145	We recommend the Department provide the public with information on the projected future performance of the Province's debt portfolio, including its cost of debt.	Not Implemented
Centennial Building	Transportation and Infrastructure	2015	4	3	57	To facilitate a government decision on the future of the Centennial Building, we recommend the Department present government with an updated cost analysis of potential options for the facility, including the "do nothing" option.	N/A
Centennial Building	Transportation and Infrastructure	2015	4	3	58	We also recommend the Department implement a moratorium on new modifications, fit-ups and new occupants in the Centennial Building until a decision on its future has been made.	N/A
Centennial Building	Transportation and Infrastructure	2015	4	3	59	We further recommend the Department proceed immediately to implement government's chosen option for the facility.	N/A

<sup>\*</sup> Denotes implementation status as verified by AGNB in 2021.

Chapter Name	Department/ Agency	Year	Volume	Chapter	Par.	Recommendation	Self Reported Status
Centennial Building	Transportation and Infrastructure	2015	4	3	60	We recommend one central authority within government be assigned control over the provision and management of all government office space, with the mandate and authority to fully enforce office space allocation and acquisition policies.	Implemented *
Centennial Building	Transportation and Infrastructure	2015	4	3	61	We recommend, for future infrastructure projects, the Department request comprehensive approval from government, including any removal from service, disposal and or demolition of surplus infrastructure rather than having a piecemeal approval process not supported by the original business case.	Implemented *
Public Trustee Services	Legal Aid Services Commission	2016	1	3	39	We recommend the Public Trustee develop comprehensive policies and procedures for trust officers to assist trust officers in their work, to help in training new trust officers, and to ensure consistency of client files.	Implemented
Public Trustee Services	Legal Aid Services Commission	2016	1	3	40	We recommend the Public Trustee amend and implement the investment policy for client funds.	Implemented
Public Trustee Services	Legal Aid Services Commission	2016	1	3	41	We recommend the Public Trustee upgrade or replace its current case management information system in order to meet user needs.	Not Implemented
Public Trustee Services	Legal Aid Services Commission	2016	1	3	42	We recommend the Public Trustee review its insurance coverage to ensure client assets are adequately insured.	Implemented
Public Trustee Services	Legal Aid Services Commission	2016	1	3	43	We recommend the Public Trustee implement regular supervisory review of client files.	Implemented
Public Trustee Services	Legal Aid Services Commission	2016	1	3	44	We recommend the Public Trustee implement an internal audit function.	Not Implemented
Public Trustee Services	Legal Aid Services Commission	2016	1	3	50	We recommend the Public Trustee ensure guardianship officers sufficiently document the rationale for all personal care and healthcare decisions in the case management system.	Implemented

<sup>\*</sup> Denotes implementation status as verified by AGNB in 2021.

Chapter Name	Department/ Agency	Year	Volume	Chapter	Par.	Recommendation	Self Reported Status
Public Trustee Services	Legal Aid Services Commission	2016	1	3	59	We recommend the Public Trustee establish goals, objectives and measurable targets for its services, measure its performance against the targets and publicly report on its performance.	Not Implemented
Public Trustee Services	Legal Aid Services Commission	2016	1	3	60	We recommend the Public Trustee make available publicly all audited financial statements of Trusts under the Administration of the Public Trustee.	Implemented
Public Trustee Services	Legal Aid Services Commission	2016	1	3	69	We recommend the Public Trustee identify legislation changes needed to address the following, and work with the responsible department to implement them:  • lack of timeliness in obtaining authority to act as Public Trustee for a client;  • loss of authority upon death of a client;  • limitations in fees that can be charged to clients; and  • administration of unclaimed property.	Not Implemented
Meat Safety – Food Premises Program	Health	2016	3	2	54	We recommend the Department of Health ensure applicants for food premises licenses submit all required documentation and comply with the food premises standards prior to issuing a license.	Implemented
Meat Safety – Food Premises Program	Health	2016	3	2	65	We recommend the Department of Health implement procedures to identify illegal operators of food premises and then proceed to either license the operator or take enforcement actions to cease their operations. The procedures should be done on a regular basis and the results documented.	Implemented
Meat Safety – Food Premises Program	Health	2016	3	2	66	We recommend the Department of Health review all food premises licences to ensure the class is correct and the proper annual fee is being collected.	Implemented

Chapter Name	Department/ Agency	Year	Volume	Chapter	Par.	Recommendation	Self Reported Status
Meat Safety – Food Premises Program	Health	2016	3	2	69	We recommend the Department of Health fully implement its risk-based inspection strategy by ensuring staff follow the documented <i>Standard Operational Procedures</i> and properly complete a risk assessment, and update it annually, to determine the proper inspection frequency for food premises.	Implemented
Meat Safety – Food Premises Program	Health	2016	3	2	75	We recommend the Department of Health follow the documented <i>Standard Operational Procedures</i> (SOPs) and properly conduct inspections to monitor operators' compliance with the food premises standards.	Implemented
Meat Safety – Food Premises Program	Health	2016	3	2	76	We recommend the Department of Health properly document all inspections by accurately and neatly completing the <i>Food Premises Inspection Form</i> .	Implemented
Meat Safety – Food Premises Program	Health	2016	3	2	77	We recommend the Department of Health perform the required number of routine inspections each year (which is determined by assessing the risk of the food premises).	Implemented
Meat Safety – Food Premises Program	Health	2016	3	2	78	We recommend the Department of Health perform re-inspections on a timely basis to ensure violations of the food premises standards have been corrected.	Implemented
Meat Safety – Food Premises Program	Health	2016	3	2	85	As part of recommendation 2.75, we recommend the Department of Health ensure all inspectors wash their hands before beginning their inspection and record all violations on the inspection report.	Implemented
Meat Safety – Food Premises Program	Health	2016	3	2	86	We recommend the Department of Health enhance inspections by checking temperatures, sanitizing solution concentration, food safety training records, etc. and thoroughly reviewing operators' records required by the food premises standards.	Implemented

Chapter Name	Department/ Agency	Year	Volume	Chapter	Par.	Recommendation	Self Reported Status
Meat Safety –	Health	2016	3	2	87	We recommend the Department of Health encourage consistency between inspectors through such means as:  • providing refresher training on the SOPs;  • manifering compliance with the	Implemented
Food Premises Program	Public Safety		3	2	67	<ul> <li>monitoring compliance with the SOPs; and</li> <li>having regular meetings to discuss violations and food premises standards using professional judgment.</li> </ul>	Implemented
Meat Safety – Food Premises Program	Health	2016	3	2	92	We recommend the Department of Health explore the benefits of tracking and monitoring violations of the food premises standards to identify trends and target systematic corrective efforts. (For example, one region could pilot a project where violations are recorded on a spreadsheet and then analyzed to identify trends. If the exercise proves to be beneficial, a provincial system could be implemented.)	Implemented
Meat Safety – Food Premises Program	Health	2016	3	2	95	We recommend the Department of Health ensure proper procedures are consistently followed and documented when revoking a food premises licence.	Implemented
Meat Safety – Food Premises Program	Health	2016	3	2	102	There should be serious ramifications for food premise operators who repeatedly have their licence revoked. We recommend the Department of Health eliminate noncompliance by operators by implementing stronger enforcement actions, such as posting compliance status in premises' window clearly visible to the public, ticketing with fines, graduated licensing fees, etc.	Not Implemented
Meat Safety – Food Premises Program	Health	2016	3	2	110	We recommend the Department of Health enhance its public reporting of compliance with the food premises standards by:  • posting inspection reports for all food premises, and  • posting results of all inspections for the past two years.	Not Implemented

Chapter Name	Department/ Agency	Year	Volume	Chapter	Par.	Recommendation	Self Reported Status
Meat Safety – Food Premises Program	Health	2016	3	2	114	We recommend the Department of Health establish a standard method (to be used by all regional offices) for maintaining consistent, reliable and useful information for the food premises program including the following:  • directories of licensed food premises including their class, annual fee, assigned inspector, risk category, etc.; and  • information required by the <i>Standard Operational Procedures</i> , such as specific information on food premises relating to their risk assessment, "major" and "critical" violations, "management and employee food safety knowledge".	Implemented
Meat Safety – Food Premises	Health	2016	3	2	115	The current manual inspection system does not provide information needed by the Department. We recommend the	Not Implemented
Program	Public Safety					Department of Health explore what other provinces are doing in this regard and automate the inspection system.	Not Implemented
Meat Safety – Food Premises Program	Health	2016	3	2	125	We recommend the Department of Health implement quality assurance practices to ensure all risk areas covered by the <i>Food Premises Regulation</i> are subject to quality assurance monitoring.	Implemented
Meat Safety – Food Premises Program	Health	2016	3	2	126	We recommend the Department of Health rotate food premises assigned to inspectors at least every four years as required by the <i>Standard Operational Procedures</i> (SOPs).	Implemented
Meat Safety – Food Premises Program	Health	2016	3	2	127	We recommend the Department of Health calibrate equipment regularly as required by the SOPs.	Implemented
Meat Safety – Food Premises Program	Health	2016	3	2	128	We recommend the Department of Health thoroughly review all of the SOPs to determine if they are practical. Attention should be given to identify SOPs that are not being followed. (In particular, the number of inspection files per inspector to be reviewed by the Regional Director may be excessive.) We further recommend the SOPs be revised as needed.	Implemented

Chapter Name	Department/ Agency	Year	Volume	Chapter	Par.	Recommendation	Self Reported Status
Meat Safety – Food Premises Program	Health	2016	3	2	154	We recommend the Department of Health assess the public health risks related to:  • uninspected meat;  • class 5 operators not having food safety training;  • licensing and inspecting abattoirs that are also involved with processing meat (such as making sausage, head cheese, jerky and other smoked products); and  • community suppers, and  • we recommend the Department consider updating its regulations based on their findings.	Not Implemented
Meat Safety – Food Premises Program	Health	2016	3	2	155	We recommend the Department of Health fully implement the current <i>Food Premises Regulation</i> or amend it to reflect the Department's present public health policy intentions.	Implemented
Advisory Services Contract	Service New Brunswick	2017	1	2	50	We recommend Service New Brunswick:  • ensure emergency and urgent exemptions are not used inappropriately by departments to bypass the competitive tendering process;  • require that departments provide sufficient rationale and documentation to support requested exemptions; and  • maintain a record of why the decision to approve the emergency and urgent exemption was made.	Implemented *
Advisory Services Contract	Social Development	2017	1	2	58	We recommend the Department of Social Development apply a cool down period between the end of existing contracts with potential future proponents to avoid undue influence and conflict of interest.	Implemented *
Advisory Services Contract	Social Development	2017	1	2	59	We recommend the Department of Social Development communicate to Service New Brunswick rationale for not following Service New Brunswick procurement procedures and advice.	Implemented *

<sup>\*</sup> Denotes implementation status as verified by AGNB in 2021.

Chapter Name	Department/ Agency	Year	Volume	Chapter	Par.	Recommendation	Self Reported Status
Advisory Services Contract	Social Development	2017	1	2	89	We recommend the Department of Social Development structure contracts containing performance compensation only on actual, measurable results.	Not Implemented *
Advisory Services Contract	Social Development	2017	1	2	94	We recommend the Department of Social Development develop a framework to govern significant aspects of contract management such as procurement, administration, evaluation and reporting.	Not Implemented
Advisory Services Contract	Social Development	2017	1	2	103	We recommend the Department of Social Development design and develop agreements that provide for performance measurement by including objectives and clear, well defined deliverables.	Implemented *
Advisory Services Contract	Social Development	2017	1	2	117	We recommend the Department of Social Development:  • independently evaluate the performance of contractors against well-defined contract goals, objectives and deliverables; and  • submit written feedback to Service New Brunswick on the contractor's performance for significant contracts.	Not Implemented *
Advisory Services Contract	Service New Brunswick	2017	1	2	118	We recommend Service New Brunswick require contractor performance reports be submitted by procuring entities for all significant agreements.	Not Implemented *
Advisory Services Contract	Social Development	2017	1	2	129	We recommend the Department of Social Development track actual savings as they accumulate over time supported by relevant data.	Not Implemented
Advisory Services Contract	Social Development	2017	1	2	132	We recommend the Department of Social Development measure and report the impact to quality of client service delivery resulting from implemented performance improvement initiatives.	Not Implemented *
Advisory Services Contract	Service New Brunswick	2017	1	2	146	We recommend Service New Brunswick ensure that service contracts include a 'not to exceed' clause in the amount matching the purchase order value.	Implemented

<sup>\*</sup> Denotes implementation status as verified by AGNB in 2021.

Chapter Name	Department/ Agency	Year	Volume	Chapter	Par.	Recommendation	Self Reported Status
Advisory Services Contract	Social Development	2017	1	2	169	We recommend the Department of Social Development develop a monitoring strategy for implementation targets, milestones, deliverables, and service quality for significant Departmental initiatives.	Not Implemented
Advisory Services Contract	Social Development	2017	1	2	180	We recommend the Department of Social Development not include clauses in contracts for consulting services that allow out of scope work to be undertaken.	Implemented *
Advisory Services Contract	Social Development	2017	1	2	199	We recommend the Department of Social Development include clear contract terms stipulating billing requirements such as a maximum timeframe for submission of invoices.	Not Implemented *
Advisory Services Contract	Social Development	2017	1	2	228	We recommend the Department of Social Development design and implement controls to ensure:  • compliance with government policies governing travel expenses (AD-2801) and approval of payments (AD-6402); and  • significant contract terms such as billing discounts and caps are adhered to.	Not Implemented *
Advisory Services Contract	Social Development	2017	1	2	259	We recommend the Department of Social Development not include consultants on procurement evaluation committees if compensation to the consultant is impacted by the procurement award.	Implemented *
Climate Change	Environment & Local Government	2017	1	3	41	We recommend the Department propose to Cabinet that Greenhouse Gas emission targets, as specified in its Climate Change Action Plan be legislated, similar to other Canadian provinces.	Implemented *
Climate Change	Environment & Local Government	2017	1	3	48	We recommend the Department set specific GHG emission reduction targets for NB Power to ensure the provincial targets set in the Climate Change Action Plan are achievable.	Not Implemented *

<sup>\*</sup> Denotes implementation status as verified by AGNB in 2021.

Chapter Name	Department/ Agency	Year	Volume	Chapter	Par.	Recommendation	Self Reported Status
Climate Change	NB Power	2017	1	3	55	<ul> <li>We recommend NB Power:</li> <li>perform a comprehensive analysis on the potential impact of phase-out of Belledune Generating Station;</li> <li>consult with the Department of Environment and Local Government on a proposed solution regarding the Belledune Generating Station; and</li> <li>integrate the Belledune Generating Station phase-out analysis in its Integrated Resource Plan process to ensure it has the capacity to meet New Brunswick's future electricity requirements, while respecting energy efficiency and demand reduction programs.</li> </ul>	Implemented *
Climate Change	Environment & Local Government	2017	1	3	63	We recommend the Department finalize an implementation plan that describes:  • how and when the actions identified in the Climate Change Action Plan will be implemented; and • how the Department intends to monitor and report on the progress.	Not Implemented *
Climate Change	Environment & Local Government	2017	1	3	108	We recommend the Department develop a provincial climate change risk assessment. The assessment should include:  • Risk identification; • Risk analysis; • Risk evaluation; • Risk treatment and adaptation measures; and • Implementation plan and monitoring.	Not Implemented *
Climate Change	NB Power	2017	1	3	120	We recommend NB Power conduct a corporate level climate change vulnerability assessment.	Implemented *
Climate Change	NB Power	2017	1	3	121	We recommend NB Power develop an implementation plan for adapting to climate change after the completion of its vulnerability assessment.	Not Implemented *

<sup>\*</sup> Denotes implementation status as verified by AGNB in 2021.

Chapter Name	Department/ Agency	Year	Volume	Chapter	Par.	Recommendation	Self Reported Status
Climate Change	Environment & Local Government	2017	1	3	134	We recommend the Department update the CCAP Progress Tracking System to reflect the changes in the most current Climate Change Action Plan.	Implemented *
Financial Assistance to Atcon: Unanswered Questions	Opportunities NB	2017	2	2	80	We recommend, for performance bonds or funds placed in trust, Opportunities NB structure the release of such funds such that sufficient supporting documentation is obtained and reviewed for authenticity and legitimacy prior to authorizing the disbursement of funds.	Not Implemented *
Financial Assistance to Atcon: Unanswered Questions	Opportunities NB	2017	2	2	150	Where the financial assistance requested is significant and is considered high risk, we recommend a clear determination be made and presented to Cabinet as to whether the financial assistance requested is sufficient for the purpose intended.	Implemented *
Financial Assistance to Atcon: Unanswered Questions	Opportunities NB	2017	2	2	152	Where the financial assistance requested is significant and is considered high risk, we recommend information presented to Cabinet for decisions on financial assistance should include comparisons to industry standards to assess the health of the company requesting financial assistance.	Implemented *
Financial Assistance to Atcon: Unanswered Questions	Opportunities NB	2017	2	2	154	Where the financial assistance requested is significant and is considered high risk, we recommend no financial assistance be granted to a company when significant amounts are outstanding from the shareholders of the company or from affiliated companies. Any exceptions should be rare and well justified.	Implemented *

<sup>\*</sup> Denotes implementation status as verified by AGNB in 2021.

Chapter Name	Department/ Agency	Year	Volume	Chapter	Par.	Recommendation	Self Reported Status
Financial Assistance to Atcon: Unanswered Questions	Opportunities NB	2017	2	2	156	Where the financial assistance requested is significant and is considered high risk, we recommend management and shareholders be required to make a declaration pertaining to dividends, salaries, bonuses (or other) as needed, as part of the application process, such as:  • Salaries to key executives for the past three to five years;  • Salaries, dividends and bonuses to shareholders and family members for the past three to five years;  • Transfers to related/associated/affiliated companies in the past three to five years;  • Details of shareholder account activity during the past three to five years; and  • Details of dividends, share redemptions and changes in share capital in the past three to five years.	Not Implemented *
Financial Assistance to Atcon: Unanswered Questions	Opportunities NB	2017	2	2	158	Where the financial assistance requested is significant and is considered high risk, we recommend that agreements contain a restriction to require the approval of ONB prior to a dividend or bonus payment.	Implemented *
Financial Assistance to Atcon: Unanswered Questions	Opportunities NB	2017	2	2	160	Where the financial assistance requested is significant and is considered high risk, we recommend that statutory declarations made as a condition of financial assistance be verified.	Implemented *
Financial Assistance to Atcon: Unanswered Questions	Opportunities NB	2017	2	2	162	Where the Province has personal guarantees as security on financial assistance, we recommend ONB put in place a process whereby, in the event of default by the recipient, personal guarantees are promptly pursued.	Implemented *
Financial Assistance to Atcon: Unanswered Questions	Executive Council Office	2017	2	2	164	We recommend the Executive Council Office take responsibility for coordinating the implementation of recommendations in this report by all departments/agencies providing financial assistance to industry.	Implemented *

<sup>\*</sup> Denotes implementation status as verified by AGNB in 2021.

Chapter Name	Department/ Agency	Year	Volume	Chapter	Par.	Recommendation	Self Reported Status
Residential Property Assessment – Special Examination	Service New Brunswick Property Assessment Services	2017	3	2	42	We recommend Service New Brunswick (Property Assessment Services) follow standard Project Management processes to initiate, plan, execute, control and oversee the work of project teams to achieve specific goals and meet specific success criteria.	Implemented *
Residential Property Assessment – Special Examination	Service New Brunswick Property Assessment Services	2017	3	2	43	We recommend Service New Brunswick (Property Assessment Services) require proponents of projects to develop a detailed business case for each project in order to demonstrate its expected value.	Implemented *
Residential Property Assessment – Special Examination	Service New Brunswick Property Assessment Services	2017	3	2	44	We recommend Service New Brunswick (Property Assessment Services) consult with the Project Management Branch in managing major projects.	Implemented *
Residential Property Assessment – Special Examination	Service New Brunswick Property Assessment Services	2017	3	2	45	We recommend Service New Brunswick (Property Assessment Services) conduct lessons-learned analysis subsequent to implementing new technology and incorporate lessons learned.	Implemented *
Residential Property Assessment – Special Examination	Service New Brunswick Executive Management	2017	3	2	72	We recommend Service New Brunswick executive management ensure key risks associated with project proposals are clearly highlighted within the information presented to the Board for approval.	Implemented *
Residential Property Assessment – Special Examination	Service New Brunswick Board of Directors	2017	3	2	73	We recommend the Service New Brunswick Board of Directors apply an appropriate level of scrutiny to high risk project proposals as identified in the corporate risk register.	Implemented *
Residential Property Assessment – Special Examination	Service New Brunswick Property Assessment Services	2017	3	2	79	We recommend Service New Brunswick (Property Assessment Services) prioritize its efforts to validate Gross Living Area data on the more complicated types of building.	Not Implemented
Residential Property Assessment – Special Examination	Service New Brunswick Property Assessment Services	2017	3	2	82	We recommend Service New Brunswick (Property Assessment Services) utilize aerial photography as a tool to improve, augment or verify data, not as the authoritative record.	Implemented

<sup>\*</sup> Denotes implementation status as verified by AGNB in 2021.

Chapter Name	Department/ Agency	Year	Volume	Chapter	Par.	Recommendation	Self Reported Status
Residential Property Assessment – Special Examination	Service New Brunswick Property Assessment Services	2017	3	2	86	We recommend Service New Brunswick (Property Assessment Services) adequately resource future mass appraisal model development and implementation.	Not Implemented
Residential Property Assessment – Special Examination	Service New Brunswick Property Assessment Services	2017	3	2	88	We recommend Service New Brunswick (Property Assessment Services) require peer review for quality assurance when developing new mass appraisal models.	Implemented *
Residential Property Assessment – Special Examination	Service New Brunswick Property Assessment Services	2017	3	2	91	We recommend Service New Brunswick (Property Assessment Services) regularly review the extent to which each property data element has an impact on property value and the benefit of collecting, maintaining and using such data in all future mass appraisal model development.	Implemented *
Residential Property Assessment – Special Examination	Service New Brunswick Property Assessment Services	2017	3	2	92	We recommend Service New Brunswick (Property Assessment Services) capture the quality and condition of properties and properly analyze their impact on property value.	Not Implemented
Residential Property Assessment – Special Examination	Service New Brunswick Property Assessment Services	2017	3	2	95	We recommend Service New Brunswick (Property Assessment Services) develop and document a formal definition of an error in property assessment.	Implemented *
Residential Property Assessment – Special Examination	Service New Brunswick Property Assessment Services	2017	3	2	109	We recommend Service New Brunswick (Property Assessment Services) identify, correct, track, and publicly report on errors.	Implemented
Residential Property Assessment – Special Examination	Service New Brunswick Property Assessment Services	2017	3	2	110	We recommend Service New Brunswick (Property Assessment Services):  • conduct exploratory analysis on existing property data elements to determine completeness, accuracy and consistency; and • formalize and implement a process to monitor the integrity of data.	Not Implemented *

<sup>\*</sup> Denotes implementation status as verified by AGNB in 2021.

Chapter Name	Department/ Agency	Year	Volume	Chapter	Par.	Recommendation	Self Reported Status
Residential Property Assessment – Special Examination	Service New Brunswick Property Assessment Services	2017	3	2	120	We recommend Service New Brunswick (Property Assessment Services) establish a Quality Assurance functional unit. The unit should:  • report to the Executive Director to maintain independence, avoid any potential conflict of interest, and ensure key information is provided; • monitor and report on the quality of project management; and • undertake a province-wide program to improve property data quality, with consistent training, tools, and standards in all regions.	Implemented *
Residential Property Assessment – Special Examination	Service New Brunswick Property Assessment Services	2017	3	2	132	We recommend Service New Brunswick (Property Assessment Services) enhance quality assurance by:  • developing parameters, policies and procedures for exception reports; and • ensuring exception reports are properly followed up on	Implemented *
Residential Property Assessment – Special Examination	Service New Brunswick Property Assessment Services	2017	3	2	133	We recommend Service New Brunswick (Property Assessment Services) discontinue the practice of relying on property owner Requests for Review as a means of quality assurance.	Implemented *
Residential Property Assessment – Special Examination	Department of Finance	2017	3	2	139	We recommend the Department of Finance propose to Cabinet that Finance assume responsibility for the administration of all:  • property tax policy changes; and • property tax benefit and relief programs.	Not Implemented *
Residential Property Assessment – Special Examination	Service New Brunswick Property Assessment Services	2017	3	2	145	We recommend Service New Brunswick (Property Assessment Services) issue annual property assessment notices separate from property tax bills that lists the real and true value of the property and explains clearly why the assessed value has changed from one year to the next.	Not Implemented *

<sup>\*</sup> Denotes implementation status as verified by AGNB in 2021.

Chapter Name	Department/ Agency	Year	Volume	Chapter	Par.	Recommendation	Self Reported Status
Residential Property Assessment – Special Examination	Finance and Treasury Board	2017	3	2	146	We recommend the Department of Finance issue property tax bills separate from the assessment notice and clearly demonstrate how property taxes are calculated, including all the applicable credits, deductions, and exemptions.	Not Implemented *
Residential Property Assessment – Special Examination	Service New Brunswick Property Assessment Services	2017	3	2	150	We recommend Service New Brunswick (Property Assessment Services) appropriately engage staff throughout the organization in the development and implementation of major high risk change initiatives.	Implemented *
Residential Property Assessment – Special Examination	Service New Brunswick Executive Director	2017	3	2	155	We recommend Service New Brunswick ensure the Executive Director of Assessment:  • has adequate time to fulfill his or her statutory obligation; and • encourages group cohesion between the units within Property Assessment Services.	Implemented *
Residential Property Assessment – Special Examination	Service New Brunswick Board of Directors	2017	3	2	156	To ensure the necessary independence to fulfill the Executive Director's statutory obligations, we recommend:  • Service New Brunswick Board of Directors require the Executive Director of Property Assessment Services report directly and independently to the Board;  • Service New Brunswick Board of Directors have authority for hiring and termination of Executive Director upon recommendation from the CEO; and  • Performance appraisal and other administrative matters rest with SNB senior management as determined by the CEO.	Not Implemented *
Residential Property Assessment – Special Examination	Executive Council Office	2017	3	2	157	We recommend Executive Council Office provide Service New Brunswick's Executive Director of Property Assessment Services full discretion to communicate independently as needed with the public.	Not Implemented *

<sup>\*</sup> Denotes implementation status as verified by AGNB in 2021.

Chapter Name	Department/ Agency	Year	Volume	Chapter	Par.	Recommendation	Self Reported Status
School District Purchase Cards	ASD-West	2017	5	2	36	We recommend school districts use the cardholder agreement in government policy AD-6405 Purchase Card and have cardholders sign the agreement before obtaining their purchase card and annually as required by the new policy.	Implemented *
	ASD-North						Not Implemented
	ASD-East						Implemented *
	ASD-South						Implemented *
	DSF-Sud						Implemented *
	DSF-Nord Est						Implemented *
	DSF-Nord Ouest						Implemented *
School District Purchase Cards	Finance and Treasury Board	2017	5	2	39	We recommend Treasury Board issue guidance for the application of government policy AD-2801 Travel Policy in regards to business meeting expenses.	Implemented
School District Purchase Cards	ASD-West	2017	5	2	43	We recommend school districts use purchase cards only for purchases that are authorized under government policies.	Implemented *
	ASD-North						Implemented *
	ASD-East						Implemented *
	ASD-South						Implemented *
	DSF-Sud						Implemented *
	DSF-Nord Est						Implemented *
	DSF-Nord Ouest						Implemented *
School District Purchase Cards	Finance and Treasury Board	2017	5	2	47	We recommend the Office of the Comptroller issue guidance for making online purchases, including the risks associated with online shopping and security precautions that should be taken.	Implemented *

<sup>\*</sup> Denotes implementation status as verified by AGNB in 2021.

Chapter Name	Department/ Agency	Year	Volume	Chapter	Par.	Recommendation	Self Reported Status
	ASD-West					We recommend school districts monitor and enforce adherence to guidelines in the	Implemented *
	ASD-North					cardholder agreement and policy AD-6405 Purchase Card.	Implemented *
	ASD-East						Implemented *
School District Purchase Cards	ASD-South	2017	5	2	49		Implemented *
	DSF-Sud						Implemented *
	DSF-Nord Est						Implemented *
	DSF-Nord Ouest						Implemented *
	ASD-West					We recommend school districts provide education to cardholders on their	Implemented *
	ASD-North					responsibilities, the appropriate use of purchase cards, consequences for misuse,	Implemented *
	ASD-East					as well as transaction reconciliation procedures, before new cardholders begin	Implemented *
School District Purchase Cards	ASD-South	2017	5	2	53	to use their card and regularly for all cardholders.	Implemented *
	DSF-Sud						Implemented *
	DSF-Nord Est						Implemented *
	DSF-Nord Ouest						Implemented *
	ASD-West					We recommend school districts provide training to purchase card administrators	Implemented *
	ASD-North					and transaction approvers on the appropriate use of purchase cards and	Implemented *
	ASD-East					enforcement procedures.	Implemented *
School District Purchase Cards	ASD-South	2017	5	2	54		Implemented *
	DSF-Sud						Implemented *
	DSF-Nord Est						Implemented *
	DSF-Nord Ouest						Implemented *

<sup>\*</sup> Denotes implementation status as verified by AGNB in 2021.

Chapter Name	Department/ Agency	Year	Volume	Chapter	Par.	Recommendation	Self Reported Status
	ASD-West					We recommend school districts segregate incompatible user responsibilities and	Implemented *
	ASD-North					system accesses as required by government policies AD-6402 Approval	Implemented *
	ASD-East					of Payments and AD-6405 Purchase Card.	Implemented *
School District Purchase Cards	ASD-South	2017	5	2	60		Implemented *
DSF-Sud  DSF-Nord Est  DSF-Nord Ouest	DSF-Sud						Implemented *
	DSF-Nord Est						Implemented *
						Implemented *	
	ASD-West					We recommend school districts ensure sufficient documentation in support of	Implemented *
	ASD-North					purchase card transactions be provided by the cardholder, reviewed against	Implemented *
	ASD-East					applicable policies and guidelines and filed for future reference.	Implemented *
School District Purchase Cards	ASD-South	2017	5	2	65		Implemented *
	DSF-Sud						Implemented *
	DSF-Nord Est						Implemented *
	DSF-Nord Ouest						Implemented *
	ASD-West					We recommend school districts monitor and enforce compliance with the	Implemented *
	ASD-North					provisions of the cardholder agreement in relation to timely submission of	Implemented *
	ASD-East					supporting documentation.	Implemented *
School District Purchase Cards	ASD-South	2017	5	2	69		Implemented *
	DSF-Sud						Implemented *
	DSF-Nord Est						Implemented *
	DSF-Nord Ouest						Implemented *

<sup>\*</sup> Denotes implementation status as verified by AGNB in 2021.

Chapter Name	Department/ Agency	Year	Volume	Chapter	Par.	Recommendation	Self Reported Status
School District Purchase Cards	ASD-West					We recommend school districts review account coding and the amount of sales	Implemented *
	ASD-North					tax for each transaction entered into the financial system in order to provide	Implemented *
	ASD-East					accurate financial information.	Implemented *
	ASD-South	2017	5	2	72		Implemented *
	DSF-Sud	-					Implemented *
	DSF-Nord Est						Implemented *
	DSF-Nord Ouest						Implemented *
	ASD-West					We recommend school districts review cardholder listings regularly to ensure	Implemented *
	ASD-North					only active employees who purchase for the school districts have the appropriate type of purchase card with transaction and monthly limits that meet their purchasing	Implemented *
	ASD-East						Implemented *
School District Purchase Cards	ASD-South	2017	5	2	85	needs.	Implemented *
ruichase Cards	DSF-Sud	-					Implemented *
	DSF-Nord Est						Implemented *
	DSF-Nord Ouest						Implemented *

<sup>\*</sup> Denotes implementation status as verified by AGNB in 2021.

Chapter Name	Department/ Agency	Year	Volume	Chapter	Par.	Recommendation	Self Reported Status					
	ASD-West					We recommend school districts add a formal step in the termination process in order to ensure departing employees'	Not Implemented					
	ASD-North					cards are cancelled before their employment with the district ends.	Not Implemented					
	ASD-East						Not Implemented					
School District Purchase Cards	ASD-South	2017	5	2	86		Not Implemented					
	DSF-Sud						Not Implemented					
	DSF-Nord Est						Not Implemented					
	DSF-Nord Ouest						Not Implemented					
	ASD-West					We recommend school districts develop, document and implement procedures for the issuance and cancellation of purchase	Not Implemented					
	ASD-North										cards in consultation with the other school districts, with guidance from the Office of the Comptroller as needed, to ensure	Not Implemented
	ASD-East					consistency and efficiency.	Not Implemented					
School District Purchase Cards	ASD-South	2017	5	2	87		Not Implemented					
	DSF-Sud						Not Implemented					
	DSF-Nord Est						Not Implemented					
	DSF-Nord Ouest						Not Implemented					

<sup>\*</sup> Denotes implementation status as verified by AGNB in 2021.

Chapter Name	Department/ Agency	Year	Volume	Chapter	Par.	Recommendation	Self Reported Status
	ASD-West					We recommend school districts document their regular monitoring of purchase card	Implemented *
	ASD-North					transactions to identify violations.	Implemented *
	ASD-East						Implemented *
School District Purchase Cards	ASD-South	2017	5	2	95		Implemented *
	DSF-Sud						Implemented *
	DSF-Nord Est						Implemented *
	DSF-Nord Ouest						Implemented *
	ASD-West					We recommend school districts develop, document and implement consistent enforcement procedures for non-	Not Implemented
	ASD-North					compliant cardholders to enforce guidelines in consultation with the other school districts, with guidance from the	Not Implemented
	ASD-East					Office of the Comptroller as needed, to ensure consistency and efficiency.	Not Implemented
School District Purchase Cards	ASD-South	2017	5	2	96		Not Implemented
	DSF-Sud						Not Implemented
	DSF-Nord Est						Not Implemented
	DSF-Nord Ouest						Not Implemented
School District Purchase Cards	Education and Early Childhood Development	2017	5	2	97	We recommend the Department of Education and Early Childhood Development coordinate work on the implementation of our recommendations by all school districts.	Not Implemented *
School District Purchase Cards	Education and Early Childhood Development	2017	5	2	98	We recommend the Department of Education and Early Childhood Development's internal audit function audit and report on school district purchase cards on a regular basis.	Not Implemented

<sup>\*</sup> Denotes implementation status as verified by AGNB in 2021.

Chapter Name	Department/ Agency	Year	Volume	Chapter	Par.	Recommendation	Self Reported Status
WorkSafeNB Phase I – Governance	Post-Secondary Education, Training and Labour	2018	1	2	61	We recommend the Department of Post-Secondary Education, Training and Labour:  • initiate a process to ensure appointments are completed in a timely manner;  • comply with provincial legislation and government policy when recommending the appointment of board members under the Act; and  • clearly document the appointment process and provide clear rationale for appointment recommendations made to government.	Implemented
WorkSafeNB Phase I – Governance	Post-Secondary Education, Training and Labour	2018	1	2	66	We recommend the Department of Post-Secondary Education, Training and Labour ensure future recommendations to government for WorkSafeNB appointments do not create a conflict of interest or result in reduced independence of the corporation.	Implemented
WorkSafeNB	Executive Council Office and the					We recommend the Executive Council Office and the Department of Post- Secondary Education, Training and	Implemented
Phase I – Governance	Post-Secondary Education, Training and Labour	2018	1	2	83	Labour co-ordinate their efforts to provide timely decisions for future WorkSafeNB appointments.	Implemented
WorkSafeNB Phase I – Governance	Post-Secondary Education, Training and Labour	2018	1	2	90	We recommend the Department of Post-Secondary Education, Training and Labour clearly state its requirements and expectations in the mandate letter.	Implemented
WorkSafeNB Phase I – Governance	Post-Secondary Education, Training and Labour	2018	1	2	98	We recommend the Department of Post-Secondary Education, Training and Labour comply with the requirements of the Accountability and Continuous Improvement Act by:  • issuing mandate letters annually; and • enforcing WorkSafeNB submission of annual plan per requirements of the Act.	Implemented

Chapter Name	Department/ Agency	Year	Volume	Chapter	Par.	Recommendation	Self Reported Status
WorkSafeNB Phase I – Governance	Post- Secondary Education, Training and Labour	2018	1	2	103	We recommend the Department of Post-Secondary Education, Training and Labour monitor and publicly report on the progress of WorkSafeNB in meeting the requirements and expectations provided in Department mandate letters.	Implemented
WorkSafeNB Phase I – Governance	WorkSafeNB Board of Directors	2018	1	2	124	We recommend the WorkSafeNB board of directors review its committee structures and practices to:  • select participating board members to chair committees;  • ensure per diem payments are made only to committee members for committee meetings;  • ensure membership is aligned with board needs and competencies are sufficient to address committee requirements;  • develop and implement competencies for committee membership; and  • develop and implement a plan to evaluate committee performance on an annual basis.	Implemented
WorkSafeNB	WorkSafeNB Board of Directors					We recommend the WorkSafeNB board of directors and the Department of Post-Secondary Education, Training and Labour jointly develop, document and implement a succession strategy to	Not Implemented
Phase I – Governance	Phase I – Post- 2018	1	2	131	<ul> <li>ensure:</li> <li>timely recruitment of all board positions, including the chair and vice-chair and,</li> <li>effective staggering of board member terms.</li> </ul>	Implemented	
WorkSafeNB Phase I – Governance	WorkSafeNB Board of Directors	2018	1	2	132	We recommend the WorkSafeNB board of directors develop, document and implement a succession strategy for the President and Chief Executive Officer position.	Not Implemented

Chapter Name	Department/ Agency	Year	Volume	Chapter	Par.	Recommendation	Self Reported Status
WorkSafeNB Phase I – Governance	WorkSafeNB Board of Directors	2018	1	2	137	We recommend the WorkSafeNB board of directors fully develop, regularly update and utilize a board competency matrix for, at a minimum:  • evaluating board member development requirements; • identifying development opportunities for board members; and • recruiting new board members to address competency and skillset needs.	Implemented
WorkSafeNB Phase I – Governance	WorkSafeNB Board of Directors	2018	1	2	141	We recommend the WorkSafeNB board of directors develop performance expectations for board positions and undertake annual performance evaluations for at least the board chair.	Implemented
WorkSafeNB Phase I – Governance	WorkSafeNB	2018	1	2	147	We recommend WorkSafeNB provide board information packages well in advance of board meetings and focus information presented to meet the board's decision-making requirements using documentation such as executive summaries.	Implemented
WorkSafeNB Phase I – Governance	WorkSafeNB Board of Directors	2018	1	2	150	We recommend the WorkSafeNB board of directors develop, document and implement an orientation program for new board members and a development plan for all board members.	Not Implemented

Chapter Name	Department/ Agency	Year	Volume	Chapter	Par.	Recommendation	Self Reported Status
WorkSafeNB Phase I – Governance	WorkSafeNB	2018	1	2	160	<ul> <li>We recommend WorkSafeNB, as part of its annual planning and reporting processes:</li> <li>fully develop long-term strategic goals and objectives and define measurable targets for all key performance indicators;</li> <li>include the strategic requirements of the government mandate letter as part of its strategic planning process;</li> <li>develop an operational action plan designed to implement the long-term strategic direction of the corporation; and</li> <li>submit an annual plan to the Department focused on goals and objectives it intends to complete over the period of the plan, as required under the <i>Accountability and Continuous Improvement Act</i>.</li> </ul>	Implemented
WorkSafeNB Phase I – Governance	WorkSafeNB Board of Directors	2018	1	2	167	We recommend the WorkSafeNB board of directors:  • establish a CEO performance agreement that ties CEO performance to the corporation's strategy and results; and  • conduct an annual CEO performance evaluation against the documented expectations.	Implemented
WorkSafeNB Phase I – Governance	WorkSafeNB	2018	1	2	186	We recommend WorkSafeNB:  • include comparable New Brunswick public sector entities when undertaking compensation market comparisons in order to meet mandate letter requirements; and  • maintain clearly documented rationale for decisions not in alignment with the Department's mandate letters.	Not Implemented

Chapter Name	Department/ Agency	Year	Volume	Chapter	Par.	Recommendation	Self Reported Status
WorkSafeNB Phase I – Governance	WorkSafeNB Board of Directors	2018	1	2	207	We recommend the WorkSafeNB board of directors ensure current travel expense policy is enforced and revise it to:  • clearly define acceptable board and employee travel expense practices; and  • align with public service Part I policy where applicable to board and employee travel.	Implemented
WorkSafeNB Phase I – Governance	WorkSafeNB	2018	1	2	210	We recommend WorkSafeNB provide full public disclosure of board and executive compensation and expense information.	Implemented
Addiction and Mental Health Services in Provincial Adult Correctional Institutions	Health	2018	1	3	58	We recommend the Department of Health provide clear direction through legislation and regulation as to who is responsible for health services including addiction and mental health services in provincial correctional institutions.	Not Implemented
Addiction and Mental Health Services in Provincial Adult Correctional Institutions	Health	2018	1	3	67	We recommend the Department of Health, in consultation with the Department of Justice and Public Safety and other relevant parties, complete an integrated service delivery model for addictions and mental health services in New Brunswick correctional institutions. Existing agreements should be redrafted to meet the requirements of this service delivery model.	Not Implemented
Addiction and Mental Health Services in	Health	2010	1	2	72	We recommend the Department of Health and the Department of Justice and Public Safety collaborate to capture and share addiction and mental health data. This	Implemented
Provincial Adult Correctional Institutions	Justice and Public Safety	2018	1	3	72	data should be used to identify addiction and mental health needs in New Brunswick correctional institutions and develop strategic service delivery plans.	Implemented
Addiction and Mental Health Services in Provincial Adult Correctional Institutions	Justice and Public Safety (New Brunswick Corrections)	2018	1	3	84	We recommend the Department of Justice and Public Safety (New Brunswick Corrections) in consultation with the Department of Health implement a recognized mental health screening tool in the admissions process.	Not Implemented

Chapter Name	Department/ Agency	Year	Volume	Chapter	Par.	Recommendation	Self Reported Status
Addiction and Mental Health Services in Provincial Adult Correctional Institutions	Health	2018	1	3	90	We recommend the Department of Health, in coordination with the Department of Justice and Public Safety, provide training on mental health screening to nursing staff and admission officers.	Not Implemented
Addiction and Mental Health Services in Provincial Adult Correctional Institutions	Health	2018	1	3	93	We recommend the Department of Health ensure nursing staff within a correctional institution receive access to, or notification of, client records in the Client Service Delivery System (CSDS). This will allow validation of treatment history and treatment options.	Not Implemented
Addiction and Mental Health Services in Provincial Adult Correctional Institutions	Justice and Public Safety	2018	1	3	100	We recommend the Department of Justice and Public Safety amend its admission process to:  • eliminate duplication of effort in admissions;  • improve the quality of inmate mental health data; and  • incorporate best practices in mental health screening.	Not Implemented
Addiction and Mental Health Services in	Health	2018	1	3	105	We recommend the Department of Health and the Department of Justice and Public Safety ensure inmates flagged from the screening protocol be referred to a	Implemented
Provincial Adult Correctional Institutions	Justice and Public Safety	2018	1	3	103	qualified mental health professional for a comprehensive mental health assessment to develop a treatment plan.	Not Implemented
Addiction and Mental Health Services in	Health	2010		0	115	We recommend the Department of Health and the Department of Justice and Public Safety collaborate to ensure addiction and	Implemented
Provincial Adult Correctional Institutions	Justice and Public Safety	2018	1	3	117	mental health counselling and therapy treatment options are available for inmates in provincial correctional institutions.	Not Implemented
Addiction and Mental Health Services in	Health	2018	1	3	118	We recommend the Department of Health and the Department of Justice and Public Safety use integrated clinical teams	Not Implemented
Provincial Adult Correctional Institutions	Justice and Public Safety	2010	•	)	110	for assisting adults in custody, similar to the approach taken in the youth facility.	Not Implemented

Chapter Name	Department/ Agency	Year	Volume	Chapter	Par.	Recommendation	Self Reported Status
Addiction and Mental Health Services in	Health	2010			110	We recommend the Department of Health and the Department of Justice and Public Safety support community based addiction and mental health programs to	Implemented
Provincial Adult Correctional Institutions	Justice and Public Safety	2018	1	3	119	treat inmates inside the correctional institution due to the logistical and security challenges of bringing inmates to community treatment centres.	Implemented
Addiction and Mental Health Services in Provincial Adult Correctional Institutions	Health	2018	1	3	124	We recommend the Department of Health ensure addiction treatment services are made available to inmates in provincial correctional institutions.	Implemented
Addiction and Mental Health Services in	Health	2018	1	3	130	We recommend the Department of Justice and Public Safety and the Department of Health ensure all	Not Implemented
Provincial Adult Correctional Institutions	Justice and Public Safety	2016	1	3	130	provincial correctional institutions have continuous access to emergency mental health services.	Implemented
Addiction and Mental Health Services in Provincial Adult Correctional Institutions	Justice and Public Safety	2018	1	3	134	We recommend the Department of Justice and Public Safety implement a formulary for medications for use within all provincial correctional institutions. Where possible the formulary should be aligned with drug protocols in Federal penitentiaries.	Not Implemented
Addiction and Mental Health Services in Provincial Adult Correctional Institutions	Justice and Public Safety	2018	1	3	140	We recommend the Department of Justice and Public Safety implement an individualized protocol approach for inmates with mental health issues in segregation such as is used by Correctional Service Canada. Individualized protocols should be integrated into treatment plans and reviewed by mental health professionals.	Not Implemented

Chapter Name	Department/ Agency	Year	Volume	Chapter	Par.	Recommendation	Self Reported Status
Addiction and Mental Health Services in	Health	2018	1	3	151	We recommend the Department of Health and the Department of Justice and Public Safety map out all services currently available to clients with addiction and mental health issues who	Not Implemented
Provincial Adult Correctional Institutions	Justice and Public Safety	2018	1	3	131	are also involved in the criminal justice system. This information should then be used when developing the integrated service delivery model.	Implemented
Addiction and Mental Health Services in	Health					We recommend the Department of Health and the Department of Justice and Public Safety develop appropriate	Not Implemented
Provincial Adult Correctional Institutions	Justice and Public Safety	2018	1	3	152	protocols to ensure continued services for addiction and mental health clients who are placed in custody in provincial correctional institutions.	Implemented
Improving Student Performance: A New Brunswick Challenge	Education and Early Childhood Development	2018	2	2	35	We recommend the Department of Education and Early Childhood Development publicly provide plans to improve when assessment results show targets for reading, math and science were not met.	Implemented
Improving Student Performance: A New Brunswick Challenge	Education and Early Childhood Development	2018	2	2	36	We recommend the Department of Education and Early Childhood Development make it easy to find the results of provincial assessments by displaying them prominently on its website.	Implemented
Improving Student Performance: A New Brunswick Challenge	Education and Early Childhood Development	2018	2	2	47	We recommend the Department of Education and Early Childhood Development in collaboration with the school districts, analyze results of provincial assessments to identify root causes of poor performance and take corrective action to improve student performance in reading, math and science.	Implemented
Improving Student Performance: A New Brunswick Challenge	Education and Early Childhood Development	2018	2	2	58	We recommend the Department of Education and Early Childhood Development maintain the current 10-year provincial education plans until they expire in 2026, to allow the education system to stabilize and allow for evaluation of progress. Any adjustments to the plans should be collaborative.	Implemented

Chapter Name	Department/ Agency	Year	Volume	Chapter	Par.	Recommendation	Self Reported Status
Improving Student Performance: A New Brunswick Challenge	Education and Early Childhood Development	2018	2	2	59	We recommend the Department of Education and Early Childhood Development prior to implementing major changes that impact student performance, including changes to the French immersion program, prepare a detailed implementation plan with:  • a realistic time schedule; • consideration of all supports that need to be in place for the change to be successful, such as human resources, curricula, teacher training, tools and methodologies; • adequate funding; and • a comprehensive risk assessment of the change's impact on operations and other ongoing initiatives at department, school district and school levels as well as risk mitigation strategies.	Implemented
Improving Student Performance: A New Brunswick Challenge	Education and Early Childhood Development	2018	2	2	66	We recommend the Department of Education and Early Childhood Development work with school districts, other departments and community-based organizations where applicable to:  • identify and address the challenges to achieving the provincial targets for reading, math and science;  • present to government options to address the challenges;  • develop standards for student absence tracking and measurement to better monitor student attendance; and  • take corrective action to improve student attendance.	Implemented
Improving Student Performance: A New Brunswick Challenge	Education and Early Childhood Development	2018	2	2	79	We recommend the Department of Education and Early Childhood Development in consultation with school districts, review the <i>Education Act</i> in light of the current operating environment to ensure expectations are clear, relevant and realistic.	Implemented

Chapter Name	Department/ Agency	Year	Volume	Chapter	Par.	Recommendation	Self Reported Status
Improving Student Performance: A New Brunswick Challenge	Education and Early Childhood Development	2018	2	2	80	We recommend the Department of Education and Early Childhood Development track, receive, review and take action on school district plans and reports, and hold all parties accountable as required by the <i>Education Act</i> .	Implemented
Improving Student Performance: A New Brunswick Challenge	Education and Early Childhood Development	2018	2	2	81	We recommend the Department of Education and Early Childhood Development in collaboration with the school districts:  • ensure school improvement plans are prepared and reviewed annually as required by the Education Act, • demonstrate school improvement plans align with the provincial education plan, and • monitor the extent to which school improvement goals are being met.	Implemented
Improving Student Performance: A New Brunswick Challenge	Education and Early Childhood Development	2018	2	2	82	We recommend the Department of Education and Early Childhood Development in collaboration with the District Education Councils, ensure District Education Councils self-evaluate their performance annually.	Implemented
Improving Student Performance: A New Brunswick Challenge	Education and Early Childhood Development	2018	2	2	87	We recommend the Department of Education and Early Childhood Development develop standards for teacher performance and provide tools to support the school districts in:  • evaluating staff performance regularly as required by the Education Act; and • taking action to improve staff performance where needed.	Not Implemented
Improving Student Performance: A New Brunswick Challenge	Education and Early Childhood Development	2018	2	2	91	We recommend the Department of Education and Early Childhood Development stabilize the provincial assessment programs to allow for trend analysis of student performance results for decision making.	Implemented

Chapter Name	Department/ Agency	Year	Volume	Chapter	Par.	Recommendation	Self Reported Status
Improving Student Performance: A New Brunswick Challenge	Education and Early Childhood Development	2018	2	2	102	We recommend the Department of Education and Early Childhood Development publicly report New Brunswick students' performance on national and international tests on its website and inform the public when these results are available.	Implemented
Improving Student Performance: A New Brunswick Challenge	Education and Early Childhood Development	2018	2	2	113	We recommend the Department of Education and Early Childhood Development facilitate the sharing of successes and best practices between the Anglophone and Francophone sectors.	Implemented
WorkSafeNB Phase II – Management of Injured Workers' Claims	WorkSafeNB	2018	2	3	36	We recommend WorkSafeNB automate the claims management system to allow electronic submission and processing of claims documents, to reduce work and speed up intake and adjudication processes.	Not Implemented
WorkSafeNB Phase II – Management of Injured Workers' Claims	WorkSafeNB	2018	2	3	40	We recommend claims be sent directly to an adjudicator after initial intake team gathers personal information and accident details.	Implemented
WorkSafeNB Phase II – Management of Injured Workers' Claims	WorkSafeNB	2018	2	3	41	We recommend WorkSafeNB uses separate "Report of Accident" forms for the employer and employee.	Implemented
WorkSafeNB Phase II – Management of Injured Workers' Claims	WorkSafeNB	2018	2	3	48	We recommend WorkSafeNB focus on return to work during adjudication by:  • identifying risks to return to work;  • prioritizing complex claims, and  • initiating a plan to address barriers.	Not Implemented
WorkSafeNB Phase II – Management of Injured Workers' Claims	WorkSafeNB	2018	2	3	49	We recommend WorkSafeNB communicate a detailed case plan with:  • return to work goals;  • proposed treatments; and  • forecast date for recovery.	Implemented

Chapter Name	Department/ Agency	Year	Volume	Chapter	Par.	Recommendation	Self Reported Status
WorkSafeNB Phase II – Management of Injured Workers' Claims	WorkSafeNB	2018	2	3	53	We recommend WorkSafeNB develop a treatment plan right after a claim is accepted and enable the adjudicator to communicate it to the injured workers.	Implemented
WorkSafeNB Phase II – Management of Injured Workers' Claims	WorkSafeNB	2018	2	3	54	We recommend WorkSafeNB use disability duration guidelines to provide a forecast of return to work and include it in the initial decision letter sent to injured workers.	Not Implemented
WorkSafeNB Phase II – Management of Injured Workers' Claims	WorkSafeNB	2018	2	3	59	We recommend WorkSafeNB require case managers discuss with injured workers their abilities, functional limitations and restrictions in determining the modified return to work plan.	Implemented
WorkSafeNB Phase II – Management of Injured Workers' Claims	WorkSafeNB	2018	2	3	60	We recommend WorkSafeNB improve the adjudication decision making process by requiring adjudicators to document in the claim management system decision rationale with the key legislation and operational policy.	Implemented
WorkSafeNB Phase II – Management of Injured Workers' Claims	WorkSafeNB	2018	2	3	63	We recommend WorkSafeNB include a clear explanation of potential eligible benefits with the initial decision letter to injured workers.	Implemented
WorkSafeNB Phase II – Management of Injured Workers' Claims	WorkSafeNB	2018	2	3	66	We recommend WorkSafeNB develop specific competencies for the adjudication role and require all successful applicants to meet those competencies.	Not Implemented
WorkSafeNB Phase II – Management of Injured Workers' Claims	WorkSafeNB	2018	2	3	75	We recommend WorkSafeNB update its guidance to promote early referrals to the workers rehabilitation centre, to maximize return to work outcomes.	Not Implemented

Chapter Name	Department/ Agency	Year	Volume	Chapter	Par.	Recommendation	Self Reported Status
WorkSafeNB Phase II – Management of Injured Workers' Claims	WorkSafeNB	2018	2	3	81	We recommend WorkSafeNB formalize the authority and role of the medical advisor and ensure both medical advisors and case managers understand their respective roles regarding medical opinions.	Implemented
WorkSafeNB Phase II – Management of Injured Workers' Claims	WorkSafeNB	2018	2	3	82	We recommend WorkSafeNB:  • require medical advisor opinions to be formally documented and be restricted to the specifics of the medical condition; and  • have templated, specific questions for case managers to ask medical advisors.	Implemented
WorkSafeNB Phase II – Management of Injured Workers' Claims	WorkSafeNB	2018	2	3	84	<ul> <li>We recommend WorkSafeNB have a plan to:</li> <li>follow up with the injured worker in relation to treatment progress;</li> <li>closely monitor claims with modified return to work to ensure the modified work is suitable; and</li> <li>communicate with health care providers involved in relation to Workers' progress.</li> </ul>	Implemented
WorkSafeNB Phase II – Management of Injured Workers' Claims	WorkSafeNB	2018	2	3	88	We recommend WorkSafeNB develop expertise for complex and sensitive conditions among case managers by allocating specific types of injuries to certain case managers and offering professional development opportunities.	Not Implemented
WorkSafeNB Phase II – Management of Injured Workers' Claims	WorkSafeNB	2018	2	3	97	<ul> <li>We recommend WorkSafeNB:</li> <li>expand the duration and level of detail in case manager training; and</li> <li>enhance ongoing training for existing staff.</li> </ul>	Implemented
WorkSafeNB Phase II – Management of Injured Workers' Claims	WorkSafeNB	2018	2	3	98	We recommend WorkSafeNB monitor claims managed and provide feedback to staff on an ongoing basis to ensure adherence to policy and consistency among regions.	Not Implemented

Chapter Name	Department/ Agency	Year	Volume	Chapter	Par.	Recommendation	Self Reported Status
WorkSafeNB Phase II – Management of Injured Workers' Claims	WorkSafeNB	2018	2	3	101	We recommend WorkSafeNB annually review long term disability clients with a potential for return to work (for example, a change in functional abilities or a change in the labour market availability) to determine if the claim is still suitable for long term disability.	Implemented
WorkSafeNB Phase II – Management of Injured Workers' Claims	WorkSafeNB	2018	2	3	104	We recommend WorkSafeNB propose to amend the legislation so that appeals go to the Issues Resolution Office of WorkSafeNB as a mandatory first step before an appellant can file an appeal with the Workers Compensation Appeals Tribunal.	Implemented
WorkSafeNB Phase II – Management of Injured Workers' Claims	WorkSafeNB	2018	2	3	107	We recommend WorkSafeNB develop Key Performance Indicators which are relevant to the performance of its internal processes.	Implemented
WorkSafeNB Phase II – Management of Injured Workers' Claims	WorkSafeNB	2018	2	3	109	We recommend WorkSafeNB define targets for its Key Performance Indicators and clearly state these on performance reports.	Implemented
WorkSafeNB Phase II – Management of Injured Workers' Claims	WorkSafeNB	2018	2	3	111	<ul> <li>We recommend WorkSafeNB link:</li> <li>key performance indicators to strategic goals; and</li> <li>improvement initiatives to the Key Performance Indicators identified.</li> </ul>	Not Implemented
WorkSafeNB Phase II – Management of Injured Workers' Claims	WorkSafeNB	2018	2	3	115	We recommend WorkSafeNB reallocate administrative tasks, such as loss of earnings benefit calculations, from case managers to administrative staff.	Implemented

Chapter Name	Department/ Agency	Year	Volume	Chapter	Par.	Recommendation	Self Reported Status
WorkSafeNB Phase II – Management of Injured Workers' Claims	WorkSafeNB	2018	2	3	119	We recommend WorkSafeNB build tools into the claims management system to free up staff from routine and repetitive tasks so they can focus on progress and treatments of injuries. Such tools would include:  • enhanced data mining capabilities;  • system reminders to update client information;  • auto-complete forms; and  • automated medical claims processing.	Not Implemented
WorkSafeNB Phase II – Management of Injured Workers' Claims	WorkSafeNB	2018	2	3	131	<ul> <li>When tendering the contract for medical services again in 2019, we recommend</li> <li>WorkSafeNB:         <ul> <li>ensure tender requirements are comprehensive to minimize the need for significant changes after the tender is issued; and</li> <li>follow procurement regulations and best practices to ensure transparency, fairness, and competitiveness of the bidding process.</li> </ul> </li> </ul>	Implemented
WorkSafeNB Phase II – Management of Injured Workers' Claims	WorkSafeNB	2018	2	3	133	We recommend WorkSafeNB use a shorter initial term with an option to renew, when the contract for medical services is tendered in 2019.	Implemented
WorkSafeNB Phase II – Management of Injured Workers' Claims	WorkSafeNB	2018	2	3	135	We recommend that WorkSafeNB include contract terms addressing intellectual property rights in future contracts for medical and rehabilitation services.	Implemented
WorkSafeNB Phase II – Management of Injured Workers' Claims	WorkSafeNB	2018	2	3	141	We recommend WorkSafeNB use progress reports received from physiotherapy clinics to monitor injured workers during treatment.	Implemented
Follow Up on Recommendatio ns from Prior Years' Performance Audit Chapters	Executive Council Office	2018	2	4	86	We recommend the Executive Council Office ensure Crown agencies comply with the requirement of the Annual Report Guidelines to report the status of recommendations from the Auditor General in their annual report.	Implemented

Chapter Name	Department/ Agency	Year	Volume	Chapter	Par.	Recommendation	Self Reported Status
Follow Up on Recommendatio ns from Prior Years' Performance Audit Chapters	Executive Council Office	2018	2	4	90	We recommend the Annual Report Guidelines be amended to direct departments and Crown agencies to report on the status of "implemented" recommendations instead of "adopted" recommendations.	Not Implemented
Medicare Cards	Health	2019	1	2	37	We recommend Medicare develop an online application process similar to other provinces to allow individuals to apply directly to Medicare for a Medicare card.	Not Implemented
Medicare Cards	Health	2019	1	2	38	We recommend Medicare work with the Government of Canada to expedite the receipt of documentation required to process applications for a Medicare card for new immigrants residing in New Brunswick.	Not Implemented
Medicare Cards	Health	2019	1	2	45	We recommend Medicare analyze whether it would achieve a positive payback by investing additional resources in identifying individuals with a NB Medicare card who have become ineligible. If Medicare determines there are benefits to doing more in this area, it should enhance its processes for monitoring the continued eligibility of cardholders.	Not Implemented
Medicare Cards	Health	2019	1	2	58	We recommend Medicare determine if the anticipated cost savings from moving to an automatic Medicare card renewal process were achieved, and whether those cost savings are sufficient to offset the additional risk associated with adopting that process.	Implemented
Medicare Cards	Health	2019	1	2	59	We further recommend if the savings achieved by the change were not sufficient to offset the additional risks it has taken on, Medicare reverse the automatic renewal process.	Not Implemented
Medicare Cards	Health	2019	1	2	60	Regardless of the renewal process it employs, we recommend Medicare develop procedures to verify mailing addresses before sending out renewal documents in the future.	Not Implemented

Chapter Name	Department/ Agency	Year	Volume	Chapter	Par.	Recommendation	Self Reported Status
Medicare Cards	Health	2019	1	2	66	We recommend Medicare evaluate associated risks as well the necessity of having two private organizations contracted to produce and distribute Medicare Cards instead of one.	Not Implemented
Medicare Cards	Health	2019	1	2	67	We recommend Medicare obtain a CSAE 3416 report on controls annually from Medavie/CPI in connection with the card production and distribution services provided by the two third party providers.	Implemented
Medicare Cards	Health	2019	1	2	75	We recommend Medicare, as a minimum, add photo identification to NB Medicare cards to enhance card security.	Not Implemented
Medicare Cards	Health	2019	1	2	76	We recommend Medicare provide information on its website as to the circumstances in which the public should report suspected cases of inappropriate use of Medicare cards, and how that reporting should be done. Fully addressing this area would likely require Medicare to develop and promote a direct tip line.	Not Implemented
Medicare Cards	Health	2019	1	2	77	We further recommend Medicare assign responsibility for following up on any tips received.	Not Implemented
Medicare Cards	Health	2019	1	2	82	We recommend that Medicare upgrade their registration system to reduce the number of manual procedures required to administer the registration process.	Not Implemented
Medicare Cards	Health	2019	1	2	88	We recommend Medicare negotiate a reciprocal billing arrangement with the Province of Quebec, based upon the arrangements now in place between New Brunswick and other provinces.	Not Implemented
Medicare Cards	Health	2019	1	2	91	We recommend Medicare's contracts with Service New Brunswick and Medavie Blue Cross be amended to include performance metrics and related reporting requirements.	Not Implemented
Medicare Cards	Health	2019	1	2	96	We recommend that Medicare prepare a staffing plan to help it develop the capacity to implement necessary changes to the Medicare card program while maintaining current operations at an acceptable level.	Not Implemented

Chapter Name	Department/ Agency	Year	Volume	Chapter	Par.	Recommendation	Self Reported Status
Medicare Cards	Health	2019	1	2	99	<ul> <li>We recommend Medicare:</li> <li>develop key performance indicators to allow assessment of Medicare performance;</li> <li>set performance targets and measure actual results against those targets; and</li> <li>publicly report the results on an annual basis.</li> </ul>	Not Implemented
Outsourcing of Highway Maintenance and Construction Work	Transportation and Infrastructure	2019	1	3	34	We recommend the Department of Transportation and Infrastructure develop an evidence based outsourcing policy and a decision-making framework to guide which programs and activities to outsource.	Implemented
Outsourcing of Highway Maintenance and Construction Work	Transportation and Infrastructure	2019	1	3	39	We recommend the Department of Transportation and Infrastructure assess the risk of over dependence on a single supplier when making outsourcing decisions.	Implemented
Outsourcing of Highway Maintenance and Construction Work	Transportation and Infrastructure	2019	1	3	47	We recommend the Department of Transportation and Infrastructure record, track and regularly report on the extent and composition of outsourced maintenance and construction work.	Implemented
Outsourcing of Highway Maintenance and Construction Work	Transportation and Infrastructure	2019	1	3	55	We recommend the Department of Transportation and Infrastructure evaluate how road work such as chip sealing is sourced and delivered in all districts following an objective and evidence-based cost benefit analysis.	Implemented
Outsourcing of Highway Maintenance and Construction Work	Transportation and Infrastructure	2019	1	3	62	We recommend the Department of Transportation and Infrastructure include capital investment in critical equipment when planning the most cost-effective manner to deliver road repairs.	Implemented
Outsourcing of Highway Maintenance and Construction Work	Transportation and Infrastructure	2019	1	3	68	We recommend the Department of Transportation and Infrastructure source capital equipment through the most cost-effective means as demonstrated by a business case analysis.	Implemented

Chapter Name	Department/ Agency	Year	Volume	Chapter	Par.	Recommendation	Self Reported Status
Outsourcing of Highway Maintenance and Construction Work	Transportation and Infrastructure	2019	1	3	78	We recommend the Department of Transportation and Infrastructure source bridge and culvert replacement work in an evidenced-based, cost-effective and timely manner.	Implemented
Overdue Property Tax: Collections and Forgiveness	Finance	2019	1	4	34	We recommend the Department of Finance develop a policy for its use of section 25 of the <i>Real Property Tax Act</i> to improve collections of overdue property tax. This section states that a person in whose name real property is assessed, who fails to pay the taxes on that real property, commits an offence punishable under part II of the <i>Provincial Offences Procedure Act</i> .	Implemented
Overdue Property Tax: Collections and Forgiveness	Finance	2019	1	4	35	We recommend the Department of Finance calculate and track the impact of forgiven municipal property tax on the Province's expenses.	Implemented
Overdue Property Tax: Collections and Forgiveness	Finance	2019	1	4	36	We recommend the Department of Finance:      clarify performance expectations of     Service New Brunswick in collecting     overdue property tax; and     monitor Service New Brunswick's     performance against pre-defined     performance indicators and targets.	Implemented
Overdue Property Tax: Collections and Forgiveness	Finance	2019	1	4	51	We recommend the Department of Finance set detailed eligibility criteria for property tax forgiveness to ensure consistency of forgiveness decisions.	Implemented
Overdue Property Tax: Collections and Forgiveness	Finance	2019	1	4	52	We recommend the Department of Finance request the Office of the Comptroller internal audit group perform periodic reviews of system controls.	Implemented
Overdue Property Tax: Collections and Forgiveness	Finance	2019	1	4	53	We recommend the Department of Finance consult with Treasury Board to determine whether the 2014 directive to review the <i>Real Property Tax Act</i> is still appropriate.	Implemented

Chapter Name	Department/ Agency	Year	Volume	Chapter	Par.	Recommendation	Self Reported Status
City of Saint John Agreement – Special Review	Executive Council Office	2019	1	5	29	We recommend the Executive Council Office ensure funding decisions by Cabinet:  • follow due process with proper approval by all relevant parties  • are justified by a documented business case, detailed financial analysis and clear rationale for critical decisions; and  • are supported by a documented legal review prior to decisions being made	Implemented
City of Saint John Agreement – Special Review	Executive Council Office	2019	1	5	33	We recommend the Executive Council Office develop a records retention policy to ensure key records are maintained in the Premier's Office throughout government transitions.	Implemented
City of Saint	Executive Council Office					We recommend the Executive Council Office/Treasury Board Secretariat ensures:  • funding agreements do not effectively override the spirit and intent of legislation, such as: • subsection 100(8) of the Local Governance Act discouraging ongoing deficits; and • the need for an appropriation in advance of expending provincial funds as per the Financial Administration Act;	Implemented
John Agreement  — Special Review	Finance and Treasury Board	2019	1	5	54	<ul> <li>a detailed risk analysis is completed when developing funding agreements and necessary clauses are included to address identified risks to the Province; including:         <ul> <li>an appropriations clause based on legal advice to ensure proper budget authority is obtained; and</li> <li>a clause requiring financial reports follow Public Sector Accounting Standards;</li> </ul> </li> <li>a sufficient multi-year appropriation is obtained to cover all legally committed funding over the life of the agreement.</li> </ul>	Implemented

Chapter Name	Department/ Agency	Year	Volume	Chapter	Par.	Recommendation	Self Reported Status
City of Saint John Agreement – Special Review	Executive Council Office	2019	1	5	64	We recommend the Executive Council Office involve all relevant provincial entities when planning, developing and reviewing future contracts and agreements for Cabinet approval.	Implemented
City of Saint John Agreement – Special Review	Executive Council Office	2019	1	5	71	We recommend the Executive Council Office ensure agreements approved by Cabinet:  • are complete and authorized prior to making payments under the agreement;  • contain clauses to mitigate risk and protect the taxpayer;  • include clear, measurable deliverables;  • include monitoring mechanisms; and • are monitored to ensure key deliverables, such as committee reports, are completed as required	Implemented
City of Saint John Agreement – Special Review	Finance and Treasury Board	2019	1	5	85	We recommend Treasury Board Secretariat/ provincial Comptroller review and update the Financial Administration Act to:  • modernize the Act with respect to payments, accruals and conformance with Public Sector Accounting Standards;  • increase clarity for key financial officers processing payments throughout government to know if proper budget authority exists; and • provide for budget appropriations for multi-year agreements at the time in which funds are legally committed.	Not Implemented
Provincial Funding to Universities and Maritime College of Forest Technology	Legislative Assembly	2019	2	2	28	We recommend the Legislative Assembly select a standing committee, such as the Public Accounts Committee, to hold funding recipients such as universities accountable for funds received and performance achieved and require annual appearances before the committee, or as the committee determines appropriate.	Implemented

Chapter Name	Department/ Agency	Year	Volume	Chapter	Par.	Recommendation	Self Reported Status
Provincial Funding to Universities and Maritime College of Forest Technology	Post- Secondary Education, Training and Labour	2019	2	2	30	We recommend the Department develop and execute a workplan to fulfill the accountability mechanisms included in the 2017/18 to 2020/21 MOU.	Not Implemented
Provincial Funding to Universities and Maritime College of Forest Technology	Post- Secondary Education, Training and Labour	2019	2	2	32	We recommend the Department, as a minimum, implement the following accountability mechanisms for university funding:  • Establish measurable outcomes;  • For initiatives or areas of interest, establish working committees who report annually to the Minister on progress and achievement of objectives;  • Use key performance indicators;  • Require annual reporting to the Minister using a standard template; and  • Require executive compensation contracts be publicly available.	Not Implemented
Provincial Funding to Universities and Maritime College of Forest Technology	Post- Secondary Education, Training and Labour	2019	2	2	38	We recommend the Department report publicly on the outcomes achieved from the funding provided to universities and MCFT.	Not Implemented
Provincial Funding to Universities and Maritime College of Forest Technology	Post- Secondary Education, Training and Labour	2019	2	2	44	We recommend the Department require MCFT make available online its current and past (five years minimum) audited financial statements, as well as an annual report of its activities, to ensure it is publicly accountable for the funding it receives from the Province.	Implemented
Provincial Funding to Universities and Maritime College of Forest Technology	Post- Secondary Education, Training and Labour	2019	2	2	50	We recommend the Department communicate the restrictions on the use of funding in the annual funding letter to universities.	Implemented

Chapter Name	Department/ Agency	Year	Volume	Chapter	Par.	Recommendation	Self Reported Status
Provincial Funding to Universities and Maritime College of Forest Technology	Post- Secondary Education, Training and Labour	2019	2	2	51	We recommend the Department obtain assurances from the universities that the restrictions or conditions on the use of unrestricted funds have been complied with. For example, this could be achieved by requiring a certification from the head of the institution and a senior financial representative or by requesting a compliance opinion from the universities' auditors.	Implemented
Provincial Funding to Universities and Maritime College of Forest Technology	Post- Secondary Education, Training and Labour	2019	2	2	58	To achieve better performance on desired outcomes, we recommend the Department provide funding for program expansion, or other agreements, only after desired outcomes or targets have been achieved.	Implemented
Provincial Funding to Universities and Maritime College of Forest Technology	Post- Secondary Education, Training and Labour	2019	2	2	65	We recommend the Department take corrective action in a timely manner when expected performance targets have not been achieved.	Implemented
Provincial Funding to Universities and Maritime College of Forest Technology	Post- Secondary Education, Training and Labour	2019	2	2	69	We recommend the policy for restricted operating grants be followed, or the Department reconsider the appropriateness of the 1-year carry forward limit and amend the policy accordingly.	Implemented
Provincial Funding to Universities and Maritime College of Forest Technology	Post- Secondary Education, Training and Labour	2019	2	2	88	We recommend the Department, in consultation with the universities, re-examine the relevance of the current funding formula and its components, such as the weighting of the various programs, to ensure it continues to be the most suitable choice to allocate funding to universities and to motivate the achievement of funding objectives.	Not Implemented

Chapter Name	Department/ Agency	Year	Volume	Chapter	Par.	Recommendation	Self Reported Status
Group Homes and Specialized Placements	Social Development	2019	2	3	53	We recommend the Department of Social Development:  • develop and implement Child in Care practice standards to specifically address children taken into temporary care; and • develop and implement standards for specialized placements.	Not Implemented
Group Homes and Specialized Placements	Social Development	2019	2	3	59	We recommend the Department of Social Development:  • include in their standards, specific key performance indicators for each standard;  • set a minimum level of performance in line with the performance indicator(s) specified; and  • update monitoring procedures to include guidance in measuring the performance indicator(s) for each standard.	Not Implemented
Group Homes and Specialized Placements	Social Development	2019	2	3	66	We recommend the Department of Social Development integrate key procedures, guidelines, policies and standards into their current and future standards.	Implemented
Group Homes and Specialized Placements	Social Development	2019	2	3	67	We recommend the Department of Social Development revise the:  Children's Residential Services Practice Standards for Child in Care Residential Centres; and Children's Residential Centre Service Standards for Operators to increase integration with policies, guidelines, procedures and other mandatory standards.	Not Implemented
Group Homes and Specialized Placements	Social Development	2019	2	3	95	We recommend the Department of Social Development develop and implement standardized service level agreements across all regions for all specialized placement facilities.	Not Implemented

Chapter Name	Department/ Agency	Year	Volume	Chapter	Par.	Recommendation	Self Reported Status
Group Homes and Specialized Placements	Social Development	2019	2	3	101	We recommend the Department of Social Development develop and implement a documented strategy to address group home capacity and service delivery challenges facing the Province. This strategy must align with current Provincial child welfare strategies.	Implemented
Group Homes and Specialized Placements	Social Development	2019	2	3	108	We recommend the Department of Social Development:  • forecast regional and provincial demand for placement services; and • standardize resource planning procedures to be used by regions and implemented provincially.	Not Implemented
Group Homes and Specialized Placements	Social Development	2019	2	3	115	We recommend the Department of Social Development design and implement case planning procedures for regional personnel, including:  • standardized content requirements supporting achievable outcomes for children taken into care; and • regular case plan review and revision requirements to conform with standards.	Not Implemented
Group Homes and Specialized Placements	Social Development	2019	2	3	121	We recommend the Department of Social Development:	Not Implemented

Chapter Name	Department/ Agency	Year	Volume	Chapter	Par.	Recommendation	Self Reported Status
Group Homes and Specialized Placements	Social Development	2019	2	3	131	We recommend the Department of Social Development:      ensure required training is completed in regional offices, group homes and specialized placement facilities before caseloads are assigned to personnel; and     provide cultural awareness training across regional offices, group homes and specialized placement facilities.	Implemented
Group Homes and Specialized Placements	Social Development	2019	2	3	138	We recommend the Department of Social Development:  • establish independent living and transition to adulthood planning requirements and documented procedures to be completed well in advance of the child's anticipated transition date; and  • require regular reviews of the preparation for independent living plan by Department social workers in conjunction with Operators of group homes and specialized placement facilities.	Not Implemented
Group Homes and Specialized Placements	Social Development	2019	2	3	145	We recommend the Department of Social Development evaluate options to improve or replace the NB Families information system with the aim of increasing efficiency and effectiveness in case management practices.	Not Implemented
Group Homes and Specialized Placements	Social Development	2019	2	3	146	We recommend the Department of Social Development collect and maintain high quality residential placement capacity and service capability data from group home and specialized placement Operators for use in Department planning, monitoring and reporting processes.	Not Implemented

Chapter Name	Department/ Agency	Year	Volume	Chapter	Par.	Recommendation	Self Reported Status
Group Homes and Specialized Placements	Social Development	2019	2	3	154	We recommend the Department of Social Development:  • document responses and actions taken to address feedback and concerns raised when reviewing Operator completed evaluation forms; and  • follow-up on Operator feedback and the results of actions taken to address issues identified in the annual review.	Not Implemented
Group Homes and Specialized Placements	Social Development	2019	2	3	160	We recommend the Department of Social Development design and implement documented procedures for monitoring and evaluating the performance of specialized placement facilities.	Not Implemented
Group Homes and Specialized Placements	Social Development	2019	2	3	164	We recommend the Department of Social Development publicly provide current statistical information on child welfare programs and publicly report on program performance.	Not Implemented
School Infrastructure Planning	Education and Early Childhood Development	2020	1	2	29	We recommend the Department, in collaboration with school districts, develop a standardized major capital project submission form for school districts to collect and present major capital project information.	**
School Infrastructure Planning	Education and Early Childhood Development	2020	1	2	31	We recommend the Department create a centralized repository for all historical and current QBL assessments and their supporting documents.	**
School Infrastructure Planning	Education and Early Childhood Development	2020	1	2	49	We recommend the Department implement a formal change management process for the Quadruple Bottom Line Multi-Criteria Analysis. The process should include but not be limited to:  • Clear approval path depending on the significance of the change;  • Consultation with all key stakeholders such as school districts changes; and  • Formal approval and documentation of changes before they are applied.	**

<sup>\*\*</sup>Our practice is to track the status of our performance audit recommendations starting in the second year after the original Report is released. Follow-up work on this chapter will be conducted as part of our 2022 work plan.

Chapter Name	Department/ Agency	Year	Volume	Chapter	Par.	Recommendation	Self Reported Status
School Infrastructure Planning	Education and Early Childhood Development	2020	1	2	50	We recommend the Department implement a data validation and quality review process for Quadruple Bottom Line Multi-Criteria Analysis.	**
School Infrastructure Planning	Education and Early Childhood Development	2020	1	2	54	We recommend the Department use a rolling average method to predict the student enrolment trends.	**
School Infrastructure Planning	Education and Early Childhood Development	2020	1	2	55	We recommend the Department improve the Quadruple Bottom Line Multi-Criteria Analysis tool to:  • Address the weaknesses in the indicators listed in Appendix IV of the report and increase its overall objectivity; and  • Incorporate a scoring mechanism to capture space deficiencies, instead of the tiering approach.	**
School Infrastructure Planning	Education and Early Childhood Development	2020	1	2	56	We recommend the Department publicly report the annual major capital project rankings and scores based on the Quadruple Bottom Line Multi-Criteria Analysis.	**
School Infrastructure Planning	Education and Early Childhood Development	2020	1	2	58	We recommend the Department re- evaluate the document submission requirements for school districts in Policy 409 "Multi-year School Infrastructure Planning" and enforce the policy.	**
School Infrastructure Planning	Education and Early Childhood Development	2020	1	2	71	We recommend the Department establish a clear definition of "special project" and apply it consistently to minimize potential for subjective interference in capital improvement funding allocation.	**
School Infrastructure Planning	Education and Early Childhood Development	2020	1	2	72	We recommend the Department, in consultation with school districts, develop consistent criteria for the provincial prioritization of capital improvement projects. In developing the criteria, building conditions, life cycle costs, and industry standards should be used.	**

<sup>\*\*</sup>Our practice is to track the status of our performance audit recommendations starting in the second year after the original Report is released. Follow-up work on this chapter will be conducted as part of our 2022 work plan.

Chapter Name	Department/ Agency	Year	Volume	Chapter	Par.	Recommendation	Self Reported Status
School Infrastructure Planning	Education and Early Childhood Development	2020	1	2	103	We recommend the Department, in consultation with school districts, reevaluate the student enrolment projection method and implement a province-wide student population forecasting approach.	**
School Infrastructure Planning	Education and Early Childhood Development	2020	1	2	104	We recommend the Department develop a long-term province-wide capital plan for school infrastructure. The plan should include items such as:  Projects that are fully scoped, estimated and ready to be delivered in the short to medium term (3 to 5 years);  A broad long-term funding allocation based on an analysis of school facility data and projected budget plan; and  All key elements of the long-term infrastructure sustainability recommendation AGNB made in 2012:  the rationalization of assets (i.e. if not considered essential, remove from service);  a long-term approach to budgeting which includes life cycle maintenance;  a protected stream of a base level of funding determined necessary to adequately maintain schools in service;  a 20-year planning horizon;  a process whereby new schools are constructed only when there is a business case to support the need. This should include redirecting savings from rationalized assets (school closures) to the new school's life cycle maintenance costs; and	**

<sup>\*\*</sup>Our practice is to track the status of our performance audit recommendations starting in the second year after the original Report is released. Follow-up work on this chapter will be conducted as part of our 2022 work plan.

Chapter Name	Department/ Agency	Year	Volume	Chapter	Par.	Recommendation	Self Reported Status
School Infrastructure Planning	Education and Early Childhood Development	2020	1	2	104	(continued)  o provide annual public performance reporting, which includes the 5-year project delivery plan, the actual facility condition of schools versus pre- established targets, explaining the reason for any significant variances.	**
School Infrastructure Planning	Education and Early Childhood Development	2020	1	2	116	We recommend the Department, in consultation with school districts, develop and maintain a centralized asset inventory that contains details of all major facility components to support the Department's capital planning.	**
School Infrastructure Planning	Education and Early Childhood Development	2020	1	2	117	We recommend the Department develop and enforce data collection standards and requirements for the uniform collection and aggregation of facility data across all school districts.	**
Ambulance Services	Health	2020	1	3	51	The Department formalize the mandate and governance for EM/ANB in legislation and provide mandate letters to EM/ANB with the annual budget approval.	**
Ambulance Services	EM/ANB Board of Directors	2020	1	3	56	The board by-laws be amended to change the composition of the board to include members independent of the Department.	**
Ambulance Services	EM/ANB Board of Directors	2020	1	3	61	The board enforce its conflict of interest policy and periodically review the effectiveness of the policy in mitigating conflict of interest risk.	**
Ambulance Services	Health	2020	1	3	70	EM/ANB enabling legislation strengthen and clarify board authority with respect to hiring, compensation, performance and termination of the CEO.	**
Ambulance Services	EM/ANB Board of Directors	2020	1	3	71	The board hire an independent CEO upon future contractual amendment or renegotiation.	**
Ambulance Services	EM/ANB Board of Directors	2020	1	3	77	The board evaluate EM/ANB's annual corporate plans as part of its review of the CEO and MHSNB's performance and compare them to EM/ANB's annual report and obligations to the Department.	**

<sup>\*\*</sup>Our practice is to track the status of our performance audit recommendations starting in the second year after the original Report is released. Follow-up work on this chapter will be conducted as part of our 2022 work plan.

Chapter Name	Department/ Agency	Year	Volume	Chapter	Par.	Recommendation	Self Reported Status
Ambulance Services	EM/ANB Board of Directors	2020	1	3	78	The board establish a performance management framework for EM/ANB and evaluate its performance annually.	**
Ambulance Services	EM/ANB Board of Directors	2020	1	3	94	The terms of reference of each standing committee require an annual written report to the Board of Directors to demonstrate the sub-committees are operating as intended.	**
Ambulance Services	EM/ANB Board of Directors	2020	1	3	95	The board improve its recording of minutes to increase transparency.	**
Ambulance Services	EM/ANB Inc.	2020	1	3	103	EM/ANB calculate budget surplus payments based on flexible budget amounts which reflect the anticipated spending for the fiscal year.	**
Ambulance Services	EM/ANB Board of Directors	2020	1	3	108	The board define restrictions around budget surplus payments to exclude circumstances which may decrease the quality of the delivery of ambulance services.	**
Ambulance Services	EM/ANB Board of Directors	2020	1	3	113	The board ensure EM/ANB or MHSNB substantiate how savings are achieved to demonstrate the value provided through cost savings claimed under the contract for ambulance services.	**
Ambulance Services	EM/ANB Inc.	2020	1	3	135	EM/ANB introduce a more balanced suite of key performance indicators as the basis for performance-based payments to incentivize MHSNB toward high performance in all New Brunswick communities.	**
Ambulance	Health					The Department and EM/ANB introduce controls to minimize the frequency of use	**
Services	EM/ANB Inc.	2020	1	3	152	of full deployment exemptions or discontinue the use of exemptions.	**
Ambulance Services	EM/ANB Board of Directors	2020	1	3	153	The EM/ANB board require MHSNB revise the System Status Plan to update the detailed specifications as to the ambulances, facilities and human resources required to be deployed to achieve performance standards.	**
Ambulance	Health					The Department and EM/ANB revise the exemption approval guide to prevent the	**
Services	EM/ANB Inc.	2020	1	3	163	invalid use of full deployment exemptions or discontinue the use of exemptions	**

<sup>\*\*</sup>Our practice is to track the status of our performance audit recommendations starting in the second year after the original Report is released. Follow-up work on this chapter will be conducted as part of our 2022 work plan.

Chapter Name	Department/ Agency	Year	Volume	Chapter	Par.	Recommendation	Self Reported Status
Ambulance Services	EM/ANB Board of Directors	2020	1	3	191	The board implement progressive performance targets to incentivize MHSNB to achieve continuous improvement for the duration of the contract.	**
Ambulance Services	EM/ANB Inc.	2020	1	3	192	EM/ANB improve tracking, and follow- up of strategic and corporate initiatives and include measurable outcomes in its plans.	**
Ambulance Services	EM/ANB Board of Directors	2020	1	3	193	The board expand key performance indicators for performance-based payments to include all areas of operations, such as human resources, fleet and official languages.	**
Ambulance Services	Health	2020	1	3	194	The Department coordinate with the Regional Health Authorities and EM/ANB to implement solutions to reduce the impact of off-load delays.	**
Ambulance Services	Executive Council	2020	1	3	206	The Executive Council Office review the Conflict of Interest Regulation under the <i>Conflict of Interest Act</i> and amend the regulation to include all relevant Crown corporations in Schedule A, including EM/ANB Inc.	**
Follow-Up:2008 Timber Royalties	Natural Resources and Energy Development	2020	1	4	51	We recommend the Department of Natural Resources and Energy Development develop a comprehensive Crown timber royalty rate-setting manual that includes, at a minimum:  • a detailed description of the stumpage appraisal methodology and associated processes in place to arrive at fair market values; and • examples of all calculations required to update Crown timber royalty rates.	**
Follow-Up:2008 Timber Royalties	New Brunswick Forest Products Commission	2020	1	4	64	We recommend the New Brunswick Forest Products Commission develop and implement a methodology to better capture stumpage transaction data from independent contractors and/or landowners.	**

<sup>\*\*</sup>Our practice is to track the status of our performance audit recommendations starting in the second year after the original Report is released. Follow-up work on this chapter will be conducted as part of our 2022 work plan.

Chapter Name	Department/ Agency	Year	Volume	Chapter	Par.	Recommendation	Self Reported Status
Follow-Up:2008 Timber Royalties	New Brunswick Forest Products Commission	2020	1	4	68	We recommend the New Brunswick Forest Products Commission complete the implementation of accounting and wood tracking software across all marketing boards.	**
Follow-Up:2008 Timber Royalties	New Brunswick Forest Products Commission	2020	1	4	71	We recommend the New Brunswick Forest Products Commission enhance the Stumpage Study Methodology and annual Stumpage Study Results reports to:  • articulate clear objectives;  • provide detailed methodology information with any year over year changes; and  • present the annual stumpage study results in a complete, consistent, comparable manner.	**
Follow-Up:2008 Timber Royalties	Natural Resources and Energy Development	2020	1	4	79	We recommend the Department of Natural Resources and Energy Development clearly define what "fair market value" means in the context of the Crown Lands and Forests Act, either through regulatory changes or Department policy.	**
Follow-Up:2008 Timber Royalties	Natural Resources and Energy Development	2020	1	4	85	We recommend the Department of Natural Resources and Energy Development ensure Crown timber royalty rates are reviewed annually and updated as required by the <i>Crown Lands and Forests Act</i> .	**
Follow-Up:2008 Timber Royalties	Natural Resources and Energy Development	2020	1	4	102	We recommend the Department of Natural Resources and Energy Development:  • undertake changes to the <i>Crown</i> Lands and Forests Act to give the Minister of Natural Resources and Energy Development authority to make more timely updates to Crown timber royalty rates to be more responsive to changes in the private wood stumpage market; and • work toward getting adequate real- time data and information from all sources to better facilitate accurate and timely changes to Crown timber royalty rates, if required.	**

<sup>\*\*</sup>Our practice is to track the status of our performance audit recommendations starting in the second year after the original Report is released. Follow-up work on this chapter will be conducted as part of our 2022 work plan.

Chapter Name	Department/ Agency	Year	Volume	Chapter	Par.	Recommendation	Self Reported Status
Follow-Up:2008 Timber Royalties	Natural Resources and Energy Development	2020	1	4	107	We recommend the Department comply with the <i>Crown Lands and Forests Act</i> and re-establish an advisory board or, alternatively, undertake revisions to the Act and/or regulation to accurately address the ongoing status of the advisory board.	**
Electronic Medical Record Program	Health	2020	2	2	41	We recommend that the Department of Health:  • structure contracts to maintain oversight and hold parties receiving public funds accountable; and  • if complex structures can not be avoided, the Department needs to build in adequate controls to manage the risks and protect public funds.	**
Electronic Medical Record Program	Health	2020	2	2	44	We recommend the Department of Health, as part of granting program funding:  • assess the financial health of third-party funding recipients and their ability to achieve the desired results within agreed funding levels; and  • exercise periodic reviews of records as per the terms of funding agreements.	**
Electronic Medical Record Program	Health	2020	2	2	46	We recommend the Department of Health intervene and take timely corrective action when there are indicators of program failure such as:  • not achieving project deliverables;  • missing key deadlines; and  • incurring funding shortfalls.	**
Electronic Medical Record Program	Health	2020	2	2	51	We recommend the Department of Health, for future programs:  • develop measurable performance criteria to monitor program outcomes; and  • use regular progress reports to monitor program implementations.	**

<sup>\*\*</sup>Our practice is to track the status of our performance audit recommendations starting in the second year after the original Report is released. Follow-up work on this chapter will be conducted as part of our 2022 work plan.

Chapter Name	Department/ Agency	Year	Volume	Chapter	Par.	Recommendation	Self Reported Status
Electronic Medical Record Program	Health	2020	2	2	61	We recommend the Department of Health ensure regular audits are carried out on future programs to evaluate achievement of program outcomes and funding recipients' compliance with funding terms.	**
Electronic Medical Record Program	Health	2020	2	2	77	We recommend the Department of Health stipulate, in future funding agreements, withholding of final payment until all agreement terms are satisfied.	**
Electronic Medical Record Program	Health	2020	2	2	109	For all future EMR solutions, we recommend the Department of Health:  • identify and prioritize all data integration requirements;  • clearly define responsibilities of all parties involved in integration; and  • ensure implementation timelines are met.	**
Debt Challenges	NB Power	2020	2	3	59	We recommend NB Power prioritize debt reduction by developing a firm and well-defined debt management plan to achieve the mandated debt to equity target by 2027. The plan should comprise:  • achievable annual key performance indicators (KPI) including a debt reduction amount and debt to equity ratio; and  • a requirement to report annually within NB Power's annual report:  i. any deviation from the annual KPIs;  ii. reasons if KPIs are not met; and iii. an adjusted action plan to reach 2027 target date.	**
Debt Challenges	NB Power	2020	2	3	84	We recommend NB Power, to improve its forecasting process, quantify the impact of likely uncertainties in the 10 Year Plan, such as fuel prices, hydro flow, Point Lepreau capacity factor, weather events, etc.	**

<sup>\*\*</sup>Our practice is to track the status of our performance audit recommendations starting in the second year after the original Report is released. Follow-up work on this chapter will be conducted as part of our 2022 work plan.

Chapter Name	Department/ Agency	Year	Volume	Chapter	Par.	Recommendation	Self Reported Status
Update on Nursing Home Planning and Aging Strategy	Social Development	2020	2	4	35	We recommend the Department of Social Development review the 2018-2023 Nursing Home Plan to ensure targets are clear, realistic, achievable and properly resourced to meet the planned outcomes in a timely manner.	**
Update on Nursing Home Planning and Aging Strategy	Finance and Treasury Board	2020	2	4	45	We recommend the Department of Finance and Treasury Board revise the ASD Advisory Services unit's Standard Operating Procedures to include formal documentation standards for financial models and other analyses completed by the unit. The standards should, at a minimum, require retaining documentation of:  • roles and responsibilities of individuals involved;  • all sources of inputs and assumptions used;  • the review of financial models; and • adherence to the Standard Operating Procedures.	**
Update on Nursing Home Planning and Aging Strategy	Social Development	2020	2	4	46	We continue to recommend the Department of Social Development evaluate whether there is an economic benefit to providing nursing home beds under the for-profit operated model versus the traditional model. This should include a comparison of actual costs and quality of service.	**
Update on Nursing Home Planning and Aging Strategy	Social Development	2020	2	4	73	We recommend the Department of Social Development develop performance indicators with specific targets for each action item under the Aging Strategy, in collaboration with relevant stakeholders.	**
Update on Nursing Home Planning and Aging Strategy	Social Development	2020	2	4	74	We recommend the Department of Social Development develop a formal process for monitoring action items under the Aging Strategy and verifying implementation.	**

<sup>\*\*</sup>Our practice is to track the status of our performance audit recommendations starting in the second year after the original Report is released. Follow-up work on this chapter will be conducted as part of our 2022 work plan.

Chapter Name	Department/ Agency	Year	Volume	Chapter	Par.	Recommendation	Self Reported Status
Update on Nursing Home Planning and Aging Strategy	Social Development	2020	2	4	88	We recommend the Department of Social Development publicly report actual outcomes compared to planned or expected outcomes under the Aging Strategy and the Nursing Home Plan. Reporting should provide explanations for gaps between plans and results.	**
Auditor General's Access to Vestcor Significantly Limited	Finance and Treasury Board	2020	2	5	9	We recommend the Minister of Finance and Treasury Board propose the <i>Auditor General Act</i> be amended to list Vestcor (and all related entities) as auditable entities to ensure the Auditor General has unrestricted access to conduct both performance and financial audits as the Auditor General deems necessary.	**
Auditor General's Access to Vestcor Significantly Limited	Finance and Treasury Board	2020	2	5	10	We recommend the Minister of Finance and Treasury Board under section 12 of the <i>Auditor General Act</i> , request the Auditor General conduct a performance audit of Vestcor (and all related entities) that includes unrestricted access to Vestcor by the Auditor General.	**
Auditor General's Access to Vestcor Significantly Limited	Public Accounts Committee	2020	2	5	11	We recommend the Public Accounts Committee revisit what the New Brunswick Investment Management Corporation, the Department of Human Resources and their representatives told Legislators regarding:  • the Auditor General's future access to Vestcor;  • how Vestcor would grow to include public sector clients outside of New Brunswick; and  • how the Province would have indirect oversight through the members it appoints to the Boards of Trustees of the Public Service and Teachers' pension plans.	**

<sup>\*\*</sup>Our practice is to track the status of our performance audit recommendations starting in the second year after the original Report is released. Follow-up work on this chapter will be conducted as part of our 2022 work plan.

Chapter Name	Department/ Agency	Year	Volume	Chapter	Par.	Recommendation	Self Reported Status
Auditor General's Access to Vestcor Significantly Limited	Finance and Treasury Board	2020	2	5	12	We recommend the Minister of Finance and Treasury Board propose the <i>Vestcor Act</i> be amended to require Vestcor (and all related entities) to:  • file an annual report with the Clerk of the Legislative Assembly; and  • appear before the Public Accounts Committee.	**
Auditor General's Access to Vestcor Significantly Limited	Public Accounts Committee	2020	2	5	13	We recommend the Public Accounts Committee include Vestcor (and all related entities) as one of the entities who are regularly called to appear before the committee	**
Funding for Rural Internet	Executive Council Office	2021	1	2	52	We recommend Executive Council Office ensure responsibility for government policy commitments, including funding for rural internet, be clearly assigned to specific government entities to ensure accountability and transparency for government programs and services	***
Funding for Rural Internet	Executive Council Office	2021	1	2	53	We recommend Executive Council Office direct the responsible department or agency to ensure:  • any future funding for rural internet is delivered via a program which identifies appropriate outcomes and performance metrics;  • a needs assessment is conducted to determine the service gap before providing any future funding; and  • future applications for rural internet funding be validated to ensure they address service gaps identified through a needs assessment.	***
Funding for Rural Internet	Executive Council Office	2021	1	2	63	We recommend Executive Council Office direct the responsible department or agency to ensure any future funding for rural internet is delivered through a competitive and transparent process by:  • issuing public tender; or  • adhering to the terms and conditions of funding guidelines.	***

<sup>\*\*</sup>Our practice is to track the status of our performance audit recommendations starting in the second year after the original Report is released. Follow-up work on this chapter will be conducted as part of our 2022 work plan.

<sup>\*\*\*</sup>Our practice is to track the status of our performance audit recommendations starting in the second year after the original Report is released. Follow-up work on this chapter will be conducted as part of our 2023 work plan.

Chapter Name	Department/ Agency	Year	Volume	Chapter	Par.	Recommendation	Self Reported Status
Funding for	Regional Development Corporation	2021	1	2	75	We recommend Regional Development Corporation and Opportunities New Brunswick ensure future contracts for funding of rural internet include details to enable proper evaluation of claims made by	***
Rural Internet	Opportunities New Brunswick	2021	1	V	73	contractors. These should include but are not limited to:     detailed statement of work;     project budget; and     specific and measurable outcomes.	***
Funding for Rural Internet	Opportunities New Brunswick	2021	1	2	84	We recommend Opportunities New Brunswick clearly identify approved eligible costs in future contracts of this nature, with a maximum amount payable to avoid paying for ineligible costs.	***
Funding for Rural Internet	Opportunities New Brunswick	2021	1	2	90	We recommend Opportunities New Brunswick ensure any amendments to contract terms are authorized and documented in writing.	***
Funding for Rural Internet	Opportunities New Brunswick	2021	1	2	93	We recommend Opportunities New Brunswick acquire the necessary expertise to review technical aspects of future claims before releasing payments to funding recipients.	***
Funding for	Regional Development Corporation	2021	1	2	104	We recommend Regional Development Corporation and Opportunities New Brunswick set and enforce expectations	***
Rural Internet	Opportunities New Brunswick	2021	1	2	104	regarding the performance and reliability of the technical solution to handle the required number of subscribers before providing additional project funding.	***
Funding for Rural Internet	Regional Development Corporation	2021	1	2	107	We recommend Regional Development Corporation have a formal project completion and close out process whereby all outcomes are assessed and accounts reconciled before project completion is announced.	***
Funding for Rural Internet	Regional Development Corporation	2021	1	2	112	We recommend Opportunities New Brunswick and Regional Development Corporation implement procedures to:  • evaluate contract performance on a timely basis; and	***
Kurai Inteffict	Opportunities New Brunswick					<ul> <li>monitor and enforce the terms and conditions of their funding agreements.</li> </ul>	***

<sup>\*\*\*</sup>Our practice is to track the status of our performance audit recommendations starting in the second year after the original Report is released. Follow-up work on this chapter will be conducted as part of our 2023 work plan.

Chapter Name	Department/ Agency	Year	Volume	Chapter	Par.	Recommendation	Self Reported Status
Funding for	Regional Development Corporation	2021	1	2	116	We recommend Opportunities New Brunswick and Regional Development Corporation define specific metrics for	***
Rural Internet	Opportunities New Brunswick	2021	1	2	110	rural internet service and publicly report on progress to ensure accountability.	***
Funding for Rural Internet	Regional Development Corporation	2021	1	2	127	We recommend Regional Development Corporation implement a review process for rural internet upgrade phase two funding to ensure claims submitted to the Federal government are accurate and compliant with the Integrated Bilateral Agreement and no costs are claimed related to phase one work.	***
Funding for Rural Internet	Regional Development Corporation	2021	1	2	131	We recommend Regional Development Corporation explore options to report publicly on the progress of the internet upgrade in a more timely manner and at least annually.	***
Covid-19 Funding – New Brunswick Workers' Emergency Income Benefit	Post- Secondary Education, Training and Labour	2021	1	3	36	We recommend the Department of Post-Secondary Education, Training and Labour request supporting details or documentation from third-party service providers for inclusion in schedules attached to third-party contracts.	***
Covid-19 Funding – New Brunswick Workers' Emergency Income Benefit	Post- Secondary Education, Training and Labour	2021	1	3	43	We recommend the Department of Post-Secondary Education, Training and Labour plan for the collection of all necessary information to satisfy tax requirements when developing programs such as the New Brunswick Workers Employment Income Benefit.	***
Covid-19 Funding – New Brunswick Workers' Emergency Income Benefit	Post- Secondary Education, Training and Labour	2021	1	3	48	We recommend the Department of Post-Secondary Education, Training and Labour when developing new programs, design key controls to mitigate fraud risk and maintain the control structure throughout a program implementation.	***
Covid-19 Funding – New Brunswick Workers' Emergency Income Benefit	Post- Secondary Education, Training and Labour	2021	1	3	52	We recommend the Department of Post-Secondary Education, Training and Labour ensure an appeals process is present in programs that provide financial benefits to applicants to ensure fairness in program implementation.	***

<sup>\*\*\*</sup>Our practice is to track the status of our performance audit recommendations starting in the second year after the original Report is released. Follow-up work on this chapter will be conducted as part of our 2023 work plan.

Chapter Name	Department/ Agency	Year	Volume	Chapter	Par.	Recommendation	Self Reported Status
Covid-19 Funding – New Brunswick Workers' Emergency Income Benefit	Post- Secondary Education, Training and Labour	2021	1	3	59	We recommend the Department of Post-Secondary Education, Training and Labour clearly document program roles and responsibilities during program and contract development when using a third-party service provider.	***
Covid-19 Funding – New Brunswick Workers' Emergency Income Benefit	Post- Secondary Education, Training and Labour	2021	1	3	68	We recommend the Department of Post-Secondary Education, Training and Labour provide feedback to Service New Brunswick on challenges faced when working with third-party service providers to promote continuous improvement in contracting services.	***
Covid-19 Funding – New Brunswick Workers' Emergency Income Benefit	Post- Secondary Education, Training and Labour	2021	1	3	76	We recommend the Department of Post-Secondary Education, Training and Labour perform and record risk analysis including appropriate mitigation strategies during the development of new programs.	***
Covid-19 Funding – New Brunswick Workers' Emergency Income Benefit	Post- Secondary Education, Training and Labour	2021	1	3	77	We recommend the Department of Post-Secondary Education, Training and Labour periodically perform a formal fraud risk assessment of its organization, then design and implement adequate controls over programs to address identified risks.	***
Covid-19 Funding – New Brunswick Workers' Emergency Income Benefit	Executive Council Office	2021	1	3	82	We recommend the Executive Council Office create a formalized process to provide direction, guidance, and resources to departments that are tasked with new activities during an emergency not covered under defined Mission Critical Business Functions within their respective Emergency Preparedness Plans.	***
Covid-19 Funding – New Brunswick Workers' Emergency Income Benefit	Post- Secondary Education, Training and Labour	2021	1	3	88	We recommend the Department of Post-Secondary Education, Training and Labour develop objectives using SMART or another system to ensure program objectives clearly state what will be accomplished, and to further enhance the Department's ability to report and use performance metrics to improve services.	***

<sup>\*\*\*</sup>Our practice is to track the status of our performance audit recommendations starting in the second year after the original Report is released. Follow-up work on this chapter will be conducted as part of our 2023 work plan.

Chapter Name	Department/ Agency	Year	Volume	Chapter	Par.	Recommendation	Self Reported Status
Covid-19 Funding – New Brunswick Workers' Emergency Income Benefit	Post- Secondary Education, Training and Labour	2021	1	3	95	We recommend the Department of Post-Secondary Education, Training and Labour actively monitor contract performance and ongoing results when contracting with third-party entities to deliver provincial programs and take corrective actions to address performance deficiencies when necessary.	***
Covid-19 Funding – New Brunswick Workers' Emergency Income Benefit	Post- Secondary Education, Training and Labour	2021	1	3	99	We recommend the Department of Post-Secondary Education, Training and Labour validate the payments made to Red Cross were used solely for NBWEIB program purposes.	***
Covid-19 Funding – New Brunswick Workers' Emergency Income Benefit	Post- Secondary Education, Training and Labour	2021	1	3	103	We recommend the Department of Post-Secondary Education, Training and Labour follow best practices to address the need for changes and unforeseen circumstances in future contracts.	***
Covid-19 Funding – New Brunswick Workers' Emergency Income Benefit	Post- Secondary Education, Training and Labour	2021	1	3	107	We recommend the Department of Post-Secondary Education, Training and Labour create a policy to support and reinforce record keeping for meetings and decisions made when developing programs to ensure accountability and transparency.	***
Covid-19 Funding – New Brunswick Workers' Emergency Income Benefit	Post- Secondary Education, Training and Labour	2021	1	3	111	We recommend the Department of Post-Secondary Education, Training and Labour publicly report on the performance of significant programs.	***
Risks Exist in Government's Oversight of Crown Agencies	Executive Council Office	2021	1	4	36	We recommend the Executive Council Office prepare, recommend for Ministerial approval, and issue mandate letters to Crown agencies with sufficient time (such as six months in advance) to enable Crown agencies to plan their upcoming fiscal year and address government priorities and objectives.	***

<sup>\*\*\*</sup>Our practice is to track the status of our performance audit recommendations starting in the second year after the original Report is released. Follow-up work on this chapter will be conducted as part of our 2023 work plan.

Chapter Name	Department/ Agency	Year	Volume	Chapter	Par.	Recommendation	Self Reported Status
Risks Exist in Government's Oversight of Crown Agencies	Executive Council Office	2021	1	4	37	We recommend the Executive Council Office ensure mandate letters contain all information required by the Accountability and Continuous Improvement Act, such as including performance expectations, prior to Ministerial approval.	***
Risks Exist in Government's Oversight of Crown Agencies	Executive Council Office	2021	1	4	45	We recommend the Executive Council Office collaborate with the responsible Minister, department and Crown agency to review Crown agency annual plans/business plans to ensure they comply with the <i>Accountability and Continuous Improvement Act</i> (or other relevant legislation such as the <i>Regional Health Authorities Act</i> ) before the documents are approved by the Minister responsible.	***
Risks Exist in Government's Oversight of Crown Agencies	Executive Council Office	2021	1	4	46	We recommend the Executive Council Office collaborate with the responsible Minister, department and Crown agency to review Crown agency annual reports to ensure they comply with the Accountability and Continuous Improvement Act (or other relevant legislation such as the Regional Health Authorities Act) before the documents are approved by the Minister responsible.	***
Risks Exist in Government's Oversight of Crown Agencies	Executive Council Office	2021	1	4	47	We recommend the Executive Council Office develop and implement a formal process to monitor if Crown agencies file annual reports with the Clerk of the Legislative Assembly in the time frame specified by the <i>Accountability and Continuous Improvement Act</i> .	***

<sup>\*\*\*</sup>Our practice is to track the status of our performance audit recommendations starting in the second year after the original Report is released. Follow-up work on this chapter will be conducted as part of our 2023 work plan.